# 1 Introduction

We wish firstly to thank the anonymous reviewer and the named reviewer, Pavel Sakov, for their helpful comments and critique. We acknowledge that this is an unusually long work and a difficult manuscript to review for this reason. Also, we wish to thank the handling editor Adrian Sandu for his patience and for granting an extension to our response, as the lead author recently changed institutions. The extra time gave us the opportunity to carefully review the comments from the reviewers and revise our manuscript accordingly. We hope that our responses in the below are satisfactory. Changes to the manuscript are highlighted in a LaTeX diff attached at the end of this document, but specific items are discussed point-wise in the below.

# 2 Responses to Referee 1: Anonymous

#### Point 1

#### Referee:

"It is easy to feel lost in the jargons. It would be helpful to the reader if the authors were to explain certain words more explicitly, which I have outlined in the specific comments section."

#### Response:

This is noted and we replaced jargon with plain English wherever it was simple to do so. Particularly, the "outer-loop" terminology was removed and replaced with descriptive English and the "inner-loop" terminology was replaced with "smoother loop" in the limited context of the EnKS. The "online" terminology was replaced with "real-time" as mentioned in the comments below. The data assimilation window (DAW) terminology is unfortunately key to most of our arguments, but we hope that the explicit definition and explanatory figure in our notations Section 2 is satisfactory.

# Point 2

#### Referee:

"The experiments were done on Lorenz-96 with the 40-variable setting while observing all states. The experiments would be more compelling in an operational sense with a larger test problem and sparse observations. Are you not running these experiments purely because of the difficulty in formulating localization?"

#### Response:

This is correct. Testing the SIEnKS in a realistic geophysical model would require the use of localization or hybridization to regularize the estimator, and we feel that studying localization / hybridization in the SIEnKS framework deserves a devoted and systematic investigation. We now clarify in our conclusion that domain localization, as in the LETKF, is likely to have an extension to the SIEnKS. However, there are also rich opportunities to iteratively optimize a localization hyper-parameter within this framework, and a mathematical / computational treatment of possible implementations to overcome the curse of dimensionality in this framework goes beyond the current scope.

#### Point 3.

#### Referee:

"Could you specify what is meant by outer-loop? Does this refer to the filtering step which is done first and then the inner loop of smoothing the lagged states?"

# Response:

The "outer-loop" terminology was used as a reference to the cycle loop that shifts the algorithm between distinct data assimilation windows, and that contains the subroutines like the transform step and the ensemble update step. However, to clarify our work, we replaced this terminology with more plain English.

#### Point 4

#### Referee:

"What is meant by 'online' forecast systems? Does this mean real-time?"

# Response:

This is correct. We wish to distinguish between DA problems that can be run over a static data assimilation window (with a fixed set of observations) versus a shifting data assimilation window where new observations are added in real-time. We replaced "online" with "real-time" in all instances.

#### Point 5

#### Referee:

"In line 10 of the abstract you write '...prediction/posterior accuracy...'. I feel that the word 'posterior' must be replaced by 'analysis', since prior/posterior is used with respect to the distributions while forecast/analysis is used with respect to the sample/realization."

# Response:

We accept this suggestion and we adopted "analysis" or "posterior estimate" as terminology where applicable throughout the work to clarify the text.

# Point 6

#### Referee:

"In line 18, you write 'four-dimensional ensemble var'. If you just mean 4D-EnVar, you should go with writing 4D-EnVar."

#### Response:

This is correct and we accept this suggestion.

# Point 7

#### Referee:

"In line 40, the last word 'by' should be replaced by 'be' to read '... may instead BE dominated by...' "

#### Response:

Thank you for your careful reading, this was a mistake and we accept this suggestion.

#### Point 8

#### Referee:

"In equations 28b) and 28c), you should be having  $(\mathbf{I}_{N_x} + \mathbf{\Gamma}_1^{\mathsf{T}} \mathbf{\Gamma}_1)$  instead of the incorrect  $(\mathbf{I}_{N_x} + \mathbf{\Gamma}_1 \mathbf{\Gamma}_1^{\mathsf{T}})$  which you have. It should also be replaced in equation 36c."

#### Response:

Again, thank you for your careful reading, this was a mistake and we accept this suggestion.

# 3 Responses to Referee 2: Pavel Sakov

#### Point 1

#### Referee:

"It is not an easy paper to review, mainly due to its sheer length, but also because of some vagueness in formulating the purpose and results, and some language used. Just to be more specific – it is impossible to get an idea about the new method from a rather lengthy abstract apart from that it is new."

#### Response:

Thank you for the critique; the abstract and introduction are revised to make the implementation of the estimator clear early on. We trimmed some of the flourish in the language to make this more concise. We made a finer point of the objectives and results in the introduction. We hope that these changes make our work more clear.

# Point 2

# Referee:

"My preference (perhaps contrary to the established practice) is to avoid characterising EnKF methods as 'ensemble variational'. The Kalman filter is a variational method, even if formulated in a sequential way. To me, it can make sense to talk about 'ensemble variational' if the method explicitly uses the model adjoint."

# Response:

We appreciate the characterization of the Kalman filter as a variational method, though, in our view, this is one of the many possible formulations of Kalman filtering methods. In order to emphasize the variational development of the ensemble Kalman filter and smoother in this work, we have adopted the ensemble-variational terminology, though we have not called this an "EnVAR" method which we agree refers to methods using explicit adjoints as you describe.

#### Point 3

#### Referee:

"Further, unlike to 3/4D-Var, I can not get any sense of the 'outer loop' terminology in the paper. How is it different to the iterative minimisation? (Also, I am not a big fan of the '4D-MAP' abbreviation.)"

#### Response:

Thank you for the suggestions, the 4D-MAP terminology has been removed for greater clarity. The "outer-loop" terminology was used as a reference to the cycle loop that shifts the algorithm between distinct data assimilation windows, and that contains the sub-routines like the transform step and the ensemble update step. However, to clarify our work, we have replaced this terminology with more plain English.

#### Point 4

#### Referee:

"L. 158-159: 'ensemble is drawn', 'columns sampled'.

In deterministic EnKF methods the ensemble is not a stochastic ensemble, but rather a (possibly, lossly compressed) factorisation of the state error covariance. Indeed, there can be some stochastic elements even in mainly deterministic systems, e.g. due to random perturbations of forcing etc., but using that statistical terminology is largely misleading, I belive."

# Response:

We believe that the uncertainty in the choice of optimal data to initialize a forecast simulation is reasonably represented with a probability distribution. The first prior in our work is thus meant to represent the uncertainty in the ensemble initialization. While the independent and identically distributed assumption is overly idealistic in practice, the statistical model for the uncertainty in initialization allows us to use the framework of hidden Markov models and Bayesian inference to derive our estimator. We agree that this mathematical framework is only a heuristic model for many of the realistic challenges in operational DA and we now put greater emphasis in the text that this is only an approximation. Please see the comments in, e.g., lines 116 - 133 and in lines 157 - 168 in the new version of the manuscript.

#### Point 5

# Referee:

"L. 363: Raanes (2016) demonstrates the equivalence of the EnKS and the Rauch-Tung-Striebel (RTS)."

I am surprised that this needs to be demonstrated."

#### Response:

We feel that Raanes [2016] is a nontrivial manuscript and, while one may suspect this equivalence to hold without any demonstration, we believe it provides a good reference for readers unfamiliar with the RTS scheme. Furthermore, introducing this scheme in relationship to the EnKS is useful to the development of the SIEnKS because of the well-known property of the equivalence of the retrospective analysis and the reverse-time model forecast for this estimator in perfect dynamics.

#### Point 6

#### Referee:

"L. 410: 'In the perfect, linear-Gaussian model, this formulation of the IEnKS is actually equivalent to the 4D-EnKF...'

This may be true in the specific context, but does not make sense on its own: how can a smoother be equivalent to a filter?"

#### Response:

The 4D extended state formalism is used in a variety of contexts to prove mathematical results about smoothers using classical filtering results in the linear-Gaussian model hypothesis, see, e.g., Chapter 7 of Anderson and Moore [1979]. Because the 4D-EnKF was a seminal work that influenced the development of a variety of modern ensemble Kalman smoothers, we felt that this correspondence was worthy of mention.

#### Point 7 \_

#### Referee:

"L. 449: 'A revised and simplified form of the Gauss-Newton IEnKS, transform variant is presented for the first time in Algorithm 7.'

Hmm... I trust the authors that this algorithm must be a substantial achievement. Just wanted to note that it has 35 lines (with some functions), while a similar one takes only 19 lines in Table 2 of Bocquet and Sakov (2014)."

# Response:

This statement was not correct on our part, and we have removed language about the simplification and / or refinement of the IEnKS from the manuscript. Our intent was to update the algorithm, and to represent it in terms of common sub-routines that exist throughout the variety of ETKF style estimators that we study in this work. Decomposing these estimators as such, we wished to highlight the commonality and differences of the schemes for our algorithmic cost analysis. We agree that this was not a simplification, and instead was a change of perspective that suited our analysis.

#### Point 8

#### Referee:

"The paragraph l. 449-454.

I would add 'similarly to MLEF' somewhere in this paragraph."

# Response:

It is not totally clear to us in what way the above comparison with the MLEF is intended. If this refers to how the MLEF scales in computational cost in Hessian inversions, this is specifically addressed at the end of section 4.1, lines 519 - 523. If this is regarding how the ensemble transform of the MLEF is similar to algorithm 1, this is addressed in section 4.1, lines 512 - 518, and algorithm 9. Please clarify this point if we have not addressed it in the current version.

#### Referee:

"The SIEnKS.

I struggle to understand what is actually new in the SIEnKS compared to the Lin-IEnKS (sorry). It would help if the authors explained it explicitly and/or put the two algorithms side by side to see the difference."

# Response:

We try to address this critical point of your review carefully by including the revised abstract, as well as emphasizing the difference between the 4D global analysis approach used in the Lin-IEnKS, and the 3D filtering / retrospective analysis approach of the SIEnKS in the language used throughout the work. Please note that the comparison between the SIEnKS and the Lin-IEnKS is specifically addressed in Section 3.4.1, lines 467 - 477, and in Figure 3 of the new version. Likewise, the discussion of nonlinear observation operators in Section 4.1 and the finite-size formalism in section 4.2 highlight how the cost of the Lin-IEnKS and the SIEnKS scale differently due to the optimization of the 3D versus 4D cost functions.

#### Point 10

#### Referee:

"The paragraph l. 491-504.

Because this paragraph writes more than just a few words on RIP, it may be useful to note for a non-specialist reader that RIP does not minimise the same cost function as the IEnKF. It makes the best fit to observations in the model subspace by assimilating them multiple times until convergence. This is equivalent to minimising the cost function with the forecast covariance multiplied by a large number. Further, in regard to 1. 502-504 – there is no such thing as a single iteration RIP, I guess."

#### Response:

Thank you for pointing this out, actually this was a subtly that was missed by the lead author in the original version of the manuscript. In order to clarify this important point, additional explanation of the correspondences and differences between the methods is added in lines of the new version of the manuscript in lines.

# References

- B. D. O. Anderson and J. B. Moore. *Optimal Filtering*. Prentice-Hall, Inc, Englewood Cliffs, New Jersey, 1979.
- P. N. Raanes. On the ensemble Rauch-Tung-Striebel smoother and its equivalence to the ensemble Kalman smoother. Q. J. R. Meteorol. Soc., 142(696):1259–1264, 2016.

# A fast, single-iteration ensemble Kalman smoother for sequential data assimilation

Colin Grudzien<sup>1,2</sup> and Marc Bocquet<sup>3</sup>

**Correspondence:** Colin Grudzien (cgrudzien@ucsd.edu)

**Abstract.** Ensemble-variational methods form the basis of the state-of-the-art for nonlinear, scalable data assimilation, yet current designs may not be cost-effective for reducing prediction error in online real-time, short-range forecast systems. We propose a novel, outer-loop optimization of the ensemble-variational formalism estimator in this formalism that is designed for applications in which forecast error dynamics are weakly nonlinear, such as synoptic meteorology. In order to rigorously derive our method and demonstrate its novelty scale meteorology. Our method combines the 3D, sequential filter analysis and retrospective re-analysis of the classic ensemble Kalman smoother with an iterative ensemble simulation of 4D smoothers. To rigorously derive and contextualize our method, we review ensemble smoothers that appear throughout the literature in a unified Bayesian maximum-a-posteriori narrative, updating and simplifying some results. After mathematically deriving our technique, we systematically related ensemble smoothers in a Bayesian maximum a posteriori narrative. We then develop and inter-compare all studied these schemes in the open-source Julia package DataAssimilationBenchmarks.jl, with pseudocode provided for these methods. This high-performance their implementations. This numerical framework, supporting our mathematical results, produces extensive benchmarks that demonstrate the demonstrating significant performance advantages of our proposed technique. In particular Particularly, our single-iteration ensemble Kalman smoother is shown both (SIEnKS) is shown to improve prediction / posterior analysis accuracy and to simultaneously reduce the leading order leading-order 15 computational cost of iterative , sequential smoothers smoothing in a variety of relevant test cases for operational test cases relevant for short-range forecasts forecasting. This long work is thus intended to present our novel single-iteration ensemble Kalman smoother, and to provide presents our novel SIEnKS and provides a theoretical and computational framework for the study of sequential, further development of ensemble-variational Kalman filters and smoothersgenerally.

#### 1 Introduction

#### 20 1.1 Context

Ensemble-variational methods form the basis of the state-of-the-art for nonlinear, scalable data assimilation (DA) (Asch et al., 2016; Bannister, 2017). Estimators following an ensemble Kalman filter (EnKF) style-analysis include the seminal maximum

<sup>&</sup>lt;sup>1</sup>Center for Western Weather and Water Extremes (CW3E), Scripps Institution of Oceanography, University of California San Diego, San Diego, CA, USA

<sup>&</sup>lt;sup>2</sup>Department of Mathematics and Statistics, University of Nevada, Reno, Reno, Nevada, USA

<sup>&</sup>lt;sup>3</sup>CEREA, École des Ponts and EDF R&D, Île-de-France, France

likelihood filter and four-dimensional ensemble var 4DEnVAR (Zupanski, 2005; Liu et al., 2008), the ensemble randomized maximum likelihood method (EnRML) (Gu and Oliver, 2007; Chen and Oliver, 2012; Raanes et al., 2019b), the iterative ensemble Kalman smoother (IEnKS) (Sakov et al., 2012; Bocquet and Sakov, 2013, 2014) and ensemble Kalman inversion (EKI) (Iglesias et al., 2013; Schillings and Stuart, 2018; Kovachki and Stuart, 2019). Unlike traditional 3D-VAR and 4D-VAR, which make use of use the adjoint-based approximation for the gradient of the Bayesian maximum a posteriori (MAP) cost function, the above these EnKF-based approaches utilize an ensemble of nonlinear forward forecast model simulations to approximate the tangent-linear tangent linear model. The MAP cost function gradient can gradient can then be approximated by, e.g., finite-differences finite differences from the ensemble mean as in the bundle variant of the IEnKS (Bocquet and Sakov, 2014). The ensemble-based ensemble approximation can thus eliminate the need to construct tangent-linear obviate constructing tangent linear and adjoint code for the underlying nonlinear numerical modelnonlinear forecast and observation models, which comes at a major cost in development time for operational DA systems.

These EnKF-based, ensemble-variational methods combine: the high-accuracy of the iterative solution to the Bayesian MAP formulation of the nonlinear DA problem (Sakov et al., 2012; Bocquet and Sakov, 2014); the relative simplicity of numerical model development and maintenance in ensemble-based DA (Kalnay et al., 2007); the ensemble-based ensemble analysis of time-dependent errors and possibly discontinuous, physical model parameters (Corazza et al., 2003); and a variational optimization of hyper-parameters for, e.g., inflation (Bocquet et al., 2015), localization (Lorenc, 2003) and surrogate models (Bocquet et al., 2020) to augment the estimation scheme. However, while the iterative ensemble-based schemes above above schemes are promising for moderately nonlinear and non-Gaussian DA, a barrier an obstacle to their use in onlinear-time, short-range forecast systems lies in the computational bottleneck-barrier of simulating the nonlinear, physics-based forecast model in the ensemble sampling procedure. In order to produce forecast, filter and re-analyzed smoother statistics, these estimators may require multiple runs of the ensemble simulation over the data assimilation window (DAW), consisting of lagged past and current times.

When nonlinearity in the DA cycle is not dominated by the forecast error dynamics, as in synoptic scale meteorology, an iterative optimization over the dynamical forecast model forecast simulation may not produce a cost-effective reduction of forecast error. Particularly, when the linear-Gaussian approximation for the forecast error dynamics is adequate, nonlinearity in the DA cycle may instead by dominated by be dominated by the nonlinearity in the observation operator, nonlinearity in model, the nonlinearity in the hyper-parameter optimization, and / or or the nonlinearity in temporally interpolating a reanalyzed, smoothed solution over the DAW. In this setting, our novel formulation of iterative, ensemble-variational smoothing has substantial advantages in balancing the computational cost / prediction accuracy trade off for these estimatorstrade-off.

#### 1.2 Objectives and outline

40

45

55

This long paper achieves three connected primary objectives. Firstly, we review and refine update a variety of already published smoother algorithms in a unified narrative of Bayesian MAP estimation. Pursuant to this, we simplify and update a number of results that appear dispersed throughout the literature. Secondly, we use this unified Bayesian framework to rigorously derive our novel iterative, sequential smoother, optimized for short-range forecast applications framework to derive and contextualize

our estimation technique. Thirdly, we systematically develop all algorithms and our test cases in the open-source Julia package DataAssimilationBenchmarks.jl (Grudzien et al., 2021). This high-performance numerical framework, supporting our mathematical results, produces extensive simulation benchmarks, validating the performance advantages of our proposed technique. These simulations likewise establish fundamental performance metrics for all schemes, and certifies the accuracy and numerical efficiency of estimators and the Julia package DataAssimilationBenchmarks.jl. This manuscript is thus intended to introduce our novel iterative, sequential smoothing formalism, and to simultaneously provide a theoretical and computational framework for studying EnKF-based ensemble-variational filters and smoothers in perfect models.

Our proposed smoother technique is a relatively simple change of perspective with respect to existing Bayesian MAP estimators. We consider a hybridization technique combines the 3D, sequential filter analysis and retrospective re-analysis of the classic ensemble Kalman smoother (EnKS) (Evensen and Van Leeuwen, 2000) with the IEnKS to produce an iterative, fixed-lag, sequential smoother. We combine the filter solution an iterative ensemble simulation of 4D smoothers. Following a 3D filter analysis and retrospective re-analysis of the EnKS with a single iteration of the ensemble simulation over the lagged states, initialized with the we re-initialize each subsequent smoothing cycle with a re-analyzed, smoothed priorlagged ensemble state. The resulting scheme is a "single-iteration", ensemble Kalman smoother, denoted such as it produces its forecast, filter and re-analyzed smoother statistics with a single iteration of the ensemble simulation over the DAW. By doing so, we seek to minimize the leading order leading-order cost of ensemble-variational smoothing in real-time, geophysical forecast models, i.e., the ensemble simulation in the nonlinear forecast model. However, we are free to the scheme can iteratively optimize the filter cost function for any single observation without sequential filter cost functions in the DAW without computing additional iterations of the ensemble simulation.

70

75

85

We denote our general framework single-iteration smoothing, while the specific implementation presented here is denoted the single-iteration ensemble Kalman smoother (SIEnKS). For linear-Gaussian systems, with the perfect model hypothesis, the SIEnKS is a fully consistent Bayesian estimator, albeit one that uses redundant model simulations. When the forecast error dynamics are weakly nonlinear, yet other aspects of the DA cycle are moderately to strongly nonlinear, we demonstrate that the SIEnKS has prediction and posterior a prediction and analysis accuracy that is comparable to, and often better than, some fully iterative methodstraditional, 4D iterative smoothers. However, the SIEnKS has a numerical cost that scales in iteratively solving the optimizing sequential filter cost functions for the DAW, i.e., the cost of the SIEnKS scales in matrix inversions in the ensemble dimension rather than in the cost of ensemble simulations, making our methodology suitable for operational short-range forecasting.

Over long DAWs, the performance of iterative , fixed-lag smoothers can degrade significantly due to the increasing nonlinearity of in temporally interpolating the posterior estimate over the window of lagged states. In Furthermore, with a standard, single data assimilation (SDA) smoother, each observation is only assimilated once meaning that , in long lag windows, new observations are only distantly connected to the initial conditions of the ensemble simulation; in particular, this can introduce many local minima to the cost functiona smoother analysis, strongly affecting the performance of the an optimization (Fillion et al., 2018, and references therein). To handle the increasing nonlinearity of the DA cycle over in long DAWs, we derive a novel version form of the method of multiple data assimilation (MDA)(Emerick and Reynolds, 2013; Bocquet and Sakov, 2014).

This, previously derived in a 4D stationary and sequential DAW analysis (Emerick and Reynolds, 2013; Bocquet and Sakov, 2014, respecting to the formulation of exploits the single-iteration formalism to "partially" assimilate each observation within the DAW with a sequential, EnKS analysis. In particular, the filter analysis in the EnKS 3D, sequential filter analysis and retrospective re-analysis. Particularly, the sequential filter analysis constrains the ensemble simulation to the observations while temporally interpolating the posterior estimate over the DAW – this constraint is shown to improve the filter and forecast accuracy at the end of long DAWs, as well as the stability of the joint posterior interpolation throughoutestimate versus the 4D approach. This key result is at the core of how the SIEnKS is able to out-perform the predictive and posterior accuracy of a variety of sequential analysis accuracy of 4D smoothing schemes while, at the same time, maintaining a lower leading-order numerical computational cost.

This work is organized as follows. Section 2 introduces our basic notations. Section 3 reviews the mathematical formalism for the ensemble transform Kalman filter (ETKF) based on the LETKF formalism of Hunt et al. (2007); Sakov and Oke (2008b); and Sakov and Bertino (2011). Subsequently, we discuss the extension of the ETKF to fixed-lag smoothing in terms of: (i) the right-transform EnKS; (ii) the IEnKS; and (iii) the SIEnKS; each as different approximate solutions to the Bayesian MAP problem. Section 4 discusses several applications that distinguish the performance of these estimators. Section 5 provides an algorithmic cost analysis for these estimators and demonstrates forecast, filter and smoother benchmarks for the EnKS, the IEnKS and the SIEnKS in a variety of DA configurations. Section 6 summarizes these results and discusses future opportunities for the single-iteration smoothing smoother framework. Appendix A contains pseudo-code for the algorithms presented in this work, which are implemented in the open-source Juila-Julia package DataAssimilationBenchmarks.jl (Grudzien et al., 2021). Note that, due to the difficulty of devising localization and challenges in formulating localization / or hybridization for the IEnKS (Bocquet, 2016), we neglect a treatment of these techniques in this initial study of the SIEnKS, though this will be treated in a future work.

#### 2 Notations

105

Matrices are denoted with upper-case bold and vectors with lower-case bold and italics. The standard Euclidean vector norm is denoted  $||v|| := \sqrt{v^{\top}v}$ . For a symmetric, positive-definite matrix  $\mathbf{A} \in \mathbb{R}^{N \times N}$ , we denote the define the Mahalanobis vector norm with respect to  $\mathbf{A}$  (Mahalanobis, 1936) as

$$\parallel \boldsymbol{v} \parallel_{\mathbf{A}} := \sqrt{\boldsymbol{v}^{\top} \mathbf{A}^{-1} \boldsymbol{v}}.$$

For a generic matrix  $\mathbf{A} \in \mathbb{R}^{N \times M}$  with full column rank M, we denote the pseudo-inverse

$$\mathbf{A}^{\dagger} := \left(\mathbf{A}^{\top} \mathbf{A}\right)^{-1} \mathbf{A}^{\top}. \tag{2}$$

20 When **A** has full column rank as above, we define the define the Mahalanobis vector "norm" with respect to  $\mathbf{G} = \mathbf{A}\mathbf{A}^{\top}$  as

$$\parallel \boldsymbol{v} \parallel_{\mathbf{G}} := \sqrt{\left(\mathbf{A}^{\dagger} \boldsymbol{v}\right)^{\top} \left(\mathbf{A}^{\dagger} \boldsymbol{v}\right)}. \tag{3}$$

Note that in the case that when G does not have full column rank, i.e., N > M, this is not a true norm on  $\mathbb{R}^N$  as it is degenerate in the null space of  $A^{\dagger}$ . This instead represents Instead this is a lift of a non-degenerate norm in the column span of A to  $R^N$ . In the case that For v is in the column span of A, we can equivalently write

$$125 v = \mathbf{A}\mathbf{w}, (4a)$$

$$\|v\|_{\mathbf{G}} = \|w\|, \tag{4b}$$

for a vector of weights  $w \in \mathbf{R}^M$ .

135

150

Let x denote a random vector of physics-based model states. We assume that an initial, prior density probability density function ("density" henceforth) on the model state  $p(x_0)$  is given, with a hidden Markov model of the form

$$\mathbf{130} \quad \boldsymbol{x}_{k} = \mathcal{M}_{k}\left(\boldsymbol{x}_{k-1}\right),\tag{5a}$$

$$\mathbf{y}_{k} = \mathcal{H}_{k}\left(\mathbf{x}_{k}\right) + \boldsymbol{\epsilon}_{k},\tag{5b}$$

determining the distribution of future states, with the dependence on the time  $t_k$  denoted by the subscript k. For simplicity, we assume that  $\Delta t := t_k - t_{k-1}$  is fixed for all k, though this is not a required restriction in any of the following arguments. The dimensions of the above system are denoted: (i)  $N_x$  the model state dimension  $\boldsymbol{x}_k \in \mathbb{R}^{N_x}$ ; (ii)  $N_y$  the observation vector dimension  $\boldsymbol{y}_k \in \mathbb{R}^{N_y}$ ; and (iii)  $N_e$  the ensemble-size, where an ensemble matrix is given as  $\mathbf{E}_k \in \mathbb{R}^{N_x \times N_e}$ . Model state State model and observation variables are related via the (possibly) nonlinear observation operator  $\mathcal{H}_k : \mathbb{R}^{N_x} \mapsto \mathbb{R}^{N_y}$ . Observation noise  $\boldsymbol{\epsilon}_k$  is assumed to be an unbiased, white sequence such that

$$\mathbb{E}\left\{\boldsymbol{\epsilon}_{k}\boldsymbol{\epsilon}_{l}^{\top}\right\} = \delta_{k,l}\mathbf{R}_{k},\tag{6}$$

where  $\mathbb{E}$  is the expectation,  $\mathbf{R}_k \in \mathbb{R}^{N_y \times N_y}$  is the observation error covariance matrix at time  $t_k$  and  $\delta_{k,l}$  denotes the Kronecker delta function on the indices k and l. The error covariance matrix  $\mathbf{R}_k$  can be assumed is assumed to be invertible without losing generality. To avoid pathologies, we assume that the observation error covariance matrix is uniformly bounded in time.

The above configuration refers to a perfect model scenario hypothesis (Grudzien and Bocquet, 2021) in which the transition probability for  $dx \in \mathbb{R}^{N_x}$  is written

$$\mathcal{P}(\boldsymbol{x}_k \in d\boldsymbol{x} | \boldsymbol{x}_{k-1}) = \delta_{\mathcal{M}_k(\boldsymbol{x}_{k-1})}(d\boldsymbol{x}), \tag{7}$$

with  $\delta_v$  referring to the Dirac measure at  $v \in \mathbb{R}^{N_x}$ . Similarly, we say that the transition "density" "density" is proportional as

$$p(\boldsymbol{x}_k|\boldsymbol{x}_{k-1}) \propto \delta\left\{\boldsymbol{x}_k - \mathcal{M}_k\left(\boldsymbol{x}_{k-1}\right)\right\},$$
 (8)

where  $\delta$  represents the Dirac distribution. The Dirac measure is singular with respect to Lebesgue measure, so this is simply a convenient abuse of notation that can be made rigorous with the generalized function theory of distributions (Taylor, 1996)[see section 3.4]. The perfect model assumption is utilized throughout this work to frame the studied assimilation schemes in a unified manner, although this is a highly simplified framework for a realistic geophysical DA problem. Extending the single-iteration formalism to the case of model errors will be studied in a future work.

Define the multivariate Gaussian density as

$$n(\boldsymbol{z}|\overline{\boldsymbol{z}},\mathbf{B}) := \frac{1}{\sqrt{(2\pi)^{N_z} \det(\mathbf{B})}} \exp\left\{-\frac{1}{2} (\overline{\boldsymbol{z}} - \boldsymbol{z})^{\top} \mathbf{B}^{-1} (\overline{\boldsymbol{z}} - \boldsymbol{z})\right\}.$$
(9)

In the case where: (i)  $\mathcal{M}_k := \mathbf{M}_k$  and  $\mathcal{H}_k := \mathbf{H}_k$  are both linear transformations; (ii) the observation likelihood is given as

155 
$$p(\mathbf{y}_k|\mathbf{x}_k) := n(\mathbf{y}_k|\mathbf{H}_k\mathbf{x}_k, \mathbf{R}_k);$$
 (10)

and (iii) the first prior is given as

$$p(\mathbf{x}_0) := n(\overline{\mathbf{x}}_0, \mathbf{B}_0); \tag{11}$$

the DA configuration is of a perfect, linear-Gaussian model. This is a further restriction of the perfect model assumption in which many classical filtering results are derived, though is only a heuristic for, nonlinear and erroneous, geophysical DA.

For a time series of model or observation states, with l > k, we define the notations

$$x_{l:k} := \{x_l, x_{l-1}, \dots, x_k\},$$
 (12a)

$$y_{l:k} := \{y_l, y_{l-1}, \cdots, y_k\}.$$
 (12b)

To distinguish between the various conditional probabilities under consideration, we make the following definitions. Let l > k, then the forecast density is denoted

165 
$$p(\mathbf{x}_{l}|\mathbf{x}_{l-1:1}, \mathbf{y}_{l-1:1}),$$
 (13)

the filter density is denoted

$$p(\boldsymbol{x}_l|\boldsymbol{y}_{l:1}) \tag{14}$$

and a smoother density for  $x_k$  given observations  $y_{l:1}$  is denoted

$$p(\boldsymbol{x}_k|\boldsymbol{y}_{l:1}). \tag{15}$$

170 In the above, the filter and smoother densities are marginals of the joint posterior density

$$p(\boldsymbol{x}_{l:1}|\boldsymbol{y}_{l:1}). \tag{16}$$

The Markov hypothesis implies that the forecast density can furthermore be written as,

$$p(\mathbf{x}_k|\mathbf{x}_{k-1:1},\mathbf{y}_{k-1:1}) = p(\mathbf{x}_k|\mathbf{x}_{k-1}). \tag{17}$$

For a fixed-lag smoother, we define a shift of length  $S \ge 1$  analysis times and a lag of length  $L \ge S$  analysis times, where time  $t_L$  denotes the present time. We use an algorithmically stationary DAW throughout the work, referring to the time indices

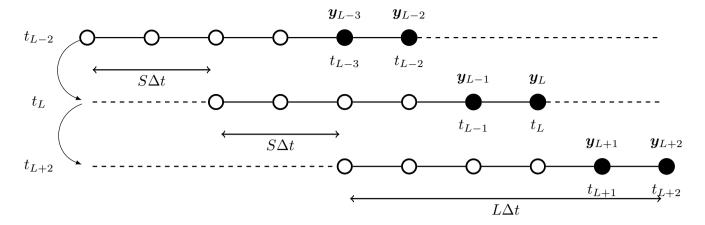


Figure 1. Three cycles of a shift S=2, lag L=5 smoother, cycle number is increasing top to bottom. Time indices on the left-hand margin indicate the current time for the associated cycle of the algorithm. New observations entering the current DAW are shaded black. The initial DAW ranges from  $\{t_{L-6}, \cdots, t_{L-2}\}$ . In the next cycle, this is shifted to  $\{t_{L-4}, \cdots, t_L\}$ , and thereafter is shifted to  $\{t_{L-2}, \cdots, t_{L+2}\}$ . States at the "zero" time indices:  $t_{L-7}$  in the first cycle,  $t_{L-5}$  in the second cycle, and  $t_{L-3}$  in the third cycle, are estimated in addition to states in the DAW to connect the cycles in sequential DAWs.

 $\{t_1,\cdots,t_L\}$ . Smoother schemes estimate the joint posterior density  $p(\boldsymbol{x}_{L:1}|\boldsymbol{y}_{L:1})$  or one of its marginals in a DA cycle; after each estimate is produced, the DAW is subsequently shifted in time by  $S\times\Delta t$ , and all states are re-indexed by  $t_k:=t_{k+S}$  to begin the next DA cycle. For a lag of L and a shift of S, the observation vectors at times  $\{t_{L-S+1},\cdots,t_L\}$  correspond to observations newly entering the DAW at time  $t_L$ . When S=L, the DAWs are disconnected and adjacent in time, whereas for S< L there is an overlap between the estimated states in sequential DAWs. Figure 1 provides a schematic of how the DAW is shifted for a lag of L=5 and shift S=2. Following the convention in DA that there is no observation at time zero, in addition to the DAW,  $\{t_1,\cdots,t_L\}$ , states at time  $t_0$  are estimated or utilized to connect estimates between adjacent / overlapping DAWs.

Define the background mean and covariance as

180

$$\overline{\boldsymbol{x}}_{k}^{\mathrm{i}} := \mathbb{E}\left\{\boldsymbol{x}_{k}^{\mathrm{i}}\right\},\tag{18a}$$

185 
$$\mathbf{B}_{k}^{i} := \mathbb{E}\left\{ \left[ \boldsymbol{x}_{k}^{i} - \overline{\boldsymbol{x}}_{k}^{i} \right] \left[ \boldsymbol{x}_{k}^{i} - \overline{\boldsymbol{x}}_{k}^{i} \right]^{\top} \right\}, \tag{18b}$$

where the label i refers to the density with respect to which the expectation is taken. The ensemble matrix  $\mathbf{E}_k^i \in \mathbb{R}^{N_x \times N_e}$  is likewise given a label i denoting the conditional density from which the ensemble is drawnapproximately distributed according to. The ensemble  $\mathbf{E}_k^{\text{fore}}$  is assumed to have columns sampled independent and identically distributed (iid) according to the forecast density,  $\mathbf{E}_k^{\text{filt}}$  is assumed to have columns iid according to the filter density and  $\mathbf{E}_{k|L}^{\text{smth}}$  is assumed to have columns iid according to a smoother density for the state at time  $t_k$  given observations up to time  $t_L$ . Multiple data assimilation schemes will also utilize a balancing ensemble  $\mathbf{E}_k^{\text{bal}}$  and an MDA ensemble  $\mathbf{E}_k^{\text{mda}}$  to be defined in Section 4.3; time indices and labels may be suppressed when the meaning is still clear in context. Note that, in realistic geophysical DA the iid assumption rarely

holds in practice and, even in the perfect, linear-Gaussian model, the above identifications are usually approximations due to the sampling error in estimating the background mean and covariance.

The forecast model is given by  $\mathbf{E}_{k+1}^{i} = \mathcal{M}_{k+1}\left(\mathbf{E}_{k}^{j}\right)$ , referring to the action of the map being applied column-wise, and where the type of ensemble input and output  $i, j \in \{\text{fore}, \text{filt}, \text{smth}, \text{bal}, \text{mda}\}$  (forecast / filter / smoother / balancing / MDA) is specified according to the estimation scheme. We define Define the composition of the forecast model  $\mathbf{E}_{l}^{i} = \mathcal{M}_{l} \circ \cdots \circ \mathcal{M}_{k} = \mathcal{M}_{l:k}\left(\mathbf{E}_{k-1}^{j}\right)$ . Let 1 denote the vector with all entries equal to one, such that the ensemble-based, empirical mean, the ensemble perturbation matrix and the ensemble-based, empirical covariance are each defined as follows. We define the background mean and covariance as

$$\hat{\boldsymbol{x}}_{k}^{i} := \mathbf{E}_{k}^{i} \mathbf{1} / N_{e},\tag{19a}$$

$$\mathbf{X}_k^{ ext{i}} := \mathbf{E}_k^{ ext{i}} - \hat{oldsymbol{x}}_k^{ ext{i}} \mathbf{1}^ op$$

$$= \mathbf{E}_k^{\mathrm{i}} \left( \mathbf{I}_{N_e} - \mathbf{1} \mathbf{1}^{\top} / N_e \right), \tag{19b}$$

$$\mathbf{P}_{k}^{i} := \mathbf{X}_{k}^{i} \left( \mathbf{X}_{k}^{i} \right)^{\top} / \left( N_{e} - 1 \right), \tag{19c}$$

205 to distinguish from the ensemble-based mean  $\hat{x}_i^i$  and covariance  $\mathbf{P}_k^i$ .

In the case where: (i)  $\mathcal{M}_k := \mathbf{M}_k$  and  $\mathcal{H}_k := \mathbf{H}_k$  are both linear transformations; (ii) the observation likelihood is given as and (iii) the first prior is given as we say that the DA configuration is of a perfect, linear-Gaussian model distinguished from the background mean  $\overline{x}_k^i$  and background covariance  $\mathbf{B}_k^i$ .

#### 3 Deriving the SIEnKS

The single-iteration ensemble Kalman smoother is an outer-loop optimization of the filter, forecast and re-analysis steps of other fixed-lag smoothers designed for prediction cycles with weakly nonlinear forecast error dynamics. This framework is not restricted to any particular filter analysis; the ETKF analysis (Hunt et al., 2007) is utilized in the following for its operational stability popularity and efficiency, and in order to emphasize the commonality and differences between other well-known smoothing schemes. Other However, the single-iteration framework is not restricted to any particular filter analysis and other types of filter analysis, such as the deterministic EnKF (DEnKF) of Sakov and Oke (2008a), are , furthermore, compatible with the single-iteration ensemble Kalman smoother formalism presented in this work formalism and may be considered in future studies.

#### 3.1 The ETKF

The filter problem can be is expressed recursively in the Bayesian MAP formalism with an algorithmically stationary DAW as follows. Suppose that there is a known filter density  $p(x_0|y_0)$  from a previous DA cycle. Using the Markov hypothesis and the

independence of observation errors, we write the filter density up to proportionality via Bayes' law

$$p(x_1|y_{1:0}) \propto p(y_1|x_1,y_0)p(x_1,y_0)$$
 (20a)

$$\propto \underbrace{p(\boldsymbol{y}_1|\boldsymbol{x}_1)}_{(i)} \underbrace{\int p(\boldsymbol{x}_1|\boldsymbol{x}_0)p(\boldsymbol{x}_0|\boldsymbol{y}_0)\mathrm{d}\boldsymbol{x}_0}_{(ii)} \tag{20b}$$

as the product of the (i) likelihood of the observation given the forecast; and (ii) the forecast-prior. The forecast-prior (ii) is generated by the model propagation of the last filter density  $p(x_0|y_0)$  with the transition kernel density  $p(x_1|x_0)$ , marginalizing out  $x_0$ . With Given a first priordensity given, the above recursion inductively defines the forecast and filter densities, up to proportionality, at all times.

In the perfect, linear-Gaussian model, the forecast-prior and filter densities,

$$\int p(\boldsymbol{x}_1|\boldsymbol{x}_0)p(\boldsymbol{x}_0|\boldsymbol{y}_0)\mathrm{d}\boldsymbol{x}_0 \quad \text{and} \quad p(\boldsymbol{x}_1|\boldsymbol{y}_1), \tag{21}$$

are Gaussian. The Kalman filter equations recursively compute the mean  $\overline{x}_1^{\text{fore}}/\overline{x}_1^{\text{filt}}$  and covariance  $\mathbf{B}_1^{\text{fore}}/\mathbf{B}_1^{\text{filt}}$  of the random model state  $x_1$ , parameterizing its distribution (Jazwinski, 1970). In this case, the filter problem can also be written in terms of the Bayesian MAP cost function

$$\mathcal{J}(\boldsymbol{x}_1) = \frac{1}{2} \| \boldsymbol{x}_1 - \overline{\boldsymbol{x}}_1^{\text{fore}} \|_{\mathbf{B}_1^{\text{fore}}}^2 + \frac{1}{2} \| \boldsymbol{y}_1 - \mathbf{H}_1 \boldsymbol{x}_1 \|_{\mathbf{R}_1}^2.$$
(22)

To render the above cost function into the right-transform analysis, define the matrix factor

235 
$$\mathbf{B}_{1}^{\text{fore}} := \mathbf{\Sigma}_{1}^{\text{fore}} \left(\mathbf{\Sigma}_{1}^{\text{fore}}\right)^{\top},$$
 (23)

where the choice of  $\Sigma_1^{\text{fore}}$  can be arbitrary, but is typically given in terms of a singular value decomposition (SVD) (Sakov and Oke, 2008b). Instead of optimizing the cost function in Eq. (22) over the state vector  $\boldsymbol{x}_1$ , the optimization is equivalently written in terms of weights  $\boldsymbol{w}$  where

$$x_1 := \overline{x}_1^{\text{fore}} + \Sigma_1^{\text{fore}} w; \tag{24}$$

240 thus re-writing Eq. (22) in terms of the weight vector w, we obtain

$$\mathcal{J}(\boldsymbol{w}) = \frac{1}{2} \| \boldsymbol{w} \|^2 + \frac{1}{2} \| \boldsymbol{y}_1 - \mathbf{H}_1 \overline{\boldsymbol{x}}_1^{\text{fore}} - \mathbf{H}_1 \boldsymbol{\Sigma}_1^{\text{fore}} \boldsymbol{w} \|_{\mathbf{R}_1}^2.$$
 (25)

Further, for the sake of compactness, define

$$\overline{y}_1 := \mathbf{H}_1 \overline{x}_1^{\text{fore}},$$
 (26a)

$$\overline{\boldsymbol{\delta}}_1 := \mathbf{R}_1^{-\frac{1}{2}} \left( \boldsymbol{y}_1 - \overline{\boldsymbol{y}}_1 \right), \tag{26b}$$

245 
$$\Gamma_1 := \mathbf{R}_1^{-\frac{1}{2}} \mathbf{H}_1 \mathbf{\Sigma}_1^{\text{fore}}$$
. (26c)

The vector  $\overline{\delta}_1$  is the innovation vector, weighted inverse proportionally to the observation uncertainty. The matrix  $\Gamma_1$ , in one dimension with  $\mathbf{H}_1 := 1$ , is equal to the standard deviation of the model forecast relative to the standard deviation of the observation error.

The cost function Eq. (25) is hence further reduced to

250 
$$\mathcal{J}(\boldsymbol{w}) = \frac{1}{2} \| \boldsymbol{w} \|^2 + \frac{1}{2} \| \overline{\boldsymbol{\delta}}_1 - \boldsymbol{\Gamma}_1 \boldsymbol{w} \|^2$$
. (27)

This cost function is quadratic in w and can be globally minimized where  $\nabla_w \mathcal{J} = 0$ . Notice,

$$\nabla_{\boldsymbol{w}} \mathcal{J} = \boldsymbol{w} - \boldsymbol{\Gamma}_{1}^{\top} \left( \overline{\boldsymbol{\delta}}_{1} - \boldsymbol{\Gamma}_{1} \boldsymbol{w} \right); \tag{28}$$

setting the gradient equal to zero for  $\overline{w}$  we find

$$\mathbf{0} = \overline{\mathbf{w}} - \mathbf{\Gamma}_1^{\top} \left( \overline{\mathbf{\delta}}_1 - \mathbf{\Gamma}_1 \overline{\mathbf{w}} \right) \tag{29a}$$

$$255 \quad \Leftrightarrow \mathbf{\Gamma}_1^{\top} \overline{\mathbf{\delta}}_1 = \left( \mathbf{I}_{N_x} + \mathbf{\Gamma}_1^{\top} \mathbf{\Gamma}_1 \right) \overline{\mathbf{w}}$$
 (29b)

$$\Leftrightarrow \quad \overline{w} = \left(\mathbf{I}_{N_x} + \mathbf{\Gamma}_1^{\mathsf{T}} \mathbf{\Gamma}_1\right)^{-1} \mathbf{\Gamma}_1^{\mathsf{T}} \overline{\boldsymbol{\delta}}_1. \tag{29c}$$

From Eq. (28) notice that

$$\nabla_{\boldsymbol{w}} \mathcal{J}|_{\boldsymbol{w}=\boldsymbol{0}} = -\boldsymbol{\Gamma}_{1}^{\top} \overline{\boldsymbol{\delta}}_{1}. \tag{30}$$

Similarly, taking the gradient of Eq. (28), we find that the Hessian,  $\mathbf{H}_{\mathcal{J}} := \nabla^2_{\mathbf{w}} \mathcal{J} \mathbf{\Xi}_{\mathcal{J}} := \nabla^2_{\mathbf{w}} \mathcal{J}$ , is equal to

$$\mathbf{\Xi}_{\mathcal{J}} = \left(\mathbf{I}_{N_x} + \mathbf{\Gamma}_1^{\top} \mathbf{\Gamma}_1\right). \tag{31}$$

Therefore, with w=0 corresponding to  $\overline{x}_1^{\text{fore}}$  as the initialization of the assimilation—algorithm, the MAP weights  $\overline{w}$  are determined by a single iteration of Newton's descent method (Nocedal and Wright, 2006) – for iterate i this has the general form of

$$\boldsymbol{w}^{i+1} := \boldsymbol{w}^i - \boldsymbol{\Xi}_{\mathcal{I}}^{-1} \nabla \mathcal{J}|_{\boldsymbol{w} = \boldsymbol{w}^i}. \tag{32}$$

The MAP weights define the maximum-a-posteriori maximum a posteriori model state,

$$\overline{x}_1^{\text{filt}} := \overline{x}_1^{\text{fore}} + \Sigma_1^{\text{fore}} \overline{w}; \tag{33}$$

under the perfect, linear-Gaussian model assumption,  $\mathcal{J}$  can then be re-written in terms of the filter MAP estimate as

$$\mathcal{J}(\boldsymbol{x}_1) = \frac{1}{2} \| \boldsymbol{x}_1 - \overline{\boldsymbol{x}}_1^{\text{filt}} \|_{\mathbf{B}_1^{\text{filt}}}^2$$
(34a)

$$\Leftrightarrow \mathcal{J}(\boldsymbol{w}) = \frac{1}{2} \parallel \overline{\boldsymbol{x}}_{1}^{\text{fore}} - \boldsymbol{\Sigma}_{1}^{\text{fore}} \boldsymbol{w} - \overline{\boldsymbol{x}}_{1}^{\text{filt}} \parallel_{\mathbf{B}_{1}^{\text{filt}}}^{2}. \tag{34b}$$

270 Defining the matrix decomposition  $\mathbf{B}_1^{\mathrm{filt}} = \boldsymbol{\Sigma}_1^{\mathrm{filt}} \left(\boldsymbol{\Sigma}_1^{\mathrm{filt}}\right)^{\top}$  and the change of variables

$$\mathbf{\Omega}_1 := \left(\mathbf{\Sigma}_1^{\text{filt}}\right)^{-1} \mathbf{\Sigma}_1^{\text{fore}},\tag{35a}$$

$$\varrho_1 := \left(\Sigma_1^{\text{filt}}\right)^{-1} \left(\overline{\boldsymbol{x}}_1^{\text{fore}} - \overline{\boldsymbol{x}}_1^{\text{filt}}\right),\tag{35b}$$

equation (34b) becomes

$$\mathcal{J}(\boldsymbol{w}) = \frac{1}{2} \parallel \boldsymbol{\varrho}_1 - \boldsymbol{\Omega}_1 \boldsymbol{w} \parallel^2.$$
 (36)

275 Compute the Hessian  $\mathbf{H}_{\mathcal{J}} = \nabla_{\mathbf{w}}^2 \mathcal{J} = \nabla_{\mathbf{w}}^2 \mathcal{J}$  from each of Eqs. (27) and (36); by the equivalence we find

$$\left(\mathbf{I}_{N_x} + \mathbf{\Gamma}_1^{\mathsf{T}} \mathbf{\Gamma}_1\right) = \mathbf{\Omega}_1^{\mathsf{T}} \mathbf{\Omega}_1 \tag{37a}$$

$$\Leftrightarrow \left(\mathbf{I}_{N_x} + \mathbf{\Gamma}_1^{\top} \mathbf{\Gamma}_1\right) = \left(\mathbf{\Sigma}_1^{\text{fore}}\right)^{\top} \left(\mathbf{\Sigma}_1^{\text{filt}}\right)^{-1} \left(\mathbf{\Sigma}_1^{\text{filt}}\right)^{-1} \mathbf{\Sigma}_1^{\text{fore}}$$
(37b)

$$\Leftrightarrow \qquad \mathbf{B}_{1}^{\text{filt}} = \mathbf{\Sigma}_{1}^{\text{fore}} \left( \mathbf{I}_{N_{x}} + \mathbf{\Gamma}_{1}^{\top} \mathbf{\Gamma}_{1} \right)^{-1} \left( \mathbf{\Sigma}_{1}^{\text{fore}} \right)^{\top}. \tag{37c}$$

If we define the covariance transform

280 
$$\mathbf{T} := \mathbf{\Xi}_{\mathcal{I}}^{-\frac{1}{2}},$$
 (38)

this derivation above describes the square root Kalman filter recursion (Tippett et al., 2003), when written for the exact mean and covariance, recursively computed in the perfect, linear-Gaussian model. The covariance update

$$\mathbf{B}_{1}^{\text{filt}} = \left(\mathbf{\Sigma}_{1}^{\text{fore}}\mathbf{T}\right)\left(\mathbf{\Sigma}_{1}^{\text{fore}}\mathbf{T}\right)^{\top} \tag{39}$$

is written entirely in terms of the matrix factor  $\Sigma_k^i$  and the covariance transform  $\mathbf{T}$ , such that the background covariance need not be explicitly computed in order to produce recursive estimates. Likewise, the Kalman gain update to the mean state is reduced to Eq. (33), in terms of the weights and the matrix factor. This reduction is at the core of the efficiency of the ETKF, in which one typically makes a reduced-rank approximation to the background covariances  $\mathbf{B}_1^i$ .

Using the ensemble-based, empirical estimates for the background, as in Eq. (19), a modification of the above argument must be used to solve the cost function  $\mathcal{J}$  in the ensemble span, without direct inversion of  $\mathbf{P}_1^{\text{fore}}$  when this is reduced rank. We replace the background covariance norm-square with one defined by the ensemble-based covariance,

$$\|v\|_{\mathbf{P}_{1}^{i}}^{2} = (N_{e} - 1) \left[ \left( \mathbf{X}_{1}^{i} \right)^{\dagger} v \right]^{\top} \left[ \left( \mathbf{X}_{1}^{i} \right)^{\dagger} v \right]. \tag{40}$$

Define the ensemble-based estimates

290

$$\boldsymbol{x}_1 := \hat{\boldsymbol{x}}_1^{\text{fore}} + \mathbf{X}_1^{\text{fore}} \boldsymbol{w},\tag{41a}$$

$$\hat{\boldsymbol{y}}_1 := \mathbf{H}_1 \hat{\boldsymbol{x}}_1^{\text{fore}},\tag{41b}$$

95 
$$\hat{\boldsymbol{\delta}}_1 := \mathbf{R}_1^{-\frac{1}{2}} (\boldsymbol{y}_1 - \hat{\boldsymbol{y}}_1),$$
 (41c)

$$\mathbf{S}_1 := \mathbf{R}_1^{-\frac{1}{2}} \mathbf{H}_1 \mathbf{X}_1^{\text{fore}},\tag{41d}$$

where w is now a weight vector in  $\mathbb{R}^{N_e}$ . The ensemble-based cost function is then written as

$$\widetilde{\mathcal{J}}(\boldsymbol{w}) = \frac{1}{2} \| \hat{\boldsymbol{x}}_{1}^{\text{fore}} - \mathbf{X}_{1}^{\text{fore}} \boldsymbol{w} - \hat{\boldsymbol{x}}_{1}^{\text{fore}} \|_{\mathbf{P}_{1}^{\text{fore}}}^{2} + \frac{1}{2} \| \boldsymbol{y}_{1} - \mathbf{H}_{1} \hat{\boldsymbol{x}}_{1}^{\text{fore}} - \mathbf{H}_{1} \mathbf{X}_{1}^{\text{fore}} \boldsymbol{w} \|_{\mathbf{R}_{1}}^{2}$$

$$(42a)$$

$$= \frac{1}{2}(N_e - 1) \| \boldsymbol{w} \|^2 + \frac{1}{2} \| \hat{\boldsymbol{\delta}}_1 - \mathbf{S}_1 \boldsymbol{w} \|^2.$$
 (42b)

Define  $\hat{\boldsymbol{w}}$  to be the minimizer of the cost function in Eq. (42). Hunt et al. (2007) demonstrate that, up to a gauge transformation,  $\hat{\boldsymbol{w}}$  yields the minimizer of the state-space cost function, Eq. (22), when the estimate is restricted to the ensemble span. Equation Let  $\tilde{\Xi}_{\tilde{\mathcal{J}}}$  denote the Hessian of the ensemble-based cost function in Eq. (42); this equation is quadratic in  $\boldsymbol{w}$  and can be solved similarly to Eq. (27) to render

$$\hat{\boldsymbol{w}} := \mathbf{0} - \widetilde{\boldsymbol{\Xi}}_{\widetilde{\mathcal{T}}}^{-1} \nabla \widetilde{\mathcal{T}}|_{\boldsymbol{w} = \mathbf{0}},\tag{43a}$$

$$\mathbf{T} := \widetilde{\mathbf{\Xi}}_{\widetilde{\mathcal{J}}}^{-\frac{1}{2}},\tag{43b}$$

$$\mathbf{P}_{1}^{\text{filt}} = \left(\mathbf{X}_{1}^{\text{fore}}\mathbf{T}\right) \left(\mathbf{X}_{1}^{\text{fore}}\mathbf{T}\right)^{\top} / (N_{e} - 1). \tag{43c}$$

The ensemble transform Kalman filter (ETKF) equations are then given by

305

$$\mathbf{E}_{1}^{\text{filt}} = \hat{\boldsymbol{x}}_{1}^{\text{fore}} \mathbf{1}^{\top} + \mathbf{X}_{1}^{\text{fore}} \left( \hat{\boldsymbol{w}} \mathbf{1}^{\top} + \sqrt{N_{e} - 1} \mathbf{T} \mathbf{U} \right)$$
(44)

where  $\mathbf{U} \in \mathbb{R}^{N_e \times N_e}$  can be any mean-preserving, orthogonal transformation, i.e.,  $\mathbf{U}\mathbf{1} = \mathbf{1}$ . The simple choice of  $\mathbf{U} := \mathbf{I}_{N_e}$  is sufficient, but it has been demonstrated that choosing a random, mean-preserving orthogonal transformation at each analysis as above can improve the stability of the ETKF, reducing the collapse of the variances to a few modes in the empirical covariance estimate (Sakov and Oke, 2008b). We remark that Eq. (44) can be written equivalently as a single right ensemble linear transformation,

$$\mathbf{E}_{1}^{\mathrm{filt}} = \mathbf{E}_{1}^{\mathrm{fore}} \mathbf{\Psi}_{1},\tag{45a}$$

315 
$$\mathbf{\Psi}_1 := \mathbf{1}\mathbf{1}^\top/N_e + \left(\mathbf{I}_{N_e} - \mathbf{1}\mathbf{1}^\top/N_e\right) \left(\hat{\boldsymbol{w}}\mathbf{1}^\top + \sqrt{N_e - 1}\mathbf{T}\mathbf{U}\right). \tag{45b}$$

The compact update notation in Eq. (45) is used to simplify analysis.

If the observation operator  $\mathcal{H}_1$  is actually nonlinear, then the ETKF typically uses the following approximation to the quadratic cost function,

$$\mathbf{Y}_1 := \mathcal{H}_1\left(\mathbf{E}_1^{\text{fore}}\right),\tag{46a}$$

320 
$$\hat{y}_1 := \mathbf{Y}_1 \mathbf{1}/N_e$$
, (46b)

$$\mathbf{S}_1 := \mathbf{R}_1^{-\frac{1}{2}} \mathbf{Y}_1 - \hat{\boldsymbol{y}}_1 \mathbf{1}^\top, \tag{46c}$$

where term (46a) refers to the action of the observation operator being applied column-wise. Substituting the definitions in Eq. (46) for the definitions in Eq. (41) gives the standard nonlinear analysis in the ETKF. Note that this framework extends to a fully iterative analysis of nonlinear observation operators, discussed in Section 4.1. Multiplicative covariance inflation is often

used in the ETKF to handle the systematic underestimation of the forecast and filter covariance due to the sample error implied by a finite-size ensemble and nonlinearity of the forecast model  $\mathcal{M}_1$  (Raanes et al., 2019a).

The standard ETKF cycle is summarized in Algorithm 5. This algorithm is broken into the sub-routines in Algorithms 1 - 4 which are re-used throughout our analysis , which to emphasize the commonality and the differences of the studied smoother schemes. The filter analysis described above can be extended in several different ways when producing a smoother analysis on a DAW including lagged, past states, depending in part on whether it is formulated as a marginal or a joint smoother (Cosme et al., 2012). The way in which this analysis is extended, utilizing a retrospective re-analysis or a 4D-MAP-4D cost function, differentiates the EnKS from the IEnKS, and highlights the ways in which the SIEnKS differs from these other schemes.

#### 3.2 The fixed-lag EnKS

330

345

The (right-transform) fixed-lag EnKS extends the filter analysis in the ETKF over the smoothing DAW by sequentially reanalyzing past states with future observations. This analysis is performed retrospectively in the sense that the filter cycle of the ETKF is left unchanged, while an additional inner-loop smoother loop of the DA cycle performs an update on the estimated lagged state ensembles within the DAW, stored in memory. Assume  $S = 1 \le L$ , the EnKS estimates the joint posterior density  $p(x_{L:1}|y_{L:1})$  recursively, given the joint posterior estimate over the last DAW  $p(x_{L-1:0}|y_{L-1:0})$ . We begin by considering the filter problem as in Eq. (20).

Given  $p(x_{L-1:0}, y_{L-1:0})$ , we write the filter density up to proportionality

$$p(\mathbf{x}_L|\mathbf{y}_{L:0}) \propto p(\mathbf{y}_L|\mathbf{x}_L, \mathbf{y}_{L-1:0})p(\mathbf{x}_L, \mathbf{y}_{L-1:0})$$
 (47a)

$$\propto \underbrace{p(\boldsymbol{y}_{L}|\boldsymbol{x}_{L})}_{(i)} \underbrace{\int p(\boldsymbol{x}_{L}|\boldsymbol{x}_{L-1})p(\boldsymbol{x}_{L-1:0}|\boldsymbol{y}_{L-1:0})\mathrm{d}\boldsymbol{x}_{L-1:0}}_{(ii)},\tag{47b}$$

as the product of (i) the likelihood of the observation  $y_L$  given  $x_L$ ; and (ii) the forecast for  $x_L$  using the transition kernel on the last joint posterior estimate, marginalizing out  $x_{L-1:0}$ . Recalling that  $p(x_L|y_{L:1}) \propto p(x_L|y_{L:0})$ , this provides a means to sample the filter marginal of the desired joint posterior. The usual ETKF filter analysis is performed to sample the filter distribution at time  $t_L$ , yet, to complete the smoothing cycle, the scheme must sample the joint posterior density  $p(x_{L:1}, y_{L:1})$ .

Consider that the marginal smoother density is proportional to

$$p(\mathbf{x}_{L-1}|\mathbf{y}_{L:0}) \propto p(\mathbf{y}_{L}|\mathbf{x}_{L-1},\mathbf{y}_{L-1:0})p(\mathbf{x}_{L-1},\mathbf{y}_{L-1:0})$$
 (48a)

$$\propto \underbrace{p(\boldsymbol{y}_{L}|\boldsymbol{x}_{L-1})}_{(i)} \underbrace{p(\boldsymbol{x}_{L-1}|\boldsymbol{y}_{L-1:0})}_{(ii)},\tag{48b}$$

where: (i) is the likelihood of the observation  $y_L$  given the past state  $x_{L-1}$ ; (ii) is the marginal density for  $x_{L-1}$  from the last joint posterior.

Assume now the perfect, linear-Gaussian model – the corresponding Bayesian MAP cost function is given as

$$\mathcal{J}(\boldsymbol{x}_{L-1}) = \frac{1}{2} \| \boldsymbol{x}_{L-1} - \overline{\boldsymbol{x}}_{L-1|L-1}^{\text{smth}} \|_{\mathbf{B}_{L-1|L-1}^{\text{smth}}}^2 + \frac{1}{2} \| \boldsymbol{y}_L - \mathbf{H}_L \mathbf{M}_L \boldsymbol{x}_{L-1} \|_{\mathbf{R}_L}^2$$
(49)

where  $\overline{x}_{L-1|L-1}^{\text{smth}}$  and  $\mathbf{B}_{L-1|L-1}^{\text{smth}}$  are the mean and covariance of the marginal smoother density  $p(\boldsymbol{x}_{L-1}|\boldsymbol{y}_{L-1:0})$ . Take the matrix decomposition

$$\mathbf{B}_{L-1|L-1}^{\text{smth}} = \boldsymbol{\Sigma}_{L-1|L-1}^{\text{smth}} \left(\boldsymbol{\Sigma}_{L-1|L-1}^{\text{smth}}\right)^{\top},\tag{50}$$

and write  $m{x}_{L-1} = \overline{m{x}}_{L-1|L-1}^{\mathrm{smth}} + m{\Sigma}_{L-1|L-1}^{\mathrm{smth}} m{w}$ , rendering the cost function as

$$\mathcal{J}(\boldsymbol{w}) = \frac{1}{2} \| \boldsymbol{w} \|^2 + \frac{1}{2} \| \boldsymbol{y}_L - \mathbf{H}_L \mathbf{M}_L (\overline{\boldsymbol{x}}_{L-1|L-1}^{\text{smth}} + \boldsymbol{\Sigma}_{L-1|L-1}^{\text{smth}} \boldsymbol{w}) \|_{\mathbf{R}_L}^2$$
(51a)

$$= \frac{1}{2} \| \boldsymbol{w} \|^2 + \frac{1}{2} \| \boldsymbol{y}_L - \mathbf{H}_L \overline{\boldsymbol{x}}_L^{\text{fore}} - \mathbf{H}_L \boldsymbol{\Sigma}_L^{\text{fore}} \boldsymbol{w} \|_{\mathbf{R}_L}^2$$
(51b)

$$= \frac{1}{2} \| \mathbf{w} \|^2 + \frac{1}{2} \| \overline{\delta}_L - \mathbf{\Gamma}_L \mathbf{w} \|^2.$$
 (51c)

Let  $\overline{w}$  now denote the minimizer of Eq. (51). It is important to recognize that for

$$\boldsymbol{x}_L := \mathbf{M}_L \left( \overline{\boldsymbol{x}}_{L-1|L-1}^{\mathrm{smth}} + \boldsymbol{\Sigma}_{L-1|L-1}^{\mathrm{smth}} \boldsymbol{w} \right) \tag{52}$$

$$= \overline{x}_L^{\text{fore}} + \Sigma_L^{\text{fore}} w, \tag{53}$$

such that the optimal weight vector for the smoothing problem  $\overline{w}$  is also the optimal weight vector for the filter problem.

365 The ensemble-based approximation,

360

370

$$x_{L-1} = \hat{x}_{L-1|L-1}^{\text{smth}} + \mathbf{X}_{L-1|L-1}^{\text{smth}} w,$$
 (54a)

$$\widetilde{\mathcal{J}}(\boldsymbol{w}) = \frac{1}{2}(N_e - 1) \| \boldsymbol{w} \|^2 + \frac{1}{2} \| \hat{\boldsymbol{\delta}}_L - \mathbf{S}_L \boldsymbol{w} \|^2,$$
(54b)

to the exact smoother cost function in Eq. (51) yields the retrospective analysis of the EnKS as

$$\hat{\boldsymbol{w}} := \mathbf{0} - \widetilde{\Xi}_{\widetilde{\mathcal{J}}}^{-1} \nabla \widetilde{\mathcal{J}}|_{\boldsymbol{w} = \mathbf{0}}, \tag{55a}$$

$$\mathbf{T} := \widetilde{\mathbf{\Xi}}_{\widetilde{\mathcal{J}}}^{-\frac{1}{2}},\tag{55b}$$

$$\mathbf{E}_{L-1|L}^{\text{smth}} = \hat{\boldsymbol{x}}_{L-1|L-1}^{\text{smth}} \mathbf{1}^{\top} + \mathbf{X}_{L-1|L-1}^{\text{smth}} \left( \hat{\boldsymbol{w}} \mathbf{1}^{\top} + \sqrt{N_e - 1} \mathbf{T} \mathbf{U} \right),$$

$$\equiv \mathbf{E}_{L-1|L-1}^{\text{smth}} \boldsymbol{\Psi}_{L}.$$
(55c)

The above equations can be generalized generalize for arbitrary indices k|L over the DAW, providing the complete description of the inner-loop, completely describing the smoother loop between each filter cycle of the EnKS. After each a new observation is assimilated with the ETKF analysis step, a smoother inner-loop makes a backward-loop makes a backwards pass over the DAW applying the transform and the weights of the ETKF filter update to each past ensemble state state ensemble stored in memory. This analysis is easily generalized generalizes to the case where there is a shift of the DAW with S > 1, though the EnKS does not process observations asynchronously by default. This means that—i.e., the ETKF filter steps, and the subsequent retrospective re-analysis, must be is performed in sequence over the observations, ordered in time, rather than making a global analysis over  $y_{L:L-S+1}$ . A standard form of the EnKS is summarized in Algorithm 6, utilizing the sub-routines in Algorithms 1 - 4.

A schematic of the EnKS cycle for a lag of L=4 and a shift of S=1 is pictured in Fig. 2. Time moves forward forwards from left to right in the horizontal axis with a step size of  $\Delta t$ . At each analysis time, the ensemble forecast from the last filter density is combined with the observation to produce the ensemble transform update update transform  $\Psi_L$ . This transform is then utilized to produce the posterior estimate for all lagged ensemble states state ensembles, conditioned on the new observation. The information in the posterior estimate thus flows in reverse time to the lagged states stored in memory, but the information flow is unidirectional in this scheme. It is understood then that re-initializing the improved posterior estimate for the lagged states in the dynamical model does not improve the filter estimate in the perfect, linear-Gaussian configuration. Indeed, define the product of the ensemble transforms

$$\mathbf{390} \quad \Psi_{k:l} := \Psi_k \cdots \Psi_l. \tag{56}$$

Then, for arbitrary  $1 \le k \le l \le L$ ,

385

405

410

$$\mathbf{M}_{l:k}\mathbf{E}_{k-1|k-1}^{\text{smth}}\mathbf{\Psi}_{k:l} = \mathbf{M}_{l:k}\mathbf{E}_{k-1|l}^{\text{smth}}$$
(57a)

$$=\mathbf{E}_{l|k-1}^{\mathrm{fore}}\mathbf{\Psi}_{k:l}\tag{57b}$$

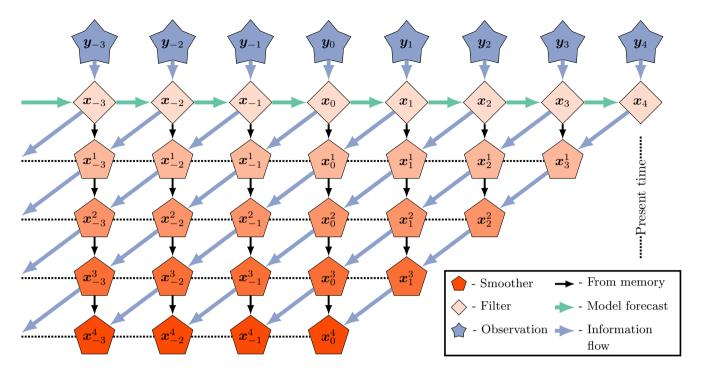
$$=\mathbf{E}_{l|l}^{\mathrm{smth}}.$$

This demonstrates that conditioning on the information from the observation is covariant with the dynamics. Raanes (2016) demonstrates the equivalence of the EnKS and the Rauch-Tung-Striebel (RTS) smoother where this property of perfect, linear-Gaussian models is well understood. In the RTS formulation of the retrospective re-analysis, the conditional estimate reduces to the map of the current filter estimate under the reverse time model  $\mathbf{M}_k^{-1}$  (Jazwinski, 1970, see example 7.8, chapter 7). Note, however, that both of the EnKS and ensemble RTS smoothers produce their retrospective re-analyses via a recursive ensemble transform, without the need to make backward backwards model simulations.

The covariance of conditioning on observations and the model dynamics does not hold, however, either in the case of nonlinear dynamics or model error. Re-initializing the DA cycle in a perfect, nonlinear model with the conditional ensemble estimate  $\mathbf{E}_{0|L}^{\text{smth}}$  can dramatically improve the accuracy of the subsequent forecast and filter statistics. Particularly, this exploits the missmatch in perfect, nonlinear dynamics between  $\mathcal{M}_{L:1}\left(\mathbf{E}_{0|L}^{\text{smth}}\right) \neq \mathbf{E}_{L}^{\text{filt}}$ . Chaotic dynamics generates additional information about the initial value problem in the sense that initial conditions nearby to each other are distinguished by their subsequent evolution and divergence due to dynamical instability. Re-initializing the model forecast with the smoothed prior estimate brings new information into the forecast for states in the next DAW. This improvement in the accuracy of the ensemble statistics has been exploited to a great extent by utilizing the 4D-MAP-4D ensemble cost function (Hunt et al., 2004). Particularly, the filter MAP-cost function can be extended over multiple observations simultaneously, and in terms of lagged states directly. This alternative approach to extending the filter MAP-analysis to the smoother MAP-analysis is discussed in the following.

#### 3.3 The Gauss-Newton, fixed-lag IEnKS

The following is an up-to-date reformulation formulation of the Gauss-Newton IEnKS of Bocquet and Sakov (2013, 2014), and its derivations. Instead of considering the marginal smoother problem, now consider the joint posterior density directly



**Figure 2.** Lag= 4, shift= 1 EnKS. Observations are assimilated sequentially via the filter cost function and a retrospective re-analysis is applied to all ensemble states within the lag window stored in memory. Adapted from Asch et al. (2016).

and for a general shift S. For a general shift, the The last posterior density is written as  $p(\boldsymbol{x}_{L-S:1-S}|\boldsymbol{y}_{L-S:1-S})$ . Using the independence of observation errors and the Markov assumption recursively,

$$p(\boldsymbol{x}_{L:1}|\boldsymbol{y}_{L:1-S}) \propto \int d\boldsymbol{x}_0 \left[ \prod_{k=L-S+1}^L p(\boldsymbol{y}_k|\boldsymbol{x}_k) p(\boldsymbol{x}_k|\boldsymbol{x}_{k-1}) \right] \left[ \prod_{k=1}^{L-S} p(\boldsymbol{x}_k|\boldsymbol{x}_{k-1}) \right] p(\boldsymbol{x}_0|\boldsymbol{y}_{L-S:1-S}).$$
(58)

Additionally, using the perfect model assumption,

$$p(\boldsymbol{x}_{k}|\boldsymbol{x}_{k-1}) = \delta\left\{\boldsymbol{x}_{k} - \mathcal{M}_{k}\left(\boldsymbol{x}_{k-1}\right)\right\}$$
(59)

for every k. Therefore,

420 
$$p(\boldsymbol{x}_{L:1}|\boldsymbol{y}_{L:1-S}) \propto \int d\boldsymbol{x}_{0} \underbrace{p(\boldsymbol{x}_{0}|\boldsymbol{y}_{L-S:1-S})}_{(i)} \underbrace{\left[\prod_{k=L-S+1}^{L} p(\boldsymbol{y}_{k}|\boldsymbol{x}_{k})\right]}_{(ii)} \underbrace{\left[\prod_{k=1}^{L} \delta\left\{\boldsymbol{x}_{k} - \mathcal{M}_{k}\left(\boldsymbol{x}_{k-1}\right)\right\}\right]}_{(iii)}$$
 (60)

where term (i) in Eq. (60) represents the marginal smoother density for  $x_{0|L-S}$  over the last DAW; term (ii) represents the joint likelihood of the observations given the model state; and term (iii) represents the free forecast of the smoother estimate for  $x_{0|L-S}$ . Noting that  $p(x_{L:1}|y_{L:1}) \propto p(x_{L:1}|y_{L:1-S})$ , this provides a recursive form to sample the joint posterior density.

Under the perfect, linear-Gaussian model assumption, the above derivation leads to the following exact 4D-MAP 4D cost function

$$\mathcal{J}(\boldsymbol{x}_0) := \frac{1}{2} \| \boldsymbol{x}_0 - \overline{\boldsymbol{x}}_{0|L-S}^{\text{smth}} \|_{\mathbf{B}_{0|L-S}^{\text{smth}}}^2 + \frac{1}{2} \sum_{k=L-S+1}^{L} \| \boldsymbol{y}_k - \mathbf{H}_k \mathbf{M}_{k:1} \boldsymbol{x}_0 \|_{\mathbf{R}_k}^2.$$
(61)

The ensemble-based approximation, using notations as in Eq. (41), yields

$$\boldsymbol{x}_0 := \hat{\boldsymbol{x}}_{0|L-S}^{\mathrm{smth}} + \mathbf{X}_{0|L-S}^{\mathrm{smth}} \boldsymbol{w},$$
 (62a)

$$\widetilde{\mathcal{J}}(\boldsymbol{w}) := \frac{1}{2} (N_e - 1) \| \boldsymbol{w} \|^2 + \frac{1}{2} \sum_{k=L-S+1}^{L} \| \hat{\boldsymbol{\delta}}_k - \mathbf{S}_k \boldsymbol{w} \|^2.$$
(62b)

Notice that Eq. (62b) is quadratic in w; therefore, for the perfect, linear-Gaussian model, one can perform a global analysis at once over all new observations in the DAW at once.

The gradient and the Hessian of the ensemble-based 4D-MAP 4D cost function are given as

$$\nabla \widetilde{\mathcal{J}} := (N_e - 1)\boldsymbol{w} - \sum_{k=L-S+1}^{L} \mathbf{S}_k^{\top} \left( \hat{\boldsymbol{\delta}}_k - \mathbf{S}_k \boldsymbol{w} \right), \tag{63a}$$

$$\widetilde{\mathbf{\Xi}}_{\widetilde{\mathcal{J}}} := (N_e - 1)\mathbf{I}_{N_e} + \sum_{k=L-S+1}^{L} \mathbf{S}_k^{\top} \mathbf{S}_k, \tag{63b}$$

435 so that evaluating at w = 0, the minimizer  $\hat{w}$  is again given by a single iteration of Newton's descent

$$\hat{\boldsymbol{w}} := \mathbf{0} - \widetilde{\boldsymbol{\Xi}}_{\widetilde{\mathcal{J}}} \nabla \widetilde{\mathcal{J}}|_{\boldsymbol{w} = \boldsymbol{0}}. \tag{64}$$

Define the covariance transform again as  $\mathbf{T} := \widetilde{\mathbf{H}}_{\widetilde{\mathcal{J}}}^{-\frac{1}{2}} \mathbf{T} := \widetilde{\mathbf{Z}}_{\widetilde{\mathcal{J}}}^{-\frac{1}{2}}$ . We denote the right ensemble transform corresponding to the  $\mathbf{4D\text{-}MAP} \not = \mathbf{4D}$  analysis  $\mathbf{\Psi}_{L-S+1:L}^{4D}$  to distinguish from the product of the sequential filter transforms  $\mathbf{\Psi}_{L-S+1:L}$ . The global analyses are defined such that

$$\mathbf{\Psi}_{L-S+1:L}^{\text{4D}} := \left\{ \mathbf{1} \mathbf{1}^{\top} / N_e + \left( \mathbf{I}_{N_e} - \mathbf{1} \mathbf{1}^{\top} / N_e \right) \left( \hat{\boldsymbol{w}} \mathbf{1}^{\top} + \sqrt{N_e - 1} \mathbf{T} \mathbf{U} \right) \right\}, \tag{65a}$$

$$\mathbf{E}_{0|L}^{\text{smth}} = \mathbf{E}_{0|L-S}^{\text{smth}} \mathbf{\Psi}_{L-S+1:L}^{\text{4D}},\tag{65b}$$

where U is any mean-preserving, orthogonal matrix.

In the perfect, linear-Gaussian model, this formulation of the IEnKS is actually equivalent to the 4D-EnKF of Hunt et al. (2004); Fertig et al. (2007); and Harlim and Hunt (2007). The above scheme produces a global analysis of all observations within the DAW, even asynchronously from the standard filter cycle (Sakov et al., 2010). Particularly, one can generate One generates a free ensemble forecast with initial conditions drawn iid as  $p(x_0|y_{L-S:1-S})$ ; subsequently, and all data available within the DAW is used to estimate the update to the initial ensemble. The perfect model assumption means that the updated initial ensemble  $\mathbf{E}_{0|L}^{\mathrm{smth}}$  can then be used to temporally interpolate the joint posterior estimate over the entire DAW from the marginal sample, i.e., for any  $0 < k \le L$ 

450 
$$\mathbf{M}_{k:1} \mathbf{E}_{0|L-S}^{\text{smth}} \mathbf{\Psi}_{L-S+1:L}^{\text{4D}} \equiv \mathbf{E}_{k|L}^{\text{smth}}$$
 (66)

When  $\mathcal{M}_k$  and  $\mathcal{H}_k$  are nonlinear, the IEnKS formulation is extended with additional iterations of Newton's descent as in Eq. (32) in order to iteratively optimize the update weights. Specifically, the gradient is given by

$$\nabla \widetilde{\mathcal{J}} := (N_e - 1) \boldsymbol{w} - \sum_{k=L-S+1}^{L} \widetilde{\mathbf{Y}}_k^{\top} \mathbf{R}_k^{-1} \left[ \boldsymbol{y}_k - \mathcal{H}_k \circ \mathcal{M}_{k:1} \left( \hat{\boldsymbol{x}}_{0|L-S}^{\text{smth}} + \mathbf{X}_{0|L-S}^{\text{smth}} \boldsymbol{w} \right) \right], \tag{67}$$

where  $\widetilde{\mathbf{Y}}_k$  represents a directional derivative of the observation and state models with respect to the ensemble perturbations at the ensemble mean,

$$\widetilde{\mathbf{Y}}_{k} := \nabla|_{\hat{\boldsymbol{x}}_{0|L-S}^{\text{smth}}}[\mathcal{H}_{k} \circ \mathcal{M}_{k:1}] \mathbf{X}_{0|L-S}^{\text{smth}}; \tag{68}$$

this describes the sensitivities of the cost function with respect to the ensemble perturbations, mapped to the observation space. When the dynamics are weakly nonlinear, the ensemble perturbations of the EnKS and IEnKS are known to closely align with the span of the backward Lyapunov vectors of the nonlinear model along the true state trajectory (Bocquet and Carrassi, 2017); under these conditions, Eq. (68) can be interpreted as a directional derivative with respect to the forecast error growth along the dynamical instabilities of the nonlinear model, see ? Carrassi et al. (2022) and references therein.

460

465

In order to avoid an explicit computation of the tangent-linear tangent linear model and the adjoint as in 4D-VAR, Sakov et al. (2012) and Bocquet and Sakov (2012) proposed two formulations to approximate the tangent-linear tangent linear propagation of the ensemble perturbations. The "bundle" scheme makes an explicit approximation of finite differences in the observation space where, for an arbitrary ensemble, they define the approximate linearization

$$\mathbf{Y}_{k} := \frac{1}{\epsilon} \mathcal{H}_{k} \circ \mathcal{M}_{k:1} \left( \mathbf{x}_{0} \mathbf{1}^{\top} + \epsilon \mathbf{X}_{0} \right) \left( \mathbf{I}_{N_{e}} - \mathbf{1} \mathbf{1}^{\top} / N_{e} \right), \tag{69}$$

for a small constant  $\epsilon$ . Alternatively the "transform" version provides a different approximation of the variational analysis, using the covariance transform T and its inverse as a pre- / post-conditioning of the perturbations used in the sensitivies approximation. The transform variant of the IEnKS is in some cases more numerically efficient than the bundle version, requiring fewer ensemble simulations, and it is explicitly related to the ETKF / EnKS /  $\frac{4D\text{-ETKF-4D-EnKF}}{4D\text{-EnKF}}$  formalism presented thus far. For these reasons, the transform approximation is used as a basis of comparison with the other schemes in this work.

For the IEnKS transform variant, the following ensemble-based approximations are re-defined in each Newton iteration

$$\mathbf{Y}_{k} := \mathcal{H}_{k}\left(\mathbf{E}_{k}\right),\tag{70a}$$

$$\hat{\boldsymbol{y}}_k := \mathbf{Y}_k \mathbf{1}/N_e, \tag{70b}$$

475 
$$\mathbf{S}_k := \mathbf{R}_k^{-\frac{1}{2}} \left( \mathbf{Y}_k - \hat{\boldsymbol{y}}_k \mathbf{1}^\top \right) \mathbf{T}^{-1},$$
 (70c)

$$\hat{\boldsymbol{\delta}} := \mathbf{R}_k^{-\frac{1}{2}} \left( \boldsymbol{y}_k - \hat{\boldsymbol{y}}_k \right), \tag{70d}$$

where the first covariance transform is defined as  $\mathbf{T} := \mathbf{I}_{N_e}$ , the gradient and Hessian are computed as in Eq. (63) from the above and where the covariance transform is re-defined in terms of the Hessian,  $\mathbf{T} := \widetilde{\mathbf{H}}_{\widetilde{\mathcal{J}}}^{-\frac{1}{2}} \mathbf{T} := \widetilde{\mathbf{Z}}_{\widetilde{\mathcal{J}}}^{-\frac{1}{2}}$ , at the end of each iteration. With these definitions, the first iteration of the IEnKS transform variant corresponds to the solution of the nonlinear

480 4D-ETKF4D-EnKF, but subsequent iterates are initialized by pre-conditioning the initial ensemble perturbations via the update T and post-conditioning the sensitivities by the inverse transform  $T^{-1}$ .

A revised and simplified An updated form of the Gauss-Newton IEnKS, transform variant is presented for the first time in Algorithm 7. Note that, while Algorithm 7 does not explicitly reference the sub-routine in Algorithm 1, many of the same steps are used in the inner-loop of the IEnKS when computing the sensitivities. It is important to notice that, for S > 1, the IEnKS only requires a single computation of the square root inverse of the Hessian of the 4D-MAP-4D cost function, per iteration of the optimization, to process all observations in the DAW. On the other hand, the EnKS processes these observations sequentially, requiring S total square root inverse calculations of the Hessian, corresponding to each of the sequential filter cost functions.

The IEnKS is computationally constrained by the fact that each iteration of the descent requires L total ensemble simulations in the dynamical state model  $\mathcal{M}_k$ . One can minimize this expense by using a single iteration of the IEnKS equations, which is what is denoted the "linearized" IEnKS (Lin-IEnKS) (Bocquet and Sakov, 2014) by Bocquet and Sakov (2014). When the overall DA cycle is nonlinear, but only weakly nonlinear, this single iteration of the IEnKS algorithm can produce a dramatic improvement in the forecast accuracy versus the forecast / filter cycle of the EnKS. However, the overall nonlinearity of the DA cycle may be strongly influenced by other factors than the model forecast  $\mathcal{M}_k$  itself. As as simple example, we may consider the case in which  $\mathcal{H}_k$  is nonlinear yet  $\mathcal{M}_k \equiv \mathbf{M}_k$  for all k. In this setting, it may be more numerically efficient to iterate upon the 3D filter cost function rather than the full 4D-MAP cost function, which uses 4D cost function which requires simulations of the dynamical state model. Combining: (i) the filter step and retrospective re-analysis of the EnKS; and (ii) the single iteration of the ensemble simulation over the DAW as in the 4D-ETKF/Lin-IEnKS; we obtain an estimation scheme that sequentially solves nonlinear filter cost functions in the current DAW, while making an improved forecast in the next by transmitting the retrospective analyses through the dynamics via the updated initial ensemble. This single-iteration ensemble transform Kalman smoother (SIEnKS) is formalized in the following section.

#### 3.4 The fixed-lag SIEnKS

#### 3.4.1 Algorithm

485

495

500

505

Recall that, from Eq. (57), conditioning the ensemble with the right transform  $\Psi_k$  is covariant with the dynamics. In a perfect, linear-Gaussian model, we can therefore estimate the joint posterior over the DAW via the model propagation of the marginal for  $x_{0|L}^{\rm smth}$  as in the IEnKS, but using the EnKS retrospective re-analysis to generate the initial condition. For arbitrary  $1 \le S \le L$ , define each of the right transforms  $\{\Psi_k\}_{k=L-S+1}^L$  as in the sequential filter analysis of the ETKF with Eq. (45). Rather than storing the ensemble matrix in memory for each time  $t_k$  in the DAW, we instead store  $\mathbf{E}_{0|L-S}^{\rm smth}$  and  $\mathbf{E}_{L-S|L-S}^{\rm smth}$  to begin a DA cycle. Observations within the DAW are sequentially assimilated via the 3D filter cycle initialized with  $\mathbf{E}_{L-S|L-S}^{\rm smth}$ , and a marginal retrospective smoother analysis is performed sequentially on  $\mathbf{E}_{0|L-S}^{\rm smth}$  sequentially with these with these filter

transforms. The joint posterior is estimate is then interpolated over the DAW for any  $1 \le k \le L$  via the model dynamics as

$$\mathbf{E}_{0|L}^{\text{smth}} = \mathbf{E}_{0|L-S}^{\text{smth}} \mathbf{\Psi}_{L-S+1:L},\tag{71a}$$

$$\mathbf{E}_{k|L}^{\mathrm{smth}} := \mathcal{M}_{k:1} \left( \mathbf{E}_{0|L}^{\mathrm{smth}} \right). \tag{71b}$$

Notice that, for S = 1, the product of the 3D, filter ensemble transforms reduces to the 4D transform, i.e.,

515 
$$\Psi_{L-S+1:L} \equiv \Psi_{L-S+1:L}^{\text{4D}} \equiv \Psi_L,$$
 (72)

so that in the perfect, linear-Gaussian model with S=1 the SIEnKS and the Lin-IEnKS coincide. The SIEnKS and the Lin-IEnKS have very different treatments of nonlinearity in the DA cycle, but even in the perfect, linear-Gaussian model, a shift S>1 distinguishes these algorithmsthe 4D approach of the Lin-IEnKS and the hybrid 3D / 4D approach of the SIEnKS. A schematic of the SIEnKS cycle for a lag of L=4 and a shift of S=2 is pictured in Fig. 3. This demonstrates how the sequential analysis of the filter cost function and sequential, retrospective, 3D filter analysis and retrospective smoother reanalysis for each incoming observation differs from the global analysis of, 4D analysis of all observations in the (Lin-)IEnKS. A generic form of the SIEnKS is summarized in Algorithm 8, utilizing the sub-routines in Algorithms 1 - 4. Note that the version presented in Algorithm 8 is used to emphasize the commonality with the EnKS filter cycle. However, an equivalent outer-loop can be implemented to initialize implementation initializes each cycle with  $\mathbf{E}_{0|L-S}^{\rm smth}$  alone, similar to the IEnKS. Such an outer-loop a design is utilized when we derive the SIEnKS MDA scheme in Algorithm 12 from the IEnKS MDA scheme in Algorithm 13.

#### 3.4.2 Comparison with other schemes

520

525

530

535

540

Other well-known DA schemes combining a retrospective re-analysis and re-initialization of the ensemble forecast include the Running In Place (RIP) smoother of Kalnay and Yang (2010) and the One Step Ahead (OSA) smoother of Desbouvries et al. (2011) and Ait-El-Equih and Hoteit (2022). The RIP smoother iterates over the ensemble simulation and filter cost function, both, in order to apply a retrospective re-analysis to the first prior with a lag and shift of L = S = 1. The RIP smoother is similarly proposed as an outer-loop optimization of the EnKS in order designed to spin up the LETKF from a "cold start" of a forecast model and DA cycle (Yang et al., 2013). However, the RIP optimizes a different style cost function than the S/Lin-/IEnKS family of smoothers. The stopping criterion for RIP is formulated in terms of the mean-square distance between the ensemble forecast and the observation, potentially leading to an over-fitting to the observation. The OSA smoother is also proposed as an outer-loop optimization of the DA cycle, and integrates an EnKF framework, including for a two-stage, iterative optimization of dynamical forecast model parameters within the DA cycle (Gharamti et al., 2015; Ait-El-Equih et al., 2016; Raboudi et al., 2018). The OSA smoother uses a single iteration and a lag and shift of L = S = 1, making a filter analysis of the incoming observation and a retrospective re-analysis of the prior. However, the OSA smoother differs from the SIEnKS in using an additional filter analysis while interpolating the joint posterior estimate over the DAW, accounting for model error in the simulation of  $\mathcal{M}_1\left(\mathbf{E}_{0|1}^{\mathrm{smth}}\right)$ . Without model error, the second filter analysis in the OSA smoother simulation is eliminated from the estimation scheme. Therefore, with an ETKF style filter analysis, a single iteration of the ensemble over the DAW,

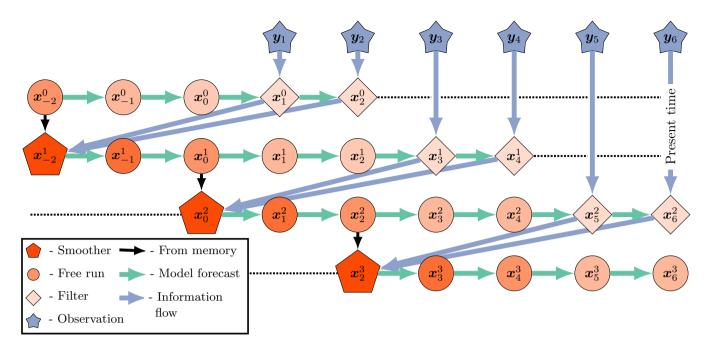


Figure 3. Lag= 4, shift= 2 SIEnKS diagram. An initial condition from the last smoothing cycle initializes a forecast simulation over the current DAW of L=4 states. New observations entering the DAW are assimilated sequentially via the filter cost function. After each filter analysis, a retrospective re-analysis is applied to the initial ensemble. At the end of the DAW, and this after sequentially processing all observations, the re-analyzed initial condition is evolved via the model S analysis times forward to begin the next cycle.

a perfect sumption perfect, linear-Gaussian model and a lag of L = S = 1, the SIEnKS, RIP and OSA smoothers all coincide.

The rationale of for the SIEnKS is to focus computation on an iterative, ensemble-variational optimization of the nonlinear filter cost function in DA cycles for which computational resources on optimizing the sequence of 3D, filter cost functions for the DAW when the forecast error dynamics are weakly nonlinear, rather than computing the iterative ensemble simulations needed to optimize a 4D cost function. The SIEnKS, in particular, generalizes some of the ideas used in these other DA schemesfor, particularly for perfect models with weakly nonlinear forecast error dynamics, including forthe application of: (i) arbitrary lags  $L \ge 1$  and shifts  $S \le L$  and shifts  $1 \le S \le L$ ; (ii) the an iterative optimization of the nonlinear hyper-parameters for the filter cost function, due to hyper-parameters of the estimation scheme; (iii) multiple data assimilation; and (iv) asynchronous observations in the DA cycle. In order to illustrate the novelty of the SIEnKS, and to motivate its computational cost / prediction accuracy trade off trade-off advantages, we discuss each of these proposed applications topics in the following.

#### 4 Applications of single-iteration smoothing

#### 4.1 Nonlinear observation operators

555

560

565

570

575

580

Just as the IEnKS extends the linear 4D-MAP 4D cost function, the filter cost function Eq. (42) can be extended with Newton iterates in the presence of a nonlinear observation operator. The maximum likelihood ensemble filter (MLEF) of Zupanski (2005) and Zupanski et al. (2008) is an estimator designed to process nonlinear observation operators and can be derived in the common ETKF formalism. Particularly, the algorithm can be granted a bundle and transform variant like the IEnKS (Asch et al., 2016, see section 6.7.2.1) designed to approximate the directional derivative of the nonlinear observation operator with respect to the forecast ensemble perturbations at the forecast mean,

$$\widetilde{\mathbf{Y}}_k := \nabla|_{\widehat{\mathbf{x}}^{\text{fore}}}[\mathcal{H}_k] \mathbf{X}_k^{\text{fore}},\tag{73}$$

used in the nonlinear filter cost function gradient

$$\nabla \widetilde{\mathcal{J}} := (N_e - 1) \boldsymbol{w} - \widetilde{\mathbf{Y}}_k^{\mathsf{T}} \mathbf{R}_k^{-1} \left[ \boldsymbol{y}_k - \mathcal{H}_k \left( \hat{\boldsymbol{x}}_k^{\mathsf{fore}} + \mathbf{X}_k^{\mathsf{fore}} \boldsymbol{w} \right) \right]. \tag{74}$$

When the forecast error dynamics are weakly nonlinear, the MLEF-style nonlinear filter cost function optimization provides a direct extension of the SIEnKSframework. Consider the to the SIEnKS. The transform as defined in the sub-routine in Algorithm 9; this type of filter analysis is interchangeable with the usual ensemble transform in Algorithm 1. In this way, the EnKS and the SIEnKS can each process nonlinear observation operators with an iterative optimization in the filter cost function alone and subsequently apply their retrospective analyses as usual. We refer to the EnKS analysis with MELF transform as the maximum likelihood ensemble smoother (MLES), though we refer to the SIEnKS as usual whether it uses a single iteration or multiple iterations of the solution to the filter cost function. Note that only the transform step needs to be interchanged in Algorithms 6 and 8, so that we do not provide additional pseudo-code.

Consider that for the MLES and the SIEnKS, the number of Hessian square root inverse calculations expands in the number of iterations used in Algorithm 9 to compute the transform for each of the S observations in the DAW. For each iteration of the IEnKS, this again requires only a single square root inverse calculation of the  $\frac{4D-MAP-4D}{2D}$  cost function Hessian. However, even if the forecast error dynamics are weakly nonlinear, optimizing versus the nonlinear observation operator requires L ensemble simulations per each iteration used to optimize the cost function.

#### 4.2 Adaptive inflation and the finite-size formalism

Due to the bias of Kalman-like estimators in nonlinear dynamics, covariance inflation, as in Algorithm 4, is widely used to regularize these schemes. In particular, this can ameliorate the systematic under-estimation of the prediction / posterior uncertainty due to sample error and bias. Empirically tuning the multiplicative inflation coefficient  $\lambda \ge 1$  can be effective in stationary dynamics. However, empirically tuning this parameter can be costly, potentially requiring many model simulations, and the tuned value may not be optimal across time scales in which the dynamical system becomes non-stationary. A variety

techniques are used in practice for adaptive covariance estimation, inflation or augmentation, accounting for these deficiencies of Kalman-like estimators (Tandeo et al., 2020, and references therein).

One alternative to empirically tuning  $\lambda$  is to derive an adaptive multiplicative covariance inflation factor via a hierarchical Bayesian model by including a prior on the background mean and covariance  $p\left(\overline{\boldsymbol{x}}_{1}^{\text{fore}}, \mathbf{B}_{1}^{\text{fore}}\right)$ , as in the finite-size formalism of Bocquet (2011), Bocquet and Sakov (2012) and Bocquet et al. (2015). This formalism seeks to marginalize out over the first two moments of the background, yielding a Gaussian mixture model for the forecast-prior as

$$p\left(\boldsymbol{x}_{1}|\mathbf{E}_{1}^{\text{fore}}\right) = \int d\overline{\boldsymbol{x}}_{1}^{\text{fore}} d\mathbf{B}_{1}^{\text{fore}} p\left(\boldsymbol{x}_{1}|\mathbf{E}_{1}^{\text{fore}}, \overline{\boldsymbol{x}}_{1}^{\text{fore}}, \mathbf{B}_{1}^{\text{fore}}\right) p\left(\overline{\boldsymbol{x}}_{1}^{\text{fore}}, \mathbf{B}_{1}^{\text{fore}}|\mathbf{E}_{1}^{\text{fore}}\right).$$
 (75)

Using Jeffreys' hyperprior for  $\overline{x}_1^{\rm fore}$  and  $B_1^{\rm fore}$ , the ensemble-based filter MAP cost function can be derived as proportional to

$$\widetilde{\mathcal{J}}(\boldsymbol{w}) := \frac{1}{2} \| \boldsymbol{y} - \mathcal{H} \left( \hat{\boldsymbol{x}}_{1}^{\text{fore}} + \mathbf{X}_{1}^{\text{fore}} \boldsymbol{w} \right) \|_{\mathbf{R}_{1}}^{2} + \frac{N_{e}}{2} \log \left( \epsilon_{N_{e}} + \| \boldsymbol{w} \|^{2} \right)$$
(76)

where  $\epsilon_{N_e} := 1 + \frac{1}{N_e}$ . Notice that Eq. (76) is non-quadratic in w regardless of whether  $\mathcal{H}_1$  is linear or nonlinear, such that one can iteratively optimize the solution to the nonlinear filter cost function with a Gauss-Newton approximation of the descent. When accounting for the nonlinearity in the ensemble evolution and the sample error due to small ensemble sizes in perfect models, optimizing the extended cost function in Eq. (76) can be an effective means to regularize the bias of the EnKF. In the presence of significant model error, one may need to extend the finite-size formalism to the variant developed by Raanes et al. (2019a).

Algorithm 10 presents a revised an updated version of the EnKF-N transform calculation of Bocquet et al. (2015); the version presented here is explicitly based on the IEnKS transform approximation of the gradient of the observation operator. The hyper-prior for the background mean and covariance is similarly introduced to the IEnKS and optimized over an extended 4D-MAP 4D cost function. Note that, in the case when  $\mathcal{H}_k \equiv \mathbf{H}_k$  is linear, a dual, scalar optimization can be performed for the filter cost function with less numerical expense. However, there is no similar reduction to the extended 4D-MAP 4D cost function and, in order to emphasize the outer-loop differences while iteratively optimizing the inflation hyper-parameter structural difference between the 4D approach and the sequential approach, we focus on the transform variant analogous to the IEnKS optimization.

Extending the adaptive covariance inflation in the finite-size formalism to either the EnKS or the SIEnKS is simple, requiring that the ensemble transform calculation is interchanged with Algorithm 10 and that the tuned multiplicative inflation step is eliminated. The IEnKS-N transform variant, including adaptive inflation as above, is described in Algorithm 11. Notice that iteratively optimizing the inflation hyper-parameter comes at the additional expense of square root inverse Hessian calculations for the EnKS and the SIEnKS, while the IEnKS also requires L additional ensemble simulations for each iteration.

#### 4.3 Multiple data assimilation

585

595

605

610

When the lag L > 1 is long, temporally interpolating the posterior estimate in the DAW via the nonlinear model solution as in Eq. (71) becomes increasingly nonlinear. In chaotic dynamics, the small simulation errors introduced this way eventually degrade the posterior estimate, and this interpolation becomes unstable for L sufficiently large. Furthermore, for the 4D-MAP

 $\frac{4D}{C}$  cost function, observations only distantly connected with the initial condition at the beginning of the DAW render the cost function increasingly nonlinear, with more local minima that may strongly affect the performance of the optimization. Multiple data assimilation is a commonly used technique, based on statistical tempering (Neal, 1996), designed to relax the nonlinearity of performing the MAP estimate -by artificially inflating the variances of the observation errors with weights and assimilating these observations multiple times. Multiple data assimilation is made consistent with the Bayesian posterior in perfect, linear-Gaussian models by appropriately choosing weights so that, over all times an observation vector is assimilated, all of its associated weights sum to one (Emerick and Reynolds, 2013). Given Gaussian likelihood functions, this implies that the sum of the precision matrices over the multiple assimilation steps equals  $\mathbb{R}^{-1}$ , as with the usual Kalman filter update.

Multiple data assimilation is integrated into the EnRML for static DAWs in reservoir modelling (Evensen, 2018, and references therein). With the fixed-lag, sequential EnKS, there is no reason to perform MDA as the assimilation occurs in a single pass over each observation with the filter step as in the ETKF. Sequential MDA, with DAWs shifting in time, was first derived with the IEnKS by Bocquet and Sakov (2014); in order to sample the appropriate density, the IEnKS MDA estimation is broken over two stages. Firstly, in the "balancing" stage, the IEnKS "fully assimilates" all "partially assimilated observations", targeting the joint posterior statistics. Secondly, the window of the partially assimilated observations is shifted in time with the MDA stage. The SIEnKS is similarly broken over these two stages, using the same weights as the IEnKS above. However, there is an important difference in the way MDA is formulated for the SIEnKS versus the IEnKS. For the SIEnKS, each observation in the DAW is sequentially assimilated with the EnKS 3D filter cost function instead of the 4D global analysis in the IEnKS. The sequential filter analysis, in particular, constrains the posterior interpolation is interpolation estimate to the observations in the balancing stage, whereas the posterior interpolation interpolation estimate is performed with a free forecast from the marginal posterior estimate in the IEnKS. Our novel SIEnKS MDA scheme is derived as follows.

Recall our algorithmically stationary DAW,  $\{t_1, \dots, t_L\}$ , and suppose at the moment that there is a shift of S=1 and an arbitrary lag L. We take the notation that the covariance matrices for the likelihood functions are inflated as

$$p(\mathbf{y}^{\beta}|\mathbf{x}) := n(\mathbf{y}|\mathcal{H}(\mathbf{x}), \beta^{-1}\mathbf{R})$$
(77)

where the observation weights are assumed  $0 < \beta \le 1$ . We index the weight for observation  $y_k$  at the present-time  $t_L$  as  $\beta_{k|L}$ .

For consistency with the perfect, linear-Gaussian model, we require that

$$\sum_{i=1}^{L} \beta_{i|L} = 1. (78)$$

This implies that as we assimilate an observation vector L-total times, shifting the algorithmically stationary DAW, the sum of the weights used to assimilate the observation equals one.

We denote

620

630

635

$$645 \quad \alpha_{k|L} := \sum_{i=k}^{L} \beta_{i|L} \tag{79}$$

as the fraction of the observation  $y_k$  that has been assimilated after the analysis step at the time  $t_L$ . Note that, under the Gaussian likelihood assumption, and assuming the independence of the fractional observations, this implies

$$\prod_{i=k}^{L} p\left(\boldsymbol{y}^{\beta_{i|L}} | \boldsymbol{x}\right) = p\left(\boldsymbol{y}^{\alpha_{k|L}} | \boldsymbol{x}\right). \tag{80}$$

Let  $\beta_{l:k|L}$  and  $\alpha_{l:k|L}$  denote the length-(l-k+1) vectors

650 
$$\beta_{l:k|L} = (\beta_{l|L} \cdots \beta_{k|L}),$$
 (81a)

$$\alpha_{l:k|L} = \begin{pmatrix} \alpha_{l|L} & \cdots & \alpha_{k|L} \end{pmatrix}. \tag{81b}$$

We then define the sequences

670

$$\boldsymbol{y}_{l:k}^{\beta_{l:k|L}} := \left\{ \boldsymbol{y}_{l}^{\beta_{l|L}}, \boldsymbol{y}_{l-1}^{\beta_{l-1|L}}, \cdots, \boldsymbol{y}_{k}^{\beta_{k|L}} \right\}, \tag{82a}$$

$$\boldsymbol{y}_{l:k}^{\alpha_{l:k|L}} := \left\{ \boldsymbol{y}_{l}^{\alpha_{l:L}}, \boldsymbol{y}_{l-1}^{\alpha_{l-1|L}}, \cdots, \boldsymbol{y}_{k}^{\alpha_{k|l}} \right\}, \tag{82b}$$

as the observations  $y_{l:k}$  in the current DAW  $\{t_1, \dots, t_L\}$ , with: Eq. (82a), the corresponding MDA weights for this DAW; and, Eq. (82b), the total portion of each observation assimilated in the MDA conditional density for this DAW after the analysis step. Similar definitions apply with the indices l: k|L-1, but relative to the previous DAW.

For the current DAW the balancing stage is designed to sample the joint posterior density

$$p(\boldsymbol{x}_{L:1}|\boldsymbol{y}_{L:1}) \tag{83}$$

660 where the current cycle is initialized with a sample of the MDA conditional density

$$p\left(x_0|y_{L-1:0}^{\alpha_{L-1:0|L-1}}\right).$$
 (84)

That is, from the previous cycle we have a marginal estimate for  $x_0$  given the sequence of observations  $y_{L-1:0}$ , where the portion of observation  $y_k$  that has been assimilated already is given by  $\alpha_{k|L-1}$ . Notice that  $\alpha_{0|L-1} = 1$  so that  $y_0$  has already been fully assimilated. To fully assimilate  $y_1$ , we note that  $1 - \alpha_{1|L-1} = \beta_{1|L}$ , and therefore

665 
$$p\left(\boldsymbol{x}_{1:0}|\boldsymbol{y}_{L-1:2}^{\boldsymbol{\alpha}_{L-1:2|L-1}},\boldsymbol{y}_{1:0}\right) \propto p\left(\boldsymbol{y}_{1}^{\beta_{1|L}}|\boldsymbol{x}_{1}\right)p\left(\boldsymbol{x}_{1}|\boldsymbol{x}_{0}\right)p\left(\boldsymbol{x}_{0}|\boldsymbol{y}_{L-1:0}^{\boldsymbol{\alpha}_{L-1:0|L-1}}\right).$$
 (85)

The above corresponds to a single simulation / analysis step in an EnKS cycle where the observation  $y_1^{\beta_{1|L}}$  is assimilated and a retrospective re-analysis is applied to the ensemble at  $t_0$ .

More generally, to fully assimilate observation  $y_k$ , we assimilate the remaining portion left un-assimilated from the last DAW, given as  $1 - \alpha_{k|L-1}$ . We define an inductive step describing the density for  $x_{k:0}$  which has fully assimilated  $y_{k:0}$ , though is yet to assimilate the remaining portions of observations  $y_{L-1:k+1}$ , as

$$p\left(\boldsymbol{x}_{k:0}|\boldsymbol{y}_{L-1:k+1}^{\alpha_{L-1:k+1}|L-1},\boldsymbol{y}_{k:0}\right) \propto p\left(\boldsymbol{y}_{k}^{1-\alpha_{k|L-1}}|\boldsymbol{x}_{k}\right)p(\boldsymbol{x}_{k}|\boldsymbol{x}_{k-1})p\left(\boldsymbol{x}_{k-1:0}|\boldsymbol{y}_{L-1:k}^{\alpha_{L-1:k}|L-1},\boldsymbol{y}_{k-1:0}\right). \tag{86}$$

For  $k=2,\cdots,L-2$ , this describes a subsequent simulation / analysis step of an EnKS cycle but where the observation  $\boldsymbol{y}_k^{1-\alpha_{k|L-1}}$  is assimilated and a retrospective analysis is applied to the ensemble at times  $t_0,\cdots,t_{k-1}$ . A subsequent EnKS analysis gives

675 
$$p(\boldsymbol{x}_{L-1:0}|\boldsymbol{y}_{L-1:0}) \propto p\left(\boldsymbol{y}_{L-1}^{1-\alpha_{L-1|L-1}}|\boldsymbol{x}_{L-1}\right) p(\boldsymbol{x}_{L-1}|\boldsymbol{x}_{L-2}) p\left(\boldsymbol{x}_{L-2:0}|\boldsymbol{y}_{L-1}^{\alpha_{L-1|L-1}}, \boldsymbol{y}_{L-2:0}\right),$$
 (87)

i.e., this samples the joint posterior for the last DAW. A final EnKS analysis is used to assimilate  $y_L$ , for which no portion was already assimilated in the previous DAW,

$$p(\mathbf{x}_{L:1}|\mathbf{y}_{L:1}) \propto p(\mathbf{y}_{L}|\mathbf{x}_{L})p(\mathbf{x}_{L}|\mathbf{x}_{L-1})p(\mathbf{x}_{L-1:0}|\mathbf{y}_{L-1:0}).$$
 (88)

We thus define an initial ensemble, distributed approximately as

685

695

680 
$$\mathbf{E}_0^{\text{bal}} \sim p\left(x_0 | \mathbf{y}_{L-1:0}^{\alpha_{L-1:0|L-1}}\right)$$
. (89)

In the balancing stage, the observation error covariance weights are defined by

$$\eta_{k|L} := 1 - \alpha_{k|L-1},\tag{90}$$

where  $\eta_{L|L} = 1$ . In the case where When  $\beta_{k|L} = \frac{1}{L}$  for all k, we obtain the balancing weights as  $\eta_{k|L} = \frac{k}{L}$  for all  $k = 1, \dots, L$ . An EnKS cycle initialized as in Eq. (89), using the balancing weights in Eq. (90), will approximately, sequentially and recursively samples sample

$$\mathbf{E}_{k:0}^{\text{bal}} \sim p\left(x_{k:0} | y_{L-1:k+1}^{\alpha_{L-1:k+1}|L-1}, y_{k:0}\right)$$
 (91)

from the inductive relationship in Eq. (86), where the final analysis gives  $\mathbf{E}_{L:0}^{\mathrm{bal}} \equiv \mathbf{E}_{L:0|L}^{\mathrm{smth}}$  from Eq. (88).

To subsequently shift the DAW and initialize the next cycle, we target the density  $p\left(x_1|\boldsymbol{y}_{L:1}^{\boldsymbol{\alpha}_{L:1|L}}\right)$ . Given  $p\left(x_0|\boldsymbol{y}_{L-1:0}^{\boldsymbol{\alpha}_{L-1:0|L-1}}\right)$ , the target density is sampled by assimilating each observation  $\boldsymbol{y}_k^{\beta_{k|L}}$  so that the portion of each observation assimilated becomes  $\boldsymbol{y}_{L:1}^{\boldsymbol{\alpha}_{L:1|L}}$ . Notice that for  $k=1,\cdots,L-2$ ,

$$p\left(\boldsymbol{x}_{k:0}|\boldsymbol{y}_{L-1:k+1}^{\alpha_{L-1:k+1}|L-1},\boldsymbol{y}_{k:0}^{\alpha_{k:0|L}}\right) \propto p\left(\boldsymbol{y}_{k}^{\beta_{k|L}}|\boldsymbol{x}_{k}\right)p(\boldsymbol{x}_{k}|\boldsymbol{x}_{k-1})p\left(\boldsymbol{x}_{k-1:0}|\boldsymbol{y}_{L-1:k}^{\alpha_{L-1:k|L-1}},\boldsymbol{y}_{k-1:0}^{\alpha_{k-1:0|L}}\right). \tag{92}$$

The above recursion corresponds to an EnKS step in which the observation  $y_k^{\beta_{k|L}}$  is assimilated and a retrospective analysis is applied to ensembles at times  $t_0, \dots, t_{k-1}$ . Subsequent EnKS analyses using the MDA weights then give

$$p\left(\boldsymbol{x}_{L-1:0}|\boldsymbol{y}_{L-1:0}^{\alpha_{L-1:0|L}}\right) \propto p\left(\boldsymbol{y}_{k}^{\beta_{L-1|L}}|\boldsymbol{x}_{L-1}\right)p(\boldsymbol{x}_{L-1}|\boldsymbol{x}_{L-2})p\left(\boldsymbol{x}_{L-2:0}|\boldsymbol{y}_{L-1}^{\alpha_{L-1|L-1}},\boldsymbol{y}_{L-2:0}^{\alpha_{L-2:0|L}}\right),\tag{93}$$

$$p\left(\boldsymbol{x}_{L:0}|\boldsymbol{y}_{L:0}^{\boldsymbol{\alpha}_{L:0|L}}\right) \propto p\left(\boldsymbol{y}_{L}^{\beta_{L|L}}|\boldsymbol{x}_{L}\right)p(\boldsymbol{x}_{L}|\boldsymbol{x}_{L-1})p\left(\boldsymbol{x}_{L-1:0}|\boldsymbol{y}_{L-1:0}^{\boldsymbol{\alpha}_{L-1:0|L}}\right). \tag{94}$$

We therefore perform a second EnKS cycle using the MDA observation error covariance weights  $\beta_{k|L}$  to sample the target density. Given that  $\eta_{1|L} = \beta_{1|L}$ , the first analysis of the balancing stage in Eq. (85) is identical to the first analysis in the MDA stage, corresponding to k = 1 in Eq. (92). Therefore, this first EnKS analysis step can be re-used between the two stages.

Define an initial ensemble for the MDA stage, re-using the first analysis in the balancing stage, as

710

725

700 
$$\mathbf{E}_{1}^{\text{mda}} \equiv \mathbf{E}_{1}^{\text{bal}} \sim p\left(\boldsymbol{x}_{1} | \boldsymbol{y}_{L-1:2}^{\alpha_{L-1:2|L-1}}, \boldsymbol{y}_{1:0}\right).$$
 (95)

An EnKS cycle initialized as in Eq. (95), using the MDA weights  $\beta_k$ , approximately, sequentially and recursively samples

$$\mathbf{E}_{k:1}^{\text{mda}} \sim p\left(\boldsymbol{x}_{k:1} | \boldsymbol{y}_{L-1:k+1}^{\boldsymbol{\alpha}_{L-1:k+1}|L-1}, \boldsymbol{y}_{k:0}^{\boldsymbol{\alpha}_{k:0}|L}\right)$$
(96)

from the relationship in Eq. (92). The final analysis samples the density  $p\left(\boldsymbol{x}_{L:1}|\boldsymbol{y}_{L:0}^{\boldsymbol{\alpha}_{L:0}|L}\right) \propto p\left(\boldsymbol{x}_{L:1}|\boldsymbol{y}_{L:1}^{\boldsymbol{\alpha}_{L:1}|L}\right)$ , as in Eq. (94), which is used to initialize the next cycle. To make the scheme more efficient, we note that we need only sample the marginal  $p\left(\boldsymbol{x}_1|\boldsymbol{y}_{L:1}^{\boldsymbol{\alpha}_{L:1}|L}\right)$  to re-initialze the next cycle of the algorithm; this means that the inner-smoother loop of the EnKS in the second stage needs only store and sequentially condition the ensemble  $\mathbf{E}_1^{\text{mda}}$  with the retrospective filter analyses in this stage. Combining the two stages together into a single cycle that produces forecast, filter and smoother statistics over the DAW  $\{t_1, \cdots, t_L\}$ , as well as the ensemble initialization for the next cycle, requires 2L ensemble simulations. Due to the convoluted nature of the indexing over multiple DAWs above, a schematic of the two stages of the SIEnKS MDA cycle is presented in Fig. 4.

The MDA algorithm is generalized to shift windows of S > 1 with the number of ensemble forecasts remaining invariant at 2L when using "blocks" of uniform MDA weights in the DAW. Assume that L = SQ for some positive integer Q, so that we partition  $y_{L:1}$  into Q total blocks of observations each of length S. In this case, the perfect, linear-Gaussian model consistency constraint is revised as

715 
$$\beta_{k|L} = \tilde{\beta}_{i|L}$$
 for  $i := \left[\frac{k}{S}\right]$ , with  $\sum_{j=1}^{Q} \tilde{\beta}_{j|L} = 1$ , (97)

where the above brackets represent rounding up to the nearest integer. This ensures again, again, that the weights corresponding to the Q total times that  $y_k$  is assimilated sum to one. With this weighting scheme, the equivalence between the balancing and MDA stages' first EnKS filter analysis extends to the first S-total EnKS filter analyses, and therefore  $\mathbf{E}_S^{\text{mda}} \equiv \mathbf{E}_S^{\text{bal}}$  initializes the MDA stage. One can further reduce the memory usage Memory usage is further reduced by only performing the retrospective conditioning in the balancing stage on the states  $\mathbf{E}_{S:0}^{\text{bal}}$  stored in memory. This samples the density  $p(\boldsymbol{x}_{S:0}|\boldsymbol{y}_{L:0})$  in the final cycle before the estimates for these states are discarded from the DAWall subsequent DAWs. MDA variants of the SIEnKS and the (Lin-)IEnKS are presented in Algorithms 12 and 13.

The primary difference between the SIEnKS and IEnKS MDA schemes lies in the sequential 3D, filter balancing analysis versus the 4D global balancing analysisperformed in the 4D-MAP optimization. The IEnKS MDA scheme is not always robust in this 4D-MAP its 4D balancing estimation because the MDA conditional prior estimate that initializes the scheme may actually lie far away from the MAP solution for the balanced, joint posterior. As a consequence, this the optimization may require many iterations of the balancing stageto perform the nonlinear optimization. On the other hand, the sequential SIEnKS MDA approach uses the partially unassimilated un-assimilated observations in the DAW directly as a boundary condition to the interpolation of the joint posterior estimate over the DAW with the sequential EnKS filter cycle. In particular, for For long DAWs, this means that the SIEnKS furthermore controls error growth in the ensemble simulation that accumulates over the

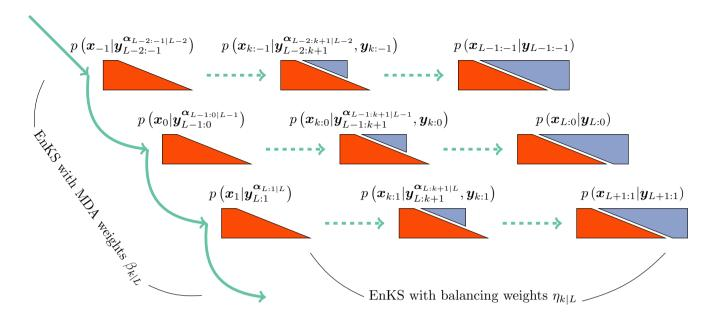


Figure 4. A schematic of the two stages of the SIEnKS MDA cycle. The DAW of the SIEnKS moves forward in time from top to bottom, where the EnKS stage using MDA weights pushes the MDA conditional density, left-most, forward in time. The middle layer represents the indexing of the stationary DAW, while the top layer represents a DAW one cycle back in time, and the bottom layer represents a DAW one cycle forward in time. The balancing density is sampled sequentially and recursively with an EnKS stage using the balancing weights, moving from left to right in each cycle. For the current DAW, the middle balancing density has fully assimilated observations  $y_{k:0}$  and has partially assimilated observations  $y_{L:k+1}^{\alpha_{L-1:k+1|L-1}}$ . The EnKS stage with balancing weights completes when sampling the joint posterior, and the EnKS stage with MDA weights begins again.

long free forecast in the 4D-MAP approach. Every step of the interpolation of the SIEnKS MDA scheme actually arises as a prediction from a kind of filtering density as in Eq. (91). 4D, IEnKS approach.

Note how the cost of assimilation scales differently between the SIEnKS and the IEnKS when performing MDA. Both the IEnKS and the SIEnKS use the same weights  $\eta_{k|L}$  and  $\beta_{k|L}$  for their balancing and MDA stages. However, each stage of the IEnKS separately performs an iterative optimization of the 4D-MAP-4D cost function. While each iteration therein requires only a single square root inverse calculation of the cost function Hessian, the iterative solution requires at least 2L total ensemble simulations in order to optimize and interpolate the estimates over the DAW. An efficient version of the scheme can be performed as such by using the same free ensemble simulation initialized as in Eq. (89) in order to assimilate each of the observation sequences  $y_{L:1}^{\eta_{L:1|L}}$  and  $y_{L:1}^{\beta_{L:1|L}}$ . However, the IEnKS additionally requires S total ensemble simulations in order to shift the DAW thereafter.

735

740

This differs from the SIEnKS which , as discussed above, requires a fixed 2L ensemble simulations over the DAW. However, the computational barrier to the SIEnKS MDA scheme lies in the fact that it requires 2L - S square root inverse calculations, corresponding to each unique filter cost function solution over the two stages; in the case that MDA is combined with, e.g., the

ensemble transform in the MLEF this further grows to the sum of the number of iterations  $\sum_{j=1}^{2L-S} i_j$  where  $i_j$  iterations are used in the j-th optimization of a filter cost function. However, when the cost of an ensemble simulation is sufficiently greater than the cost of the square root inverse in the ensemble dimension, the SIEnKS MDA scheme can substantially reduce the leading-order leading-order the computational cost of ensemble-variational smoothing with MDA, and especially when S > 1.

#### 4.4 Asynchronous data assimilation

745

750

755

760

In online settingsreal-time prediction, fixed-lag smoothers with shifts of S>1 are computationally more efficient in terms of how rapidly an observation / analysis / forecast cycle can be computed in real-time. Specifically, when S>1, reducing the number of smoother cycles necessary to traverse a time series of observations with the sequential DAWs is decreased, sequential DAWs — versus a shift of one, the number of cycles necessary is reduced by the factor of S. A barrier to using the SIEnKS with S>1 lies in the fact that the sequential filter analysis of the EnKS does not in and of itself provide a means to asynchronously assimilate observations. However, the SIEnKS differs from the EnKS in numerically simulating lagged states in the DAW. When one interpolates the posterior estimate with the dynamical model over lagged states, one can easily revise the algorithm to assimilate any newly available data corresponding to a time within the past simulation window. The filter step and retrospective re-analysis of a variety of filter schemes can be used this way, though the weights in MDA need to be adjusted accordingly. There are many ways in which one may actually even design methods of excluding observations and re-introducing them in a later DAW with a shift S>1. In the current work, the SIEnKS assimilates all observations synchronously, even with S>1. A systematic investigation of algorithms that would optimize this asynchronous assimilation in single-iteration smoothers goes beyond the scope of the current work. However, this key difference between the EnKS and the SIEnKS is important to note and will be considered later.

#### 5 Numerical benchmarks

#### 5.1 Algorithm cost analysis

Let us fix Fix the ensemble size  $N_e$  for the following considerations in the following and let us suppose that the cost of the nonlinear ensemble simulation is fixed for every  $\Delta_k$  in  $\Delta t$ , equal to  $C_{\mathcal{M}}$  floating-point operations (flops). In order to compute the ensemble transform in any of the methods, we assume that the inversion of the approximate Hessian  $\widetilde{\mathbf{H}}_{\mathcal{J}}\widetilde{\Xi}_{\widetilde{\mathcal{J}}}$ , and its square root, is performed with an SVD-based approach with cost of order  $\mathcal{O}\left(N_e^3\right)$  flops. This assures stability and efficiency in the sense that the computation of all of  $\mathbf{T} = \widetilde{\mathbf{H}}_{\widetilde{\mathcal{J}}}^{-1}$ ,  $\mathbf{T}^{-1} = \widetilde{\mathbf{H}}_{\widetilde{\mathcal{J}}}^{\frac{1}{2}}$  and  $\widetilde{\mathbf{H}}_{\widetilde{\mathcal{J}}}^{-1}$ ,  $\mathbf{T}^{-1} = \widetilde{\Xi}_{\widetilde{\mathcal{J}}}^{-1}$ ,  $\mathbf{T}^{-1} = \widetilde{\Xi}_{\widetilde{\mathcal{J}}}^{\frac{1}{2}}$  and  $\widetilde{\Xi}_{\widetilde{\mathcal{J}}}^{-1}$  combined is dominated by the cost of the SVD of the symmetric,  $N_e \times N_e$  matrix  $\widetilde{\mathbf{H}}_{\mathcal{J}}\widetilde{\Xi}_{\widetilde{\mathcal{J}}}$ . If a method is iterative, we denote the number of iterations used in the scheme with  $i_j$ , where the sub-index j distinguishes distinct iterative optimizations.

A summary of how each of the EnKS, SIEnKS and IEnKS S/I/EnKS scale in their numerical cost is presented in Tables 1 and 2. This analysis is easily derived based on the pseudo-code in Appendix A and with the discussions in Section 4. Table 1 presents schemes that are used in the SDA configuration, while Table 2 presents schemes that are used in the MDA

configurations. Note that, while adaptive inflation in the finite-size formalism can be used heuristically to estimate a power of the joint posterior, this has not been found to be fully compatible with MDA (Bocquet and Sakov, 2014), and this combination of techniques is not considered here.

**Table 1.** Order of SDA cycle flops for lag=L, shift=S, tuned inflation (TI) or adaptive inflation (AI) / nonlinear observation operator (NO)

	EnKS / MLES	SIEnKS	IEnKS
TI	$SC_{\mathcal{M}} + SN_e^3$	$(L+S)C_{\mathcal{M}} + SN_e^3$	$(i_1L+S)C_{\mathcal{M}}+i_1N_e^3$
AI / NO	$SC_{\mathcal{M}} + \sum_{j=L-S+1}^{L} i_l N_e^3$	$(L+S)C_{\mathcal{M}} + \sum_{j=L-S+1}^{L} i_{j}N_{e}^{3}$	$(i_1L+S)C_{\mathcal{M}}+i_1N_e^3$

For realistic geophysical models, note that the maximal ensemble size  $N_e$  is typically of order  $\mathcal{O}\left(10^2\right)$  while the state dimension  $N_x$  can be of order  $\mathcal{O}\left(10^9\right)$  (Carrassi et al., 2018); therefore, the cost of all algorithms reduce to terms of  $C_{\mathcal{M}} \gg N_e^3$  at leading-order leading-order in target applications. It is easy to see then that the EnKS / MLES has a cost that is of order of the regular ETKF / MLEF filter cycle, representing the least expensive of the estimation schemes. Consider now in row one of Table 1, the  $i_1$  in the IEnKS represents the number of iterations utilized to minimize the 4D-MAP 4D cost function. If we set  $i_1=1$ , this represents the cost of the Lin-IEnKS. Particularly, we see that for S=1 and a linear filter cost function, the Lin-IEnKS has the same cost as the SIEnKS. However, even in the case of a linear filter cost function, when S>1 the SIEnKS is more expensive than the Lin-IEnKS. When we let Setting  $i_1$  in Table 1 to terminate with a maximum possible value  $\frac{1}{2}$ , the cost of the IEnKS is bounded at leading order; howeverleading-order, yet, we demonstrate shortly how  $\frac{1}{2}$ , statistically, the number of iterations tends to be bounded without reaching a large maximum-small in stable filter regimes.

780

785

790

795

800

Consider the case when the filter cost function is nonlinear, as when adaptive inflation is used (as defined in Sec. 4.2) or when there is a nonlinear observation operator. Row two of Table 1 shows how the cost of these estimators are differentiated when nonlinearity is introduced; in particular particularly, the cost of the MLES and the SIEnKS requires one SVD calculation for each iteration used to process each new observation. This renders the SIEnKS notably more expensive than the Lin-IEnKS, which uses a single Hessian SVD calculation to process all observations globally. However, for target applications, such as synoptic scale meteorology, the additional expense of iteratively optimizing filter cost functions with the SIEnKS versus the single iteration of the Lin-IEnKS in the 4D MAP 4D cost function is insignificant.

Table 2 describes the cost of the SIEnKS and the IEnKS using MDA when there is a linear observation operator and when there is a nonlinear observation operator. Recall that, at <u>leading order leading-order</u>  $C_{\mathcal{M}}$ , the cost of the SIEnKS is invariant in S. This again comes with the caveat that observations are assumed to be assimilated synchronously in this work, while the IEnKS assimilates observations asynchronously by default. Nonetheless, the equivalence between the first S filter cycles in the balancing stage and the MDA stage in the SIEnKS allows the scheme to fix the <u>leading order leading-order</u> cost at the expense of two passes over the DAW with the ensemble simulation.

**Table 2.** Order of MDA cycle flops for  $lag=L=Q\times S$ , shift=S, tuned inflation, linear observation operator (LO) or nonlinear observation operator (NO)

	SIEnKS	IEnKS
LO	$2LC_{\mathcal{M}} + (2L - S)N_e^3$	$[L(i_1+i_2)+S]C_{\mathcal{M}}+(i_1+i_2)N_e^3$
NO	$2LC_{\mathcal{M}} + \sum_{j=1}^{2L-S} i_j N_e^3$	$[L(i_1+i_2)+S]C_{\mathcal{M}}+(i_1+i_2)N_e^3$

#### 5.2 Data assimilation benchmark configurations

805

To demonstrate the performance, advantages and limitations of the SIEnKS, we produce statistics of its forecast / filter / smoother root mean square error (RMSE) versus the EnKS / Lin-IEnKS / IEnKS in a variety of DA benchmark configurations. Synthetic data is generated in a twin experiment setting, with a simulated "truth twin" generating the observation process. Define the truth twin realization at time  $t_k$  as  $x_k^t$ ; we define the ensemble RMSE as

$$RMSE\left(\mathbf{E}_{k}^{i}\right) := \sqrt{\sum_{j=1}^{N_{x}} \frac{\left(\hat{x}_{j,k}^{i} - x_{j,k}^{t}\right)^{2}}{N_{x}}}.$$

$$(98)$$

where i refers to an ensemble label i  $\in$  {fore, filt, smth, bal, mda}, j refers to the state dimension index  $j \in$  {1,  $\dots$ ,  $N_x$ } and k refers to time  $t_k$  as usual.

A common diagnostic for the accuracy of the linear-Gaussian approximation in the DA cycle is verifying that the ensemble 810 RMSE has approximately the same order as the ensemble spread (Whitaker and Loughe, 1998), which is known as the spread-skill relationship; over-dispersion and under-dispersion of the ensemble both indicate inadequacy of the approximation. Define the ensemble spread as

spread 
$$\left(\mathbf{E}_{k}^{i}\right) := \sqrt{\frac{1}{N_{e} - 1} \sum_{j=1}^{N_{e}} \frac{\left(\mathbf{X}_{k}^{i,j}\right)^{\top} \left(\mathbf{X}_{k}^{i,j}\right)}{N_{x}}},$$
 (99)

where i again refers to an ensemble matrix label, *j* in this case refers to the ensemble matrix column index and *k* again refers to time. The spread is then given by the square root of the mean-square-deviation of the ensemble from its mean. Performance of these estimators will be assessed in terms of having low RMSE scores with spread close to the value of the RMSE. Estimators are said to be divergent when either the filter or smoother RMSE is greater than the standard deviation of the observation errors, indicating that initializing a forecast with noisy observations is preferable to the posterior estimate.

The perfect, hidden Markov model in this study is defined by the single layer form of the Lorenz-96 equations (Lorenz, 1996).

The state dimension is fixed at  $N_x = 40$ , with the components of the vector  $\boldsymbol{x}$  given by the variables  $x_j$  with periodic boundary conditions,  $x_0 = x_{40}$ ,  $x_{-1} = x_{39}$  and  $x_{41} = x_1$ . The time derivatives  $\frac{d\boldsymbol{x}}{dt} := \boldsymbol{f}(\boldsymbol{x})$ , also known as the model tendencies, are given for each state component  $j \in \{1, \dots, 40\}$  by

$$f_j(\mathbf{x}) = -x_{j-2}x_{j-1} + x_{j-1}x_{j+1} - x_j + F.$$
(100)

Each state variable heuristically represents the atmospheric temperature at one of the 40 longitudinal sectors discretizing a lattitudinal circle of the Earth. The Lorenz-96 equations are not a physics-based model, but it mimics fundamental features of geophysical fluid dynamics, including conservative convection, external forcing and linear dissipation of energy (Lorenz and Emanuel, 1998). The term F is the forcing parameter that injects energy into the model, the quadratic terms correspond to energy preserving convection, while the linear term  $-x_j$  corresponds to dissipation. With  $F \ge 8$ , the system exhibits chaotic, dissipative dynamics; we fix F = 8 in the following simulations, with the corresponding number of unstable and neutral Lypunov exponents being equal to  $N_0 = 14$ .

825

835

840

For a fixed  $\Delta t$ , the dynamical model  $\mathcal{M}_k$  is defined by the flow map generated by the dynamical system in Eq. (100). Both the truth twin simulation, generating the observation process, and ensemble simulation, used to sample the appropriate conditional density, are performed with a standard four-stage Runge-Kutta scheme with step size h=0.01. This high-precision simulation is used for generating a ground-truth for these methods, validating the Julia package DataAssimilationBenchmarks.jl (Grudzien et al., 2021) and testing its scalability; however, in general h=0.05 should be sufficient accuracy and is recommended for future use. The nonlinearity of the forecast error evolution is controlled by the length of the forecast window,  $\Delta t$ . A forecast length  $\Delta t=0.05$  corresponds to a six-hour atmospheric forecast, while for  $\Delta t>0.05$ , the level of nonlinearity in the ensemble simulation can be considered to be greater than that is typical for synoptic scale meteorology.

Localization, hybridization and other standard forms of ensemble-based gain augmentation are not considered in this work for the sake of simplicity. Therefore, in order to control the growth of forecast errors under weakly nonlinear evolution, the rank of the ensemble-based gain must be equal to or greater than the number of unstable and neutral Lyapunov exponents  $N_0 = 14$ , corresponding to  $N_e \ge 15$ , see Grudzien et al. (2018) and references therein. In the following experiments, we range the ensemble size as  $N_e \in \{15+2i\}_{i=0}^{13}$ , from the minimal rank needed without gain augmentation to a full-rank ensemble-based gain. When the number of experimental parameters expands, we restrict to the case where  $N_e = 21$  for an ensemble-based gain of actual rank 20, making a reduced-rank approximation of the covariance in analogy to DA in geophysical models.

Observations are full dimensional, such that  $N_y = N_x = 40$ , and observation errors are distributed according to the Gaussian distribution  $N\left(\mathbf{0},\mathbf{I}_{N_y}\right)$  density  $n\left(\mathbf{z}|\mathbf{0},\mathbf{I}_{N_y}\right)$ , i.e., with mean zero, uncorrelated across state indices and with homogeneous variances equal to one. When the observation map is linear, it is defined as  $\mathbf{H}_k := \mathbf{I}_{N_x}$ ; when the observation map is taken to be nonlinear, define

850 
$$\mathcal{H}(\boldsymbol{x}) := \frac{\boldsymbol{x}}{2} \circ \left\{ \mathbf{1} + \left(\frac{\boldsymbol{x}}{10}\right)^{\gamma - 1} \right\},$$
 (101)

where  $\circ$  above refers to the Schur product. This observation operator is drawn from section 6.7.2.2 of Asch et al. (2016), where the parameter  $\gamma$  controls the nonlinearity of the map. In particular, for  $\gamma=1$  this corresponds to the linear observation operator  $\mathbf{H}_k$ , while  $\gamma>1$  increases the nonlinearity of the map. When we vary the nonlinearity of the observation operator, we take  $\gamma \in \{i\}_{i=1}^{11}$  corresponding to ten different nonlinear settings and the linear setting for reference.

When tuned inflation is used to regularize the filters and smoothers, as in Algorithm 4, we take a discretization range of  $\lambda \in \{1.0 + 0.01i\}_{i=0}^{10}$ , corresponding to the usual Kalman update with  $\lambda = 1.0$  and to up to 10% inflation of the empirical variances with  $\lambda = 1.1$ . Using tuned inflation, estimator performance is selected for the minimum average forecast RMSE over

the experiment for all choices of  $\lambda$ , unless this is explicitly stated otherwise. When adaptive inflation is used, no additional tuned inflation is utilized. Simulations using the finite-size formalism will be denoted with a -N, following the convention of the EnKF-N. Multiple data assimilation will always be performed with uniform weights as  $\beta_{k|L} := \frac{1}{L}$  for all estimators.

860

865

870

880

885

890

For the fully iterative IEnKS, we limit the maximum number of iterations per stage at  $i_j = 10$  for j = 1, 2. This implies that Therefore the IEnKS can take a maximum of  $i_1 + i_2 = 20$  iterations in the MDA configuration to complete a cycle. Iteratively optimizing the filter cost function for the nonlinear observation operator or the adaptive inflation in the MLES(-N) / SIEnKS(-N), the max number of iterations is capped at  $i_j = 40$  per analysis. The tolerance for the stopping condition in the filter cost functions is set a to  $10^{-4}$ , while the tolerance for the 4D-MAP-4D estimates is set to  $10^{-3}$ . However, the scores of the algorithms are to a large extent insensitive to these particular hyper-parameters.

In order to capture the asymptotically stationary statistics of the filter / forecast / smoother processes, we take a long timeaverage of the RMSE and spread over the time indices k. The long experiment average ensures that, for an ergodic dynamical system, we average over the spatial variation on the attractor and that we account for variations in the observation noise realizations that may affect the estimator performance. So that the truth twin simulates observations on the attractor, it is simulated for an initial spin up of  $5 \times 10^3$  analysis times before observations are given. Let the time be given as  $t_0$  after this initial spin up. Observations are generated identically for all estimators using the same Gaussian error realizations at a given time to perturb the observation map of the truth twin. At time  $t_0$ , the ensemble is initialized identically for all estimators (depending on the ensemble size) with the same iid draw from the multivariate Gaussian with mean at the truth twin  $x_0^{\rm t}$ and covariance equal to the identity  $I_{N_x}$ . All estimation schemes are subsequently run over observation times indexed as  $\{t_k\}_{k=1}^{2.5 \times 10^4}$ . As the initial warm-up of the estimators' statistics from this cold start tend to differ from the asymptotically stationary statistics, we discard the forecast / filter / posterior smoother RMSE and spread corresponding to the observations times  $\{t_k\}_{k=1}^{5\times10^3}$ , taking the time-average of these statistics for the remaining  $2\times10^4$  analysis time indices. Particularly, this configuration is sufficient to represent estimator divergence which may have a delayed onsetand may not be seen for shorter experimental windows. Empirically, we find that one may miss such a delayed divergence for the EnKS when, e.g., neglecting random, mean-preserving, orthogonal transformations  $U_k$ , as in Algorithm 2, and the total experiment length is on  $\mathcal{O}(10^3)$ analysis times.

Forecast statistics are computed for each estimator whenever the ensemble simulates a time index  $t_k$  for the first time, before  $y_k$  has been assimilated into the estimate. Filter statistics are computed for in the first analysis at which the observation  $y_k$  has been is assimilated into the simulation. For the (Lin-)IEnKS, with S > 1, this filter estimate thus includes the information from all observations  $y_{L:L-S+2}$  when making a filter estimate for the state at  $t_{L-S+1}$ . Smoother statistics are computed for the time indices  $t_0, t_1, \dots, t_{S-1}$  in each cycle, as this corresponds corresponding to the final analysis for these states before they are passed over by the shifting DAWs. Whenever a heat plot is shown with missing configurations filled with empty white blocks, this corresponds discarded from subsequent DAWs. Empty white blocks in heat plots correspond to "Inf" values in the simulation data. Missing data occurs due to numerical overflow when attempting to invert a close-to-singular cost function Hessian  $\tilde{\mathbf{H}}_{\mathcal{J}}$ , which occurs  $\tilde{\mathbf{E}}_{\mathcal{J}}$  as a consequence of the collapse of the ensemble spread. When an estimator suffers this catastrophic filter divergence, the experiment output is replaced with Inf values to indicate the failure, and these values are

suppressed in the heat plot. Other benchmarks for the EnKS / Lin-IEnKS / IEnKS in the Lorenz-96 model above can be found in, e.g., Bocquet and Sakov (2014), Asch et al. (2016) and Raanes et al. (2018), which are corroborated here with similar, but slightly different configurations.

### 5.3 Weakly nonlinear forecast error dynamics – linear observations

895

900

905

We fix  $\Delta t = 0.05$  in this section, set S = 1 and use the linear observation operator in order to demonstrate base-line performance of the estimators in a simple setting. On the other hand, we vary the lag length, the ensemble size and the use of tuned / adaptive inflation or MDA. The lag in this section is varied on a discretization of  $L \in \{1+3i\}_{i=0}^{30}$ . As a first reference simulation, consider the simple case where all schemes use tuned covariance inflation, so that the SIEnKS and the Lin-IEnKS here are formally equivalent. Likewise, with S = 1, there is no distinction between asynchronous or synchronous DA. Figure 5 makes a heat plot of the forecast / filter / smoother RMSE and spread as the lag length L is varied along with the ensemble size  $N_e$ .

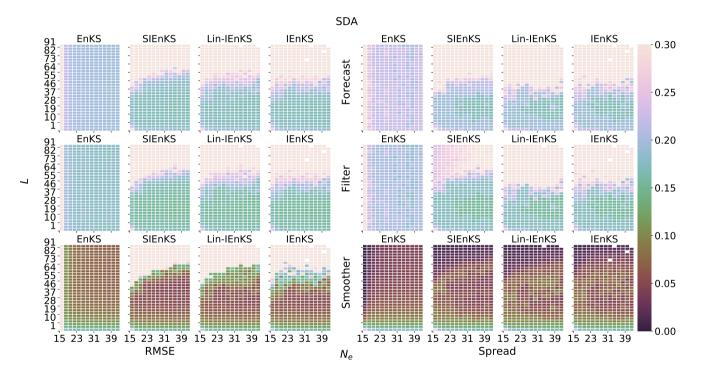
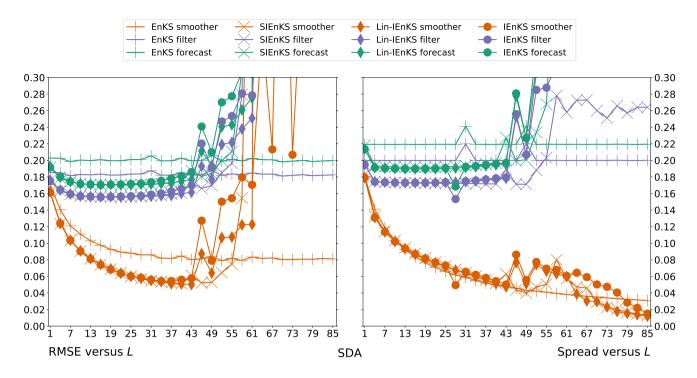


Figure 5. Lag length L vertical axis, ensemble size  $N_e$  horizontal axis. SDA, tuned inflation, shift S=1, linear observations,  $\Delta t=0.05$ .

It is easy to see the difference in the performance between the EnKS and the iterative SIEnKS S/(Lin-)/IEnKS schemes. Particularly, the forecast and fiter RMSE does not change with respect to the lag length in the EnKS, as these statistics are generated independently of the lag with a standard ETKF filter cycle. However, the smoother performance of the EnKS does improve with longer lags , without sacrificing stability over extremely long lag lengths long lag as in the iterative schemes. In particular, all of the iterative schemes use the dynamical model to interpolate the posterior estimate over the DAW. For



**Figure 6.** Cross section of Fig. 5 at ensemble size  $N_e = 21$ .

915

920

sufficiently large L, this becomes unstable due to the small simulation errors that are amplified by the chaotic dynamics. The scale of the color map is capped at 0.30, as a more accurate forecast / filter performance can be attained in this setting with the ETKF alone, as demonstrated by the EnKS.

On the other hand, the iterative estimate of the posterior as in the SIEnKS\_S/(Lin-)/IEnKS in this weakly nonlinear setting shows a dramatic improvement in the predictive and posterior analysis accuracy for a tuned lag length. Unlike the standard ETKF observation / analysis / forecast cycle, these iterative smoothers are able to control the error growth in the neutral Lyapunov susbspace corresponding to the  $N_0 = 14$ -th Lyapunov exponent. With the ensemble size  $N_e = 15$  corresponding to a rank 14 ensemble-based gain, the iterative smoothers maintain a stable prediction and posterior analysis estimates over a wide range of lags while the EnKS diverges for all lag settings. We notice that the stability regions of the SIEnKS\_S/Lin-IEnKS Lin-/IEnKS are otherwise largely the same in this simple benchmark configuration, though the IEnKS has a slightly longer stability over long lags with low sample sizes.

In order to illustrate the difference in accuracy between the iterative schemes and the non-iterative EnKS, Fig. 6 plots a cross section of Fig. 5 for  $N_e=21$ . The iterative schemes have almost identical performance until approximately a lag of  $L\approx37$ , at which point all schemes become increasingly unstable. The differences shown between the iterative schemes here are insignificant, and may vary between different implementations of these algorithms or pseudo-random seeds. We note that all estimators are also slightly over-dispersive due to selecting the a tuned inflation value based on the minimum forecast RMSE,

rather than balancing the RMSE and spread simultaneously. Nonetheless, we clearly demonstrate how all iterative estimators reduce the prediction and posterior analysis error over the non-iterative EnKS approach. Tuning the lag L, the forecast error for the iterative schemes is actually lower than the posterior filter error of the EnKS.

925

930

935

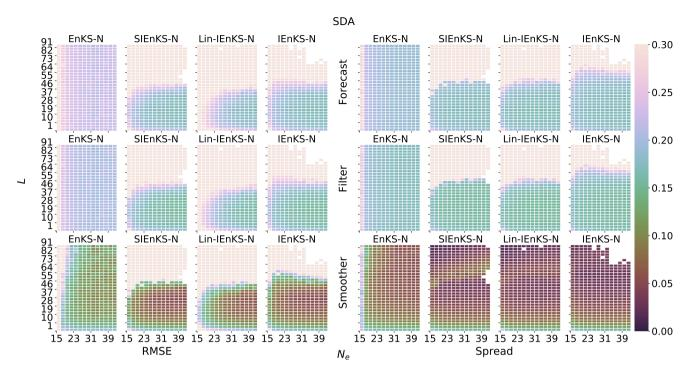
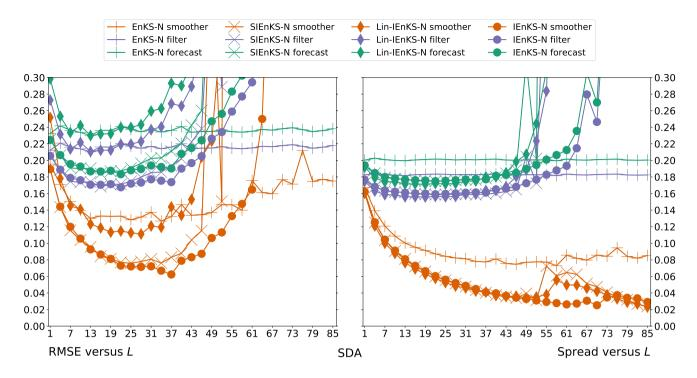


Figure 7. Lag length L vertical axis, ensemble size  $N_e$  horizontal axis. SDA, adaptive inflation, shift S=1, linear observations,  $\Delta t=0.05$ .

Consider now the case where the filter cost function is nonlinear due to the adaptive inflation scheme. Figure 7 makes the same heat plot as in Fig. 5 but where the finite-size formalism is used instead of tuned inflation. All schemes tend to have slightly weaker performance in this setting, except for the IEnKS-N in the low ensemble size regime. The design of the adaptive inflation scheme is to account for sample error due to the low ensemble size and nonlinearity in the forecast error dynamics, typical of mid-range forecasts. The efficacy of the design is illustrated as the scheme is most effective when the low ensemble size and nonlinear forecast error dynamics conditions are present. Note that the Lin-IEnKS-N uses a single iteration of the extended 4D-MAP-4D cost function, optimizing both the weights for the initial condition and the hyper-parameter simultaneously. On the other hand, while the SIEnKS-N makes a single iteration of the ensemble simulation over the DAW, it is free to iteratively optimize iteratively optimizes the adaptive inflation hyper-parameter in the filter cost function. This iterative optimization of the filter cost function—this allows the SIEnKS-N to make substantial improvements over the Lin-IEnKS-N in terms of the stability region for the prediction accuracy, while remaining at the same leading order cost. Unlike the SIEnKS-N and the IEnKS-N, the Lin-IEnKS-N is unable to reach even the prediction accuracy of the EnKS-N for low sample sizes, leading-order cost.



**Figure 8.** Cross section of Fig. 7 at ensemble size  $N_e = 21$ .

Figure 8 plots a cross section of Fig. 7 at  $N_e=21$  in order to further demonstrate the improved accuracy of the forecast / filter / smoother statistics of the SIEnKS-N versus the Lin-IEnKS-N. For a tuned lag L, the Lin-IEnKS-N fails to achieve distinctly better forecast and filter accuracy than the EnKS-N. While the smoother RMSE for the Lin-IEnKS-N does make an improvement over the EnKS-N, this improvement is not comparable to the smoother accuracy of the SIEnKS-N, which has the same leading-order cost. The performance of the SIEnKS-N is almost indistinguishable from the fully iterative 4D IEnKS-N up to a lag of  $L\approx25$ . At this point, the stability of the SIEnKS-N begins to suffer, while on the other hand the IEnKS-N is able to improve smoother RMSE for slightly longer lags. Nonetheless, both the SIEnKS-N and the IEnKS-N become increasingly under-dispersive for lags  $L\geq25$ , demonstrating systematic underestimation of the estimator's uncertainty that leads to divergence for sufficiently large L.

We now use MDA to relax demonstrate how MDA relaxes the nonlinearity of the MAP estimation and the interpolation of the posterior estimate over the DAW. Recall that MDA is handled differently in the SIEnKS from the 4D-MAP 4D schemes: the 4D-MAP 4D approach interpolates the DAW with the balancing estimate from a free forecast, while the SIEnKS interpolates the posterior estimate via a sequence of EnKS filter filter analyses steps using the balancing weights. Likewise, recall that Recall that for target applications, the SIEnKS is the least expensive MDA estimator, requiring only 2L ensemble simulations in this configuration, while the (Lin-)IEnKS uses at least 2L + 1. Figure 9 presents the same experiment configuration as in Figs. 5

and 7, but where MDA is used with tuned inflation. The EnKS does not use MDA, but the results from Fig. 5 are presented here for reference.

955

960

965

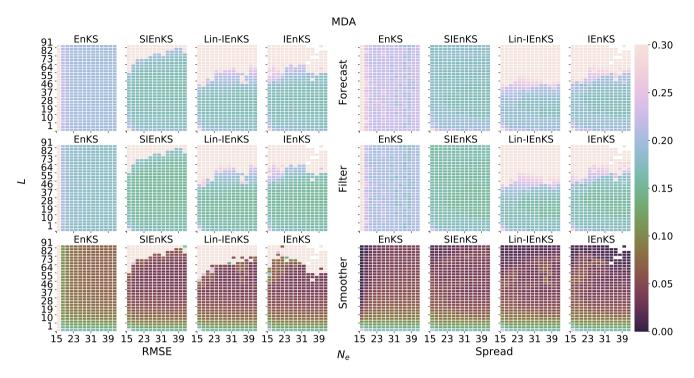
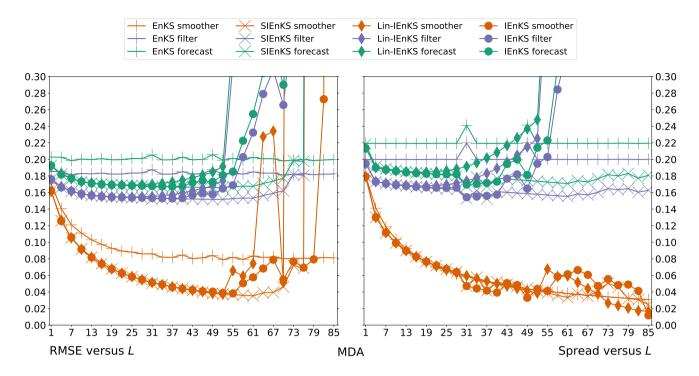


Figure 9. Lag length L vertical axis, ensemble size  $N_e$  horizontal axis. MDA, tuned inflation, shift S=1, linear observations,  $\Delta t=0.05$ . EnKS SDA results presented here for reference.

It is easy to see that MDA improves all of the iterative smoothing schemes in Fig. 9, with greatly expanded stability regions from Fig. 5. Moreover, a key new pattern emerges that differentiates MDA using a retrospective analysis as the traditional, 4D MDA approach and the new MDA scheme in the SIEnKS. In particular, while the stability regions for the SIEnKS / (Lin-)IEnKS are similar for their smoother statistics in this configuration, the forecast / filter statistics are strongly differentiated. Unlike the free forecast solution used to interpolate the posterior estimate over the DAW in the 4D-MAP-4D approach, the filter step within the SIEnKS MDA controls the simulation errors that accumulate when L is large.

In order to examine the effect more precisely, consider the cross section of Fig. 9 for  $N_e=21$  presented in Fig. 10. Notice that all iterative MDA estimators have almost indistinguishable performance until lag  $L\approx31$ . From this point, although the smoother accuracy increases with longer lags for the (Lin-)IEnKS, this comes at a sacrifice in the forecast / filter accuracy. Particularly, for lags  $L\geq31$  the forecast / filter accuracy of the (Lin-)IEnKS begins to degrade; at a lag of  $L\approx61$ , the IEnKS performs worse than the EnKS, while the Lin-IEnKS has diverged. This is in stark contrast to the SIEnKS — not only does the forecast / filter accuracy remain stable for lags  $L\geq40$ , but each of these improve along with the smoother accuracy until a lag  $L\approx61$ . Furthermore, the spread of the SIEnKS indicates that the SIEnKS MDA, perfect, linear-Gaussian approximation is well-satisfied, with the ensemble dispersion very close to the RMSE within the stability region.



**Figure 10.** Cross section of Fig. 9 at ensemble size  $N_e = 21$ .

980

985

The SIEnKS then thus highlights a performance trade off of the 4D MAP trade-off of the 4D MDA schemes that the SIEnKS it does not itself suffer from. In particular, suppose that the lag L in Fig. 9 is selected in order to optimize each estimator's accuracy in terms of RMSE, for each fixed ensemble size  $N_e$ . One can optimize the lag L using the forecast RMSE or the smoother RMSE as the criterion. However, Fig. 10 indicates that L may be quite different for the forecast accuracy versus the smoother accuracy in the 4D-MAP-4D schemes. Figures 11 and 12 demonstrate this trade-off trade-off precisely, where the former plots the RMSE and spread with lag and inflation simultaneously optimized for forecast accuracy and the later is optimized for smoother accuracy.

Tuning for optimum forecast RMSE, as in Fig. 11, the performance of the SIEnKS / (Lin-)IEnKS for any fixed  $N_e$  are indistinguishable with respect to this metric. On the other hand, the SIEnKS strongly outperforms the Lin-IEnKS and even exhibits a slightly better overall stability and accuracy than the IEnKS across the range of ensemble sizes. The difference in performance is more pronounced when tuning for the minimal smoother RMSE in Fig. 12. Again, the three estimators are indistinguishable in their smoother estimates, but the SIEnKS forms high-precision smoother estimates without sacrificing its predictive accuracy while interpolating the solution over long lags.

Using MDA or adaptive inflation in DA cycles with weakly nonlinear forecast error dynamics, we demonstrate how the SIEnKS greatly outperforms the Lin-IEnKS with the same, or lower, leading-order leading-order cost. The SIEnKS MDA scheme also outperforms the IEnKS MDA scheme with less cost, but the fully iterative 4D IEnKS-N is able to extract additional

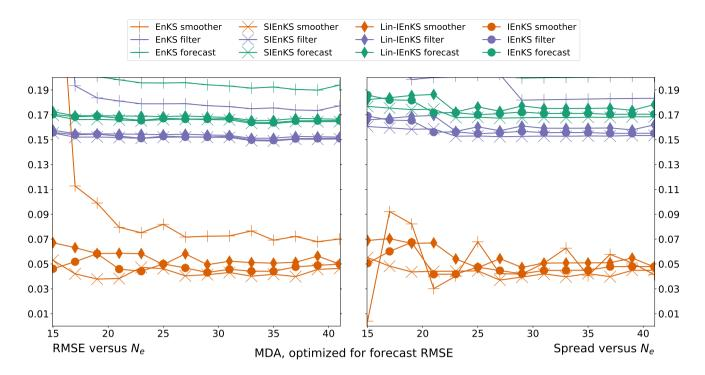


Figure 11. MDA, RMSE and spread versus ensemble size  $N_e$ , lag and inflation optimized for minimum forecast RMSE in Fig. 9.

995

1000

accuracy over the SIEnKS-N at the cost of L additional ensemble simulations per iteration. Therefore, it is worth considering the statistics on the number of iterations that the IEnKS uses in each of the above studied configurations. Figure 13 shows a heat plot for the mean and the standard deviation of the number of iterations used per cycle for each of the IEnKS with SDA, IEnKS-N and IEnKS with MDA to optimize the  $\frac{4D-MAP-4D}{4D}$  cost function. Notice that in the MDA configuration, the mean and the standard deviation is computed over the two stages of the IEnKS, accounting for both the balancing and MDA  $\frac{4D-MAP}{4D}$  cost functions.

Although the number of possible iterations used is bounded below by one in the case of SDA, and two in the case of MDA, the frequency distribution for the total iterations is not especially skewed within the stability region of the IEnKS. This is evidenced by the small standard deviation, less than or equal to one, that defines the stability region for the scheme. Particularly, the IEnKS typically stabilizes around: (i) three iterations in the SDA, tuned inflation configuration; (ii) three to four iterations in the SDA, adaptive inflation configuration; and (iii) six to eight iterations in the MDA, tuned inflation configuration. Therefore, the SIEnKS is shown to make a reduction ranging between: (i) 2L; (ii) 2L to 3L; or (iii) 4L to 6L ensemble simulations of the estimator's cycle, on average, versus the IEnKS. While this is unremarkable for the SDA, tuned inflation configuration where the Lin-IEnkS performs similarly, this demonstrates a strong performance advantage of the SIEnKS in its target application, i.e., in settings with weakly nonlinear forecast error dynamics and other sources of nonlinearity dominating the DA cycle. This

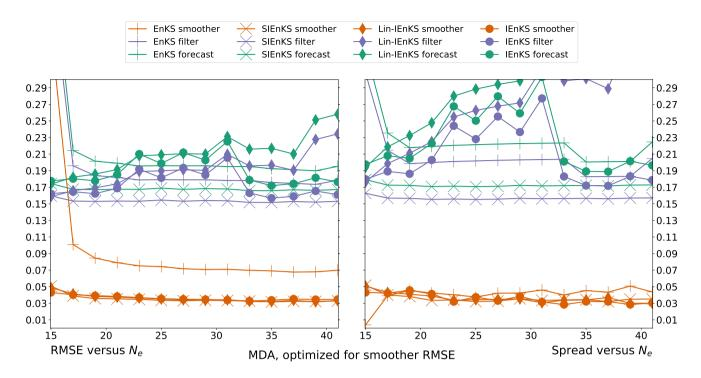


Figure 12. MDA, RMSE and spread versus ensemble size  $N_e$ , lag and inflation optimized for minimum smoother RMSE in Fig. 9.

an especially profound reduction for the MDA configuration, where the SIEnKS MDA scheme proves to be both the least expensive and the most stable / accurate estimator by far.

#### 5.4 Weakly nonlinear forecast error dynamics – nonlinear observations

1015

A primary motivating application for the SIEnKS is the scenario where the forecast error dynamics are weakly nonlinear but where the observation operator is weakly to strongly nonlinear. There are infinitely many possible ways how nonlinearity in the observation operator can be expressed, and the results are expected to strongly depend on the particular operator. In the following, we consider the operator in Eq. (101) for the ability to tune the strength of this effect with the parameter  $\gamma$ . In order to avoid conflating the effect of the nonlinearity in the hyper-parameter optimization and the nonlinearity in the observation operator, we suppress adaptive inflation in this section. In this case, SDA and MDA schemes are considered to compare how MDA can be used to temper the effects of local minima in the MAP estimation versus a nonlinear observation operator. We again choose  $\Delta t = 0.05$  to maintain weakly nonlinear forecast error dynamics. We restrict to  $N_e = 21$  as we expand the experimental parameters to include  $\gamma$ . The lag is varied as  $L \in \{1+3i\}_{i=0}^{27}$ .

Figure 14 demonstrates the effect of varying the nonlinearity in the observation operator, where strong differences once again emerge between the retrospective analysis of the MLES and the iterative schemes. The scale of the color map is raised to a max of 0.5, as a better performance can be achieved with the MLEF alone, as demonstrated by the MLES. In the MLES,



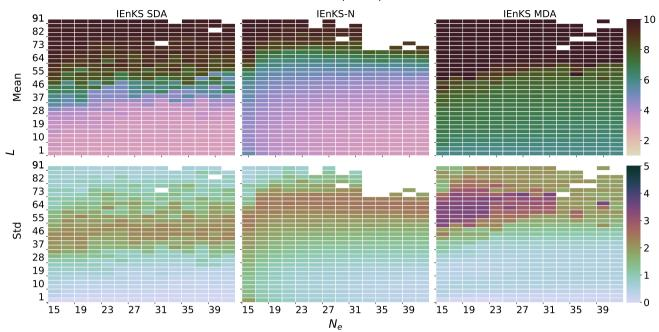


Figure 13. Iterations per cycle versus lag L in the vertical axis and ensemble size  $N_e$  in the horizontal axis. Mean (top panel) and standard deviation (bottom panel) of iterations used per cycle from simulations generating Figs. 5, 7 and 9 are presented.

the predictive and posterior forecast and analysis error increases almost uniformly in  $\gamma$ , but a very different picture emerges for the iterative smoothers. While the stability regions of the iterative schemes tend to shrink for larger  $\gamma$ , the accuracy of the estimators changes non-monotonically. Moreover, iteratively optimizing the filter cost function in the SIEnKS or the 4D-MAP 4D cost function in the IEnKS does not in and of itself guarantee a better performance than the Lin-IEnKS, due to the increasing presence of local minima. Particularly for the SIEnKS and the IEnKS with highly nonlinear observations, this optimization can also become deleterious to the estimator performance, with evidence of instability and catastrophic divergence in these regimes.

1020

1025

1030

In Fig. 15, we repeat the experimental configuration of Fig. 14 with the exception of using the MDA configuration. As seen in Fig. 9, MDA greatly extends the forecast / filter accuracy of the SIEnKS over the 4D-MAP-4D schemes. Multiple data assimilation in this context additionally weakens the effect of the assimilation step on the model simulation update step, smoothing the cost function contours and expanding the stability regions of all estimators.

Figure 16 presents tuned results from Fig. 15 where the lag and inflation are simultaneously optimized for the minimal forecast RMSE. In this context, we clearly see how the effect of varying  $\gamma$  is non-monotonic on the estimator accuracy for the iterative schemes. However, important differences also emerge in this configuration between the SIEnKS and the (Lin-)IEnKS. While the forecast and filter accuracy of these schemes remains indistinguishable for  $\gamma \leq 7$ , the smoother RMSE of the SIEnKS is almost uniformly lower than these other schemes for all  $\gamma$ . Interestingly, the degradation of the performance of the IEnKS

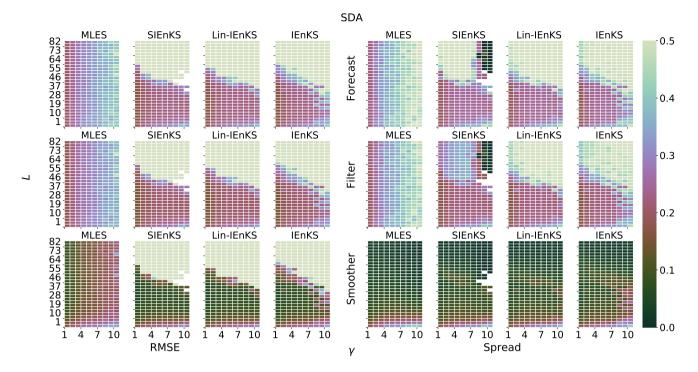


Figure 14. Lag length L vertical axis, nonlinearity parameter  $\gamma$  horizontal axis. SDA, tuned inflation, shift  $S=1, N_e=21$  and  $\Delta t=0.05$ .

for highly nonlinear observations,  $\gamma \geq 8$ , does not extend to either of the Lin-IEnkS or the SIEnKS in the MDA configuration. Whereas the iterative optimization of the 4D-MAP 4D cost function becomes susceptible to the effects of the local minima with large  $\gamma$ , the Lin-IEnKS remains stable for the full window of the  $\gamma$  presented here. Moreover, the SIEnKS demonstrates significantly improved smoother accuracy over the Lin-IEnKS while remaining at a lower leading order leading-order cost. This suggests that the sequential MDA scheme of the SIEnKS is better equipped to handle highly nonlinear observation operators than the 4D-MAP-4D formalism, which appears to suffer from a greater number of local minima.

#### 5.5 Weakly nonlinear forecast error dynamics – lag versus shift

1035

1045

Even for a linear observation operator and tuned inflation, a shift S>1 distinguishes the performance of each of the studied estimators. In this section, we fix  $\Delta t=0.05$  corresponding to weakly nonlinear forecast error dynamics and we vary  $L,S\in\{2,4,8,16,32,48,64,80,96\}$  to demonstrate these differences. For the iterative schemes, we only consider combinations of L divisible by S for compatibility with the MDA schemes. The EnKS is defined for arbitrary S< L, and all such configurations are presented for reference.

Recall the qualification that the EnKS and SIEnKS are designed to assimilate observations sequentially and synchronously in this work whereas the (Lin-)IEnKS assimilates observations asynchronously by default. When S=1 there is no distinction between asynchronous and synchronous assimilation, but in this section this distinction is borne in mind. Likewise, it is recalled

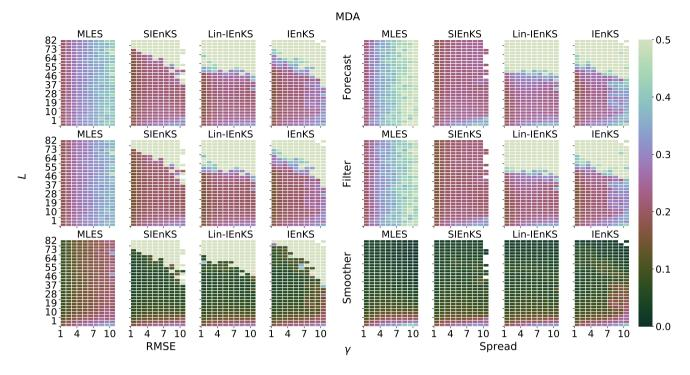


Figure 15. Lag length L vertical axis, nonlinearity parameter  $\gamma$  horizontal axis. MDA, tuned inflation, shift S=1,  $N_e=21$  and  $\Delta t=0.05$ . MLES SDA results presented here for reference.

that for the (Lin-)IEnKS with a shift S > 1, filter statistics are computed including the information from all observations  $y_{L:L-S+1}$  when making a filter estimate for states at times  $t_{S+1}, \dots, t_L$ . This arises from the asynchronous design of the IEnKS, whereas filter statistics are computed sequentially without future information in the SIEnKS.

1050

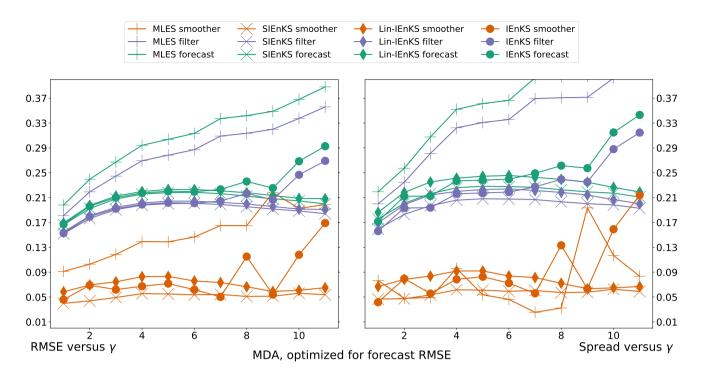
1055

1060

Figure 17 presents the heat plot of RMSE and spread for each estimator in the SDA configuration. We note that the EnKS for a fixed L has performance that is largely invariant with respect to changes in S, except for the special case where S = L. In this case, the non-overlapping DAWs impose that posterior estimates are constructed with fewer observations conditioning the final estimate than in overlapping DAWs. Otherwise, the stability regions of the iterative schemes are largely the same, with the SIEnKS only achieving a slight improvement over the Lin-IEnKS, and the IEnKS only slightly improving on the SIEnKS.

The SDA configuration is contrasted with Fig. 18 where we again see the apparent strengths of the SIEnKS MDA scheme. When MDA is introduced, all iterative schemes increase their respective stability regions to include longer lags and larger shifts of the DAW simultaneously. However, the SIEnKS has the largest stability region of all iterative estimators, extending to at least as large shifts as the other schemes for every lag setting. Likewise, the earlier distinction between the forecast and filter statistics of the SIEnKS and the 4D-MAP-4D schemes is readily apparent. Not only does the stability region of the SIEnKS improve over the other schemes, it is also generally more accurate in its predictive statistics at the end of long lag windows.

In order to get a finer picture of the effect of varying the shift S, we tune the lag and inflation simultaneously for each estimator for their minimal forecast RMSE given a fixed shift; we plot the results of this tuning in Fig. 19. Given that all



**Figure 16.** MDA, RMSE and spread versus  $\gamma$ , lag and inflation optimized for minimum forecast RMSE.

1070

1075

iterative estimators uniformly diverge for a shift  $S \geq 32$ , we only plot results for shifts in the range  $\{2^i\}_{i=0}^4$ . Several important features stand out in this plot. Firstly, we note that while optimizing the lag, the performance of the SIEnKS is almost invariant in the shift, similar to the performance of the EnKS . Particularly, this is because the sequential filter analysis of the SIEnKS constrains the growth of the filter and forecast errors as the DAW shifts. Indeed, prediction of states at times  $t_{L-S+1}, \cdots, t_L$  arise from a filter ensemble at the previous time point; in In the MDA scheme, the balancing weights for the observations of these newly introduced states in the DAW are, furthermore, all equal to one, equivalent to a standard ETKF filter analysis.

Secondly, we notice note that the filter estimates of the (Lin-)IEnKS actually improve with larger shifts – it should be noted, however, that this is partially however, this is an artifact of computing the filter statistics over all times  $t_{L-S+1}, \dots, t_L$  using the observations  $y_{L:L-S+1}$  simultaneously. This means that the filter estimates for all times except  $t_L$  actually contain future information. This is contrasted with the sequential analyses of the EnKS and the SIEnKS which only produce filter statistics with observations from past and current times.

Thirdly, we notice note that the Lin-IEnKS, while maintaining a similar prediction and filtering error to the IEnKS, is less stable and performs almost uniformly less accurate than the IEnKS in its smoothing estimates. The SIEnKS, moreover, tends to exhibit a slight improvement in stability and accuracy over the IEnKS therein.

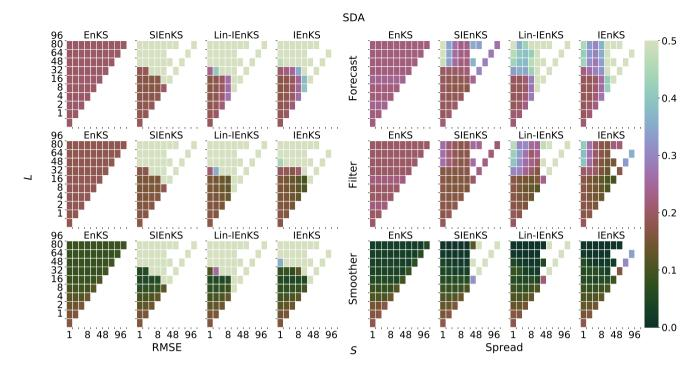


Figure 17. Lag length L vertical axis, shift S horizontal axis. SDA, tuned inflation, linear observations, ensemble size  $N_e = 21$ ,  $\Delta t = 0.05$ .

Finally, it is immediately apparent how S>1 strongly increases the prediction error for the 4D-MAP 4D estimators. The longer free forecasts for S>1, used to shift the DAW, accumulate errors such that, for  $S\geq 16$ , the Lin-IEnKS actually experiences filter divergence. The difference in the estimators' performances is once again a consequence of how observations are assimilated synchronously as in the EnKS / SIEnKS or asynchronously by default in the (Lin-)IEnKS.

1085

1090

Bearing all the above qualifications in mind, we analyze the performance of the estimators while varying the shift S. Firstly, for all experimental settings the leading order leading-order cost of the SIEnKS MDA scheme is fixed at 2L ensemble simulations, whereas for the other schemes the minimal cost is at 2L+S ensemble simulations. For configurations where S>1, the SIEnKS thus makes a dramatic cost reduction versus the other schemes in this aspect alone, requiring fewer ensemble simulations per cycle. We consider that the leading order leading-order cost for the Lin-IEnKS is similar to the SIEnKS for S=1, requiring only one more ensemble simulation per cycle. However, the SIEnKS with a shift S=16 maintains a prediction and posterior smoother error that is comparable to the Lin-/IEnKS for a shift of S=1. This implies that the SIEnKS can maintain performance similar to the S=1 IEnKS MDA scheme, while using one sixteenth of the total cycles needed by the IEnKS to pass over the same observations in real-time. If we assume that the observations can be assimilated synchronously, the above SIEnKS MDA scheme is thus able to run in its EnKS cycle over a long time series of observations while needing infrequent re-initalization with its smoothed estimates. For an online a real-time forecast cycle, where the computational cost / prediction accuracy trade-off trade-off is the most important consideration, this once again demonstrates how the SIEnKS can balance

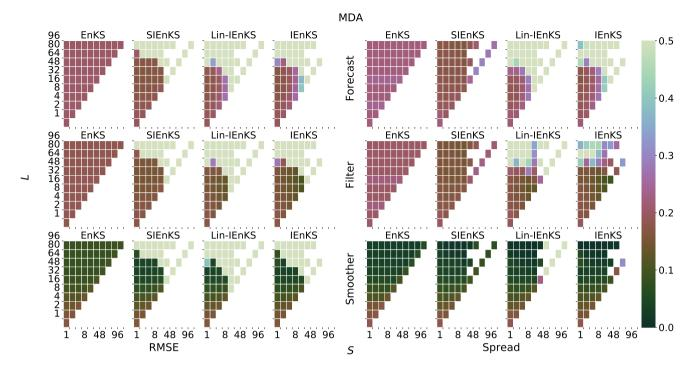


Figure 18. Lag length L vertical axis, shift S horizontal axis. MDA, tuned inflation, linear observations, ensemble size  $N_e = 21$ ,  $\Delta t = 0.05$ . EnKS SDA results presented here for reference.

this trade-offtrade-off, performing as well and often better than other fully iterative 4D estimators with a substantially lower leading-order cost. Not only is each cycle less expensive in the SIEnKS than in the (Lin-)IEnKS, but the SIEnKS reduces the number of required cycles by an order of magnitude.

#### 5.6 Strongly nonlinear forecast error dynamics – lag versus $\Delta t$

1100

In all other numerical benchmarks, we focus on the scenario that the SIEnKS is designed for—namely, i.e., DA cycles in which the forecast error evolution is weakly nonlinear. In this section, we instead demonstrate the limits of our single-iteration formalism the SIEnKS when the forecast error dynamics dominate the nonlinearity of the DA cycle. Specifically, we We vary  $\Delta t \in \{0.05 \times i\}_{i=1}^{10}$  while the ensemble size  $N_e = 21$  and the shift S = 1 are fixed. The lag is varied as  $L \in \{1+3i\}_{i=0}^{17}$ . We neglect nonlinear observation operators in this section, though we include the finite-size adaptive inflation formalism, which is itself designed to ameliorate the increasing nonlinearity in the forecast error dynamics. Single data assimilation and MDA configurations are considered for the iterative schemes as usual.

Figure 20 demonstrates the effect of the increasing nonlinearity of the forecast error evolution with tuned inflation. Due to the extreme nonlinearity for large  $\Delta t$ , we raise the heat map scale for the RMSE and spread to 1.0, as an absolute cut-off between acceptable filter performance and filter divergence. Several features become apparent with the increasing forecast nonlinearity.

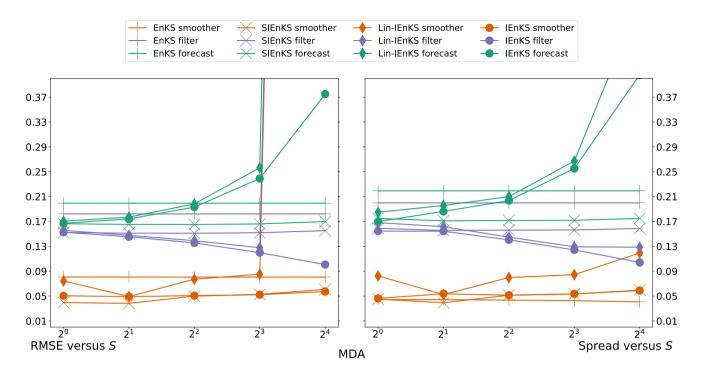


Figure 19. MDA, RMSE and spread versus shift S, lag L optimized for minimum forecast RMSE in Fig. 18.

1120

Firstly, the EnKS, which has performance dependent on the standard ETKF cycle, is fully divergent for  $\Delta t \geq 0.2$ . This is contrasted with all iterative schemes which maintain adequate performance for  $\Delta t \leq 0.25$ . We note that the performance of the SIEnKS and the Lin-IEnKS, in this first scenario, are nearly identical; this corresponds to the fact that they are formally equivalent in this setting. However, appropriately, it is the fully iterative 4D IEnKS that maintains the most stable and accurate performance over the range of forecast lengths. Indeed, this demonstrates the benefit precisely of the iterative solution to 4D-MAP-4D cost function for moderately nonlinear, non-Gaussian DA.

In Fig. 21, we repeat the same experiments as in Fig. 20 but using the finite-size adaptive inflation, rather than tuned inflation, for each estimator. Once again, the efficacy of the finite-size formalism in ameliorating the nonlinearity of the forecast error dynamics is demonstrated. In particular, all schemes except the SIEnKS see an overall improvement in their stability region and often in their overall accuracy. The EnKS-N actually strongly outperforms the tuned inflation EnKS, extending an adequate filter performance as far as  $\Delta t \leq 0.35$ . Likewise, the IEnKS-N has a strongly enhanced stability region, though increasingly suffers from catastrophic filter divergence outside of this zone. Notably, whereas the SIEnKS-N outperformed the Lin-IEnKS-N for  $\Delta t = 0.05$ , the Lin-IEnKS-N generally yields better performance for moderately to strongly nonlinear forecast error dynamics. Indeed, the finite-size formalism appears to become incompatible with the design of the SIEnKS for strongly nonlinear forecast error dynamics, as suggested by the widespread ensemble collapse and catastrophic divergence.

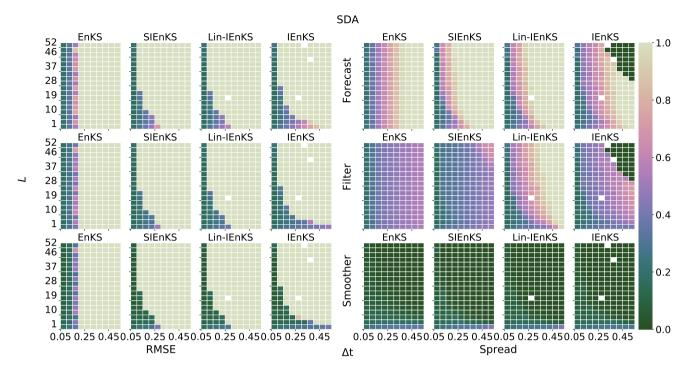


Figure 20. Lag length L vertical axis,  $\Delta t$  horizontal axis. SDA, tuned inflation, ensemble size  $N_e = 21$ .

1135

As a final experimental configuration, we consider how MDA affects the increasing nonlinearity of the forecast error dynamics. Figure 22 demonstrates the performance of these estimators in the MDA configuration with tuned inflation, where the
SDA results of the EnKS are pictured for reference. In particular, we see the usual increase in the estimators' stability regions
over the SDA configuration. However, the improvement of the SIEnKS over the Lin-IEnKS is marginal to non-existent for
moderately to strongly nonlinear forecast error dynamics. The fully iterative 4D IEnKS, furthermore, is again the estimator
with the largest stability region and greatest accuracy over a wide range of  $\Delta t$ .

The results in this section indicate that, while the SIEnKS is very successful in weakly nonlinear forecast error dynamics, the approximations used in this estimator strongly depend on the source of nonlinearity in the DA cycle. Particularly, when the nonlinearity of the forecast error dynamics dominates the DA cycle, the approximations of the SIEnKS break down. It is favorable thus to consider the Lin-IEnKS, or setting a low threshold for the iterations in the IEnKS, instead of applying the SIEnKS in this regime. Notably, as the finite-size inflation formalism is designed for a scenario different than the SIEnKS, one may consider instead designing adaptive covariance inflation in such a way that it exploits the design principles of the SIEnKS. Such a study goes beyond the scope of this work and will be considered later.

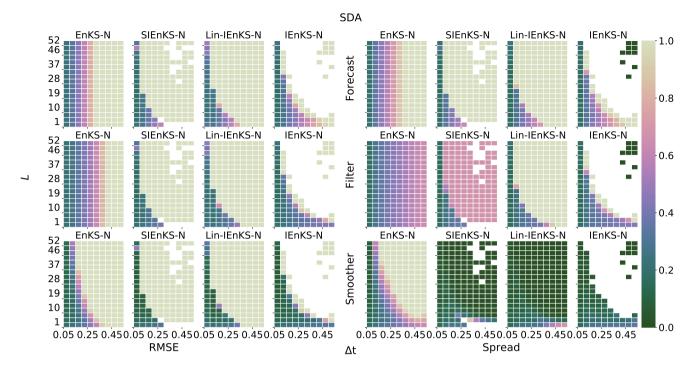


Figure 21. Lag length L vertical axis,  $\Delta t$  horizontal axis. SDA, adaptive inflation, ensemble size  $N_e = 21$ .

#### 6 Conclusion

1140

1145

In this long work, we achieve our work we achieve three primary objectives. Firstly, we provide a detailed review of the state-of-the-art for sequential, ensemble-variational Kalman filters and smoothers in perfect models with perfect model assumptions within the Bayesian MAP formalism of the IEnKS. Secondly, using this framework, we rigorously derive our single-iteration formalism as a novel approximation of the Bayesian MAP estimation, explaining how this relates to other well-known smoothing schemes and how its design is differentiated in a variety of contexts. Thirdly, using the high-performance numerical framework of DataAssimilationBenchmarks.jl (Grudzien et al., 2021), we extensively demonstrate how the SIEnKS has a unique advantage in balancing the computational cost / prediction accuracy trade-off trade-off in short-range forecast applications. Pursuant to this, we provide a cost analysis and pseudo-code for all of the schemes studied in this work, in addition to the open-source implementations available in the supporting Julia package. Together, this work provides a practical reference for a variety of topics at the state-of-the-art in ensemble-variational smoothing, which now includes our fully validated SIEnKS schemeKalman smoothing.

The rationale of the SIEnKS is, once again, to optimize an iterative efficiently perform a Bayesian MAP estimation in a cost-effective design for online real-time, short-range forecast applications, where the forecast error dynamics are weakly nonlinear. The central result in this study Our central result is the novel SIEnKS MDA scheme, which not only improves the forecast accuracy and posterior analysis stability in this regime, but also simultaneously reduces the leading order leading-order

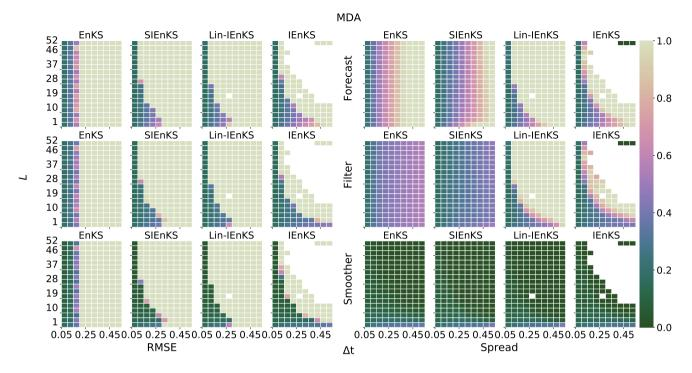


Figure 22. Lag length L vertical axis,  $\Delta t$  horizontal axis. MDA, tuned inflation, ensemble size  $N_e = 21$ .

1160

1165

cost versus the 4D-MAP MDA schemes under consideration. This novel traditional 4D MDA approach. This MDA scheme is demonstrated to produce significant performance advantages in the simple setting where there is a linear observation operator, and especially when the shift S can be taken greater than one. Not only is each cycle of the SIEnKS MDA scheme significantly less expensive than the other estimators for S > 1, the estimator performance while varying S tends to be invariant; this crucial aspect means that one can, in principle, reduce the number of cycles actually needed by the estimator to produce forecasts in real-time. Our scheme also appears better equipped than the  $\frac{4D-MAP-4D}{4D}$  MDA estimation to handle highly nonlinear observation operators, where it maintains greater accuracy and is more robust to the effects of local minima. Separately we find that, in our target regime, the single-iteration formalism is cost-effective for optimizing hyper-parameters of the estimation scheme, as with the SIEnKS-N.

The above successes of the SIEnKS come with three important qualifications, notably that: (i) we have focused on synchronous DAin this study, assuming that we can sequentially assimilate observations before producing a prediction step; (ii) we have not studied localization or hybridization, which are widely used in ensemble-based estimators to overcome the curse of dimensionality for realistic geophysical models; and (iii) we have relied upon the perfect model assumption, whereas realistic forecast settings include significant modelling errors. These restrictions come by necessity, to limit the scope of an already lengthy study. However, we note that the SIEnKS is capable of asynchronous DA, as already discussed in Sec. 4.4. Likewise, it is possible that some of the issues faced by the IEnKS in integrating localization / hybridization (Boc-

quet, 2016) may actually be ameliorated by the design principles of the SIEnKS. Domain localization, as in the LETKF (Hunt et al., 2007; Sakov and Bertino, 2011), is likely to have a satisfactory extension to the SIEnKS, where this may be applied directly in the filter step as usual. Assuming that the ensemble forecast dynamics are not highly nonlinear, the spatial correlations defining the observation domain truncation for the initial ensemble at  $t_0$  may, further, be well-approximated by the domains from the filter step but mapped by a linear, reverse-time-evolution over the DAW via an explicit or implicit adjoint model. Experiments suggest that a tuned radius for a smoother domain localization can be implemented successfully in an EnKS analysis (Nerger et al., 2014). However, there are also rich opportunities to iteratively optimize a localization hyper-parameter as with, e.g., the  $\alpha$ -trick (Lorenc, 2003) within the SIEnKS framework. Similarly, it is possible that an extension of the single-iteration formalism could provide a novel alternative to other iterative ensemble smoothers designed for model error, such as the IEnKS-Q (Sakov et al., 2018; Fillion et al., 2020), EnKS expectation maximization schemes (Pulido et al., 2018) or the family of OSA smoothers (Gharamti et al., 2015; Ait-El-Fquih et al., 2016; Raboudi et al., 2018) (Ait-El-Fquih and Hoteit, 2022).

For the reasons mentioned above, this initial study provides a number of novel directions in which our single-iteration formalism can be extended. Localization and hybridization are both prime targets to translate the benefits of the SIEnKS to an operational short-range forecasting setting. Likewise, asynchronous DA design is an important operational topic for this estimator, with a variety of possible ways that one might design such a system. In addition, noting. Noting that the finite-size adaptive inflation formalism is designed to perform in a different regime than the SIEnKS and is not fully compatible with MDA schemes, developing an adaptive inflation and / or model error estimation based on the design principles of the SIEnKS is an important direction of future study. Having currently demonstrated the initial success of this single-iteration formalism, each of these above directions can be considered in a devoted work. We intend hope that the framework provided in this manuscript will guide these future studies, and will provide a robust basis of comparison for the SIEnKS with other schemes at the state-of-the-artfurther development of ensemble-variational Kalman filters and smoothers.

# Appendix A: Algorithm pseudo-code

## Algorithm 1 Ensemble transform (ET)

**Require:** Ensemble matrix  $\mathbf{E} \in \mathbb{R}^{N_x \times N_e}$ , observation map  $\mathcal{H}$ , observation error covariance  $\mathbf{R} \in \mathbb{R}^{N_y \times N_y}$  and observation vector  $\mathbf{y}$ 

- 1:  $\mathbf{Y} = \mathcal{H}(\mathbf{E})$
- 2:  $\hat{y} = \mathbf{Y} \mathbf{1} / N_e$
- 3:  $\mathbf{S} = \mathbf{R}^{-\frac{1}{2}} \left( \mathbf{Y} \hat{\mathbf{y}} \mathbf{1}^{\top} \right)$
- 4:  $\hat{\boldsymbol{\delta}} = \mathbf{R}^{-\frac{1}{2}} \left( \boldsymbol{y} \hat{\boldsymbol{y}} \right)$
- 5:  $\nabla \widetilde{\mathcal{J}} = -\mathbf{S}^{\top} \hat{\boldsymbol{\delta}}$
- 6:  $\widetilde{\mathbf{\Xi}}_{\widetilde{\tau}} = (N_e 1)\mathbf{I}_{N_e} + \mathbf{S}^{\top}\mathbf{S}$
- 7:  $\boldsymbol{w} = -\widetilde{\boldsymbol{\Xi}}_{\widetilde{\mathcal{J}}}^{-1} \nabla \widetilde{\mathcal{J}}$
- 8:  $\mathbf{T} = \widetilde{\mathbf{\Xi}}_{\widetilde{\mathcal{J}}}^{-\frac{1}{2}}$
- 9: return T, w

## Algorithm 2 Random mean-preserving orthogonal matrix (RO)

**Require:** Ensemble size  $N_e$ , let QR represents the QR algorithm.

- 1: Let  $\mathbf{Q} \in \mathbb{R}^{(N_e-1) \times (N_e-1)}$  with entries drawn iid from  $\mathcal{N}(0,1)$
- 2:  $\mathbf{Q}, \mathbf{R} = QR(\mathbf{Q})$
- 3:  $\mathbf{U} = \begin{pmatrix} 1 & 0 \\ 0 & \mathbf{Q} \end{pmatrix}$
- 4: Let  $\{a_i\}_{i=1}^{N_e}$  be an arbitrary orthogonal basis of  $\mathbb{R}^{N_e}$  up to the requirement that  $a_1 = 1/\sqrt{N_e}$ ; let  $\mathbf{A} = [a_i]_{i=1}^{N_e}$
- 5: return  $\mathbf{U} = \mathbf{A}\mathbf{U}\mathbf{A}^{\top}$

# Algorithm 3 Ensemble update (EU)

**Require:** Ensemble matrix  $\mathbf{E} \in \mathbb{R}^{N_x \times N_e}$ , transform  $\mathbf{T}$ , weights  $\boldsymbol{w}$  and mean-preserving orthogonal matrix  $\mathbf{U}$ .

- 1:  $\hat{x} = \mathbf{E} \mathbf{1} / N_e$
- 2:  $\mathbf{X} = \mathbf{E} \hat{\boldsymbol{x}} \mathbf{1}^{\top}$
- 3: return  $\mathbf{E} = \hat{\boldsymbol{x}} \mathbf{1}^{\top} + \mathbf{X} \left( \boldsymbol{w} \mathbf{1}^{\top} + \sqrt{N_e 1} \mathbf{T} \mathbf{U} \right)$

## Algorithm 4 Covariance inflation (CI)

**Require:** Ensemble matrix  $\mathbf{E} \in \mathbb{R}^{N_x \times N_e}$ , inflation  $\lambda$ .

1: 
$$\hat{x} = \mathbf{E} \mathbf{1} / N_e$$

2: 
$$\mathbf{X} = \mathbf{E} - \hat{x} \mathbf{1}^{\top}$$

3: **return** 
$$\mathbf{E} = \hat{\boldsymbol{x}} \mathbf{1}^{\top} + \lambda \mathbf{X}$$

### Algorithm 5 ETKF

**Require:** Observation  $y_1$ , filter ensemble  $\mathbf{E}_0^{\mathrm{filt}} \in \mathbb{R}^{N_x \times N_e}$ , inflation  $\lambda$ .

Require: Let ET, RO, EU and CI represent Algorithms 1, 2, 3 and 4, respectively.

1: 
$$\mathbf{E}_{1}^{\mathrm{fore}} = \mathcal{M}_{1}\left(\mathbf{E}_{0}^{\mathrm{filt}}\right)$$

2: 
$$\mathbf{T}, \boldsymbol{w} = \mathrm{ET}\left(\mathbf{E}_{1}^{\mathrm{fore}}, \mathcal{H}_{1}, \mathbf{R}_{1}, \boldsymbol{y}_{1}\right)$$

3: 
$$\mathbf{U} = \mathrm{RO}(N_e)$$

4: 
$$\mathbf{E}_{1}^{\mathrm{filt}} = \mathrm{EU}\left(\mathbf{E}_{1}^{\mathrm{fore}}, \mathbf{T}, \boldsymbol{w}, \mathbf{U}\right)$$

5: 
$$\mathbf{E}_{1}^{\text{filt}} = \text{CI}\left(\mathbf{E}_{1}^{\text{filt}}, \lambda\right)$$

**Require:** Store  $\mathbf{E}_0^{\mathrm{filt}} := \mathbf{E}_1^{\mathrm{filt}}$  for the next cycle

## **Algorithm 6** Lag L, shift S, EnKS

**Require:** Lag= L, shift= S, observations  $y_{L:L-S+1}$ , smoother ensemble states  $\mathbf{E}_{L-S:0}^{\mathrm{smth}}$ , ensemble size  $N_e$ , inflation  $\lambda$ .

Require: Let ET, RO, EU and CI represent Algorithms 1, 2, 3 and 4 respectively.

1: 
$$\mathbf{E}_{L-S}^{\mathrm{filt}} := \mathbf{E}_{L-S}^{\mathrm{smth}}$$

2: for 
$$k \in \{L-S+1, \cdots, L\}$$
 do

3: 
$$\mathbf{E}_k^{ ext{fore}} = \mathcal{M}_k(\mathbf{E}_{k-1}^{ ext{filt}})$$

4: 
$$\mathbf{T}, \boldsymbol{w} = \mathrm{ET}\left(\mathbf{E}_k^{\mathrm{fore}}, \mathcal{H}_k, \mathbf{R}_k, \boldsymbol{y}_k\right)$$

5: 
$$\mathbf{U} = \mathrm{RO}(N_e)$$

6: 
$$\mathbf{E}_{k}^{\mathrm{filt}} = \mathrm{EU}\left(\mathbf{E}_{k}^{\mathrm{fore}}, \mathbf{T}, \boldsymbol{w}, \mathbf{U}\right)$$

7: for 
$$j \in \{0, \cdots, k-1\}$$
 do

8: 
$$\mathbf{E}_{i}^{\text{smth}} = \text{EU}\left(\mathbf{E}_{i}^{\text{smth}}, \mathbf{T}, \boldsymbol{w}, \mathbf{U}\right)$$

9: end for

10: 
$$\mathbf{E}_{k}^{\mathrm{filt}} = \mathrm{CI}\left(\mathbf{E}_{k}^{\mathrm{filt}}, \lambda\right)$$

11: 
$$\mathbf{E}_k^{\mathrm{smth}} := \mathbf{E}_k^{\mathrm{filt}}$$

**12: end for** 

**Require:** Store  $\mathbf{E}^{\mathrm{smth}}_{L-S:0} := \mathbf{E}^{\mathrm{smth}}_{L:S}$  for the next cycle

## Algorithm 7 Gauss-Newton, lag L shift S IEnKS, SDA transform version

```
Require: Lag= L, shift=S, observations y_{L:L-S+1}.
                                                                                                                                                          17:
                                                                                                                                                                        \boldsymbol{w} := \boldsymbol{w} - \Delta \boldsymbol{w}
Require: \mathbf{E}_0^{\mathrm{smth}} \in \mathbb{R}^{N_e \times N_e}
                                                                                                                                                          18:
                                                                                                                                                                        j := j + 1
Require: Let RO, EU and CI represent algorithms 2, 3 and 4 re-
                                                                                                                                                                        if \|\Delta w\| < \text{tol or } j = j_{\text{max}} then
                                                                                                                                                          19:
         spectively.
                                                                                                                                                          20:
                                                                                                                                                                               break loop
Require: Parameters tol, j_{\text{max}}, inflation \lambda.
                                                                                                                                                          21:
                                                                                                                                                                        else
                                                                                                                                                                             \mathbf{T} = \widetilde{\mathbf{\Xi}}_{\widetilde{\mathbf{	au}}}^{-rac{1}{2}}
   1: T := I_{N_e}
                                                                                                                                                          22:
  2: \mathbf{E}_0 := \mathbf{E}_0^{\mathrm{smth}}
                                                                                                                                                                             \mathbf{E}_0 = \mathrm{EU}\left(\mathbf{E}_0^{\mathrm{smth}}, \mathbf{T}, oldsymbol{w}, \mathbf{I}_{N_e}
ight)
                                                                                                                                                          23:
  3: j = 0, w = 0
                                                                                                                                                          24:
                                                                                                                                                                        end if
  4: loop
                                                                                                                                                          25: end loop
                                                                                                                                                         26: \mathbf{T} = \widetilde{\mathbf{\Xi}}_{\widetilde{\tau}}^{-\frac{1}{2}}
               for k \in \{1, \cdots, L\} do
                     \mathbf{E}_k = \mathcal{M}_k(\mathbf{E}_{k-1})
                                                                                                                                                          27: U = RO(N)
   6:
                                                                                                                                                         28: \mathbf{E}_0 := \mathrm{EU}\left(\mathbf{E}_0^{\mathrm{smth}}, \mathbf{T}, \boldsymbol{w}, \mathbf{U}\right)
                    if k \in \{L-S+1,\cdots,L\} then
   7:
   8:
                          \mathbf{Y}_k = \mathcal{H}_k(\mathbf{E}_k)
                                                                                                                                                          29: for k = 1, \dots, L + S do
                          \hat{\boldsymbol{y}}_k = \mathbf{Y}_k \mathbf{1}/N_e
                                                                                                                                                          30: \mathbf{E}_k = \mathcal{M}_k(\mathbf{E}_{k-1})
                          \mathbf{S}_k = \mathbf{R}_k^{-rac{1}{2}} \left(\mathbf{Y}_k - \hat{oldsymbol{y}}_k \mathbf{1}^	op 
ight) \mathbf{T}^{-1}
 10:
                                                                                                                                                          31: end for
                          \hat{oldsymbol{\delta}}_k = \mathbf{R}_k^{-rac{1}{2}} \left( oldsymbol{y}_k - \hat{oldsymbol{y}}_k 
ight)
                                                                                                                                                         32: \mathbf{E}_{L-S:0}^{\text{smth}} := \mathbf{E}_{L-S:0}
11:
                                                                                                                                                         33: \mathbf{E}_{L:L-S+1}^{\text{filt}} := \mathbf{E}_{L:L-S+1}
                     end if
12:
                                                                                                                                                          34: \mathbf{E}_{L+S:L+1}^{\text{fore}} := \mathbf{E}_{L+S:L+1}
              end for
 13:
             \nabla \widetilde{\mathcal{J}} = (N_e - 1) \boldsymbol{w} - \sum_{k=L-S+1}^{L} \mathbf{S}_k^{\top} \hat{\boldsymbol{\delta}}_k
                                                                                                                                                          35: \mathbf{E}_{S}^{\text{smth}} = \text{CI}\left(\mathbf{E}_{S}^{\text{smth}}, \lambda\right)
           \widetilde{\mathbf{\Xi}}_{.\widetilde{\mathcal{I}}} = (N_e - 1)\mathbf{I}_{N_e} + \sum_{k=L-S+1}^{L} \mathbf{S}_k^{\top} \mathbf{S}_k
                                                                                                                                                         Require: \mathbf{E}_0^{\mathrm{smth}} := \mathbf{E}_S^{\mathrm{smth}} for the next cycle.
15:
              \Delta \boldsymbol{w} = \widetilde{\boldsymbol{\Xi}}_{\widetilde{\mathcal{T}}}^{-1} \nabla \widetilde{\mathcal{T}}
 16:
```

# Algorithm 8 Lag L shift S SIEnKS, SDA version

**Require:** Lag= L, shift= S, observations  $y_{L:L-S+1}$ , ensemble states  $\mathbf{E}_0^{\text{smth}}$  and  $\mathbf{E}_{L-S}^{\text{smth}}$ , inflation  $\lambda$ .

Require: Let ET, RO, EU and CI represent Algorithms 1, 2, 3 and 4, respectively.

1: 
$$\mathbf{E}_{L-S}^{\mathrm{filt}} := \mathbf{E}_{L-S}^{\mathrm{smth}}$$

2: **for** 
$$k \in \{L - S + 1, \dots, L\}$$
 **do**

3: 
$$\mathbf{E}_k^{\text{fore}} = \mathcal{M}_k(\mathbf{E}_{k-1}^{\text{filt}})$$

4: 
$$\mathbf{T}, \boldsymbol{w} = \mathrm{ET}\left(\mathbf{E}_k^{\mathrm{fore}}, \mathcal{H}_k, \mathbf{R}_k, \boldsymbol{y}_k\right)$$

5: 
$$\mathbf{U}_k = \mathrm{RO}(N)$$

6: 
$$\mathbf{E}_k^{\text{filt}} = \text{EU}\left(\mathbf{E}_k^{\text{fore}}, \mathbf{T}, \boldsymbol{w}, \mathbf{U}_k\right)$$

7: 
$$\mathbf{E}_0^{\text{smth}} = \text{EU}\left(\mathbf{E}_0^{\text{smth}}, \mathbf{T}, \boldsymbol{w}, \mathbf{U}_k\right)$$

8: end for

9: 
$$\mathbf{E}_0^{\mathrm{smth}} := \mathrm{CI}\left(\mathbf{E}_0^{\mathrm{smth}}, \lambda\right)$$

10: **for** 
$$k = 1, \dots, L$$
 **do**

11: 
$$\mathbf{E}_k^{\mathrm{smth}} = \mathcal{M}_k^{\mathrm{smth}}(\mathbf{E}_{k-1})$$

12: **end for** 

**Require:**  $\mathbf{E}_0^{\mathrm{smth}} := \mathbf{E}_S^{\mathrm{smth}}, \mathbf{E}_{L-S}^{\mathrm{smth}} := \mathbf{E}_L^{\mathrm{smth}}$  for the next cycle.

# Algorithm 9 Maximum Likelihood Ensemble Transform (MLET)

**Require:** Ensemble matrix  $\mathbf{E} \in \mathbb{R}^{N_x \times N_e}$ , observation map  $\mathcal{H}$ , observation error covariance  $\mathbf{R} \in \mathbb{R}^{N_y \times N_y}$  and observation vector  $\mathbf{y}$ .

**Require:** Parameters tol,  $j_{\text{max}}$ 

- 1: Require:
- 2:  $T = I_{N_e}$
- 3: j = 0, w = 0
- 4:  $\mathbf{E}_0 = \mathbf{E}$
- 5: **loop**
- 6:  $\mathbf{Y} = \mathcal{H}(\mathbf{E})$
- 7:  $\hat{\boldsymbol{y}} = \mathbf{Y}\mathbf{1}/N_e$
- 8:  $\mathbf{S} = \mathbf{R}^{-\frac{1}{2}} \left( \mathbf{Y} \hat{\boldsymbol{y}} \mathbf{1}^{\top} \right) \mathbf{T}^{-1}$
- 9:  $\hat{\boldsymbol{\delta}} = \mathbf{R}^{-\frac{1}{2}} (\boldsymbol{y} \hat{\boldsymbol{y}})$
- 10:  $\nabla \widetilde{\mathcal{J}} = (N_e 1) \boldsymbol{w} \mathbf{S}^{\top} \hat{\boldsymbol{\delta}}$
- 11:  $\widetilde{\mathbf{\Xi}}_{\widetilde{\mathcal{J}}} = (N_e 1)\mathbf{I}_{N_e} + \mathbf{S}^{\top}\mathbf{S}$
- 12:  $\Delta \boldsymbol{w} = \widetilde{\boldsymbol{\Xi}}_{\widetilde{\mathcal{J}}}^{-1} \nabla \widetilde{\mathcal{J}}$
- 13:  $\boldsymbol{w} := \boldsymbol{w} \Delta \boldsymbol{w}$
- 14: **if**  $\parallel \Delta w \parallel < \mathrm{tol}$  **or**  $j = j_{\mathrm{max}}$  **then**
- 15: break loop
- 16: **else**
- 17:  $\mathbf{T} = \widetilde{\mathbf{\Xi}}_{\widetilde{\tau}}^{-\frac{1}{2}}$
- 18:  $\mathbf{E} = \mathrm{EU}(\mathbf{E}_0, \mathbf{T}, \boldsymbol{w}, \mathbf{I}_{N_e})$
- 19: **end if**
- 20: end loop
- 21:  $\mathbf{T} = \widetilde{\mathbf{\Xi}}_{\widetilde{\mathcal{J}}}^{-\frac{1}{2}}$
- 22: **return T**, **w**

# Algorithm 10 Finite-size ensemble transform, Gauss-Newton approximation (FSET)

**Require:** Ensemble matrix  $\mathbf{E} \in \mathbb{R}^{N_x \times N_e}$ , observation map  $\mathcal{H}$ , observation error covariance  $\mathbf{R} \in \mathbb{R}^{N_y \times N_y}$  and observation vector  $\mathbf{y}$ .

**Require:** Parameters tol,  $j_{\text{max}}$ 

1: 
$$T = I_{N_e}$$

2: 
$$j = 0, w = 0$$

3: 
$$\mathbf{E}_0 = \mathbf{E}$$

4: 
$$\epsilon_{N_e} = 1 + 1/N_e$$
,  $N_{\text{eff}} = N_e + 1$ 

6: 
$$\mathbf{Y} = \mathcal{H}(\mathbf{E})$$

7: 
$$\hat{\boldsymbol{y}} = \mathbf{Y}\mathbf{1}/N_e$$

8: 
$$\mathbf{S} = \mathbf{R}^{-\frac{1}{2}} \left( \mathbf{Y} - \hat{\mathbf{y}} \mathbf{1}^{\top} \right) \mathbf{T}^{-1}$$

9: 
$$\hat{\boldsymbol{\delta}} = \mathbf{R}^{-\frac{1}{2}} (\boldsymbol{y} - \hat{\boldsymbol{y}})$$

10: 
$$\zeta = 1/\left(\epsilon_{N_e} + \boldsymbol{w}^{\top} \boldsymbol{w}\right)$$

11: 
$$\nabla \widetilde{\mathcal{J}} = \zeta (N_{\text{eff}}) \boldsymbol{w} - \mathbf{S}^{\top} \hat{\boldsymbol{\delta}}$$

12: 
$$\widetilde{\mathbf{\Xi}}_{.\widetilde{\mathcal{T}}} = (N_e - 1)\mathbf{I}_{N_e} + \mathbf{S}^{\top}\mathbf{S}$$

13: 
$$\Delta \boldsymbol{w} = \widetilde{\boldsymbol{\Xi}}_{\widetilde{\mathcal{J}}}^{-1} \nabla \widetilde{\mathcal{J}}$$

14: 
$$\boldsymbol{w} := \boldsymbol{w} - \Delta \boldsymbol{w}$$

15: 
$$j := j + 1$$

16: **if** 
$$\parallel \Delta \boldsymbol{w} \parallel < \text{tol or } j = j_{\text{max}}$$
 then

19: 
$$\mathbf{T} = \widetilde{\mathbf{\Xi}}_{\widetilde{\mathcal{I}}}^{-\frac{1}{2}}$$

20: 
$$\mathbf{E} = \mathrm{EU}(\mathbf{E}_0, \mathbf{T}, \boldsymbol{w}, \mathbf{I}_{N_e})$$

23: 
$$\zeta = 1/(\epsilon_N + \boldsymbol{w}^\top \boldsymbol{w})$$

24: 
$$\widetilde{\mathbf{\Xi}}_{\widetilde{\mathcal{J}}} = N_{\mathrm{eff}} \left( \zeta \mathbf{I}_N - 2 \zeta^2 \boldsymbol{w} \boldsymbol{w}^\top \right) + \mathbf{S}^\top \mathbf{S}$$

25: 
$$\mathbf{T} = \widetilde{\mathbf{\Xi}}_{\widetilde{\tau}}^{-\frac{1}{2}}$$

## Algorithm 11 Gauss-Newton, lag L shift S IEnKS-N, SDA transform version

**Require:** All lines are identical to Algorithm 7 with the exception of the following lines:

0: 
$$\epsilon_{N_e} = 1 + \frac{1}{N_e}, N_{\text{eff}} = N_e + 1$$

14: 
$$\zeta = 1/(\epsilon_{N_e} + \boldsymbol{w}^{\top} \boldsymbol{w}),$$

$$abla \widetilde{\mathcal{J}} = \zeta \left( N_{ ext{eff}} 
ight) oldsymbol{w} - \sum_{k=L-S+1}^L \mathbf{S}_k^ op \hat{oldsymbol{\delta}}_k$$

15: 
$$\widetilde{\mathbf{\Xi}}_{\widetilde{\mathcal{I}}} = (N_{\text{eff}} - 1)\mathbf{I}_N + \sum_{k=L-S+1}^L \mathbf{S}_k^{\top} \mathbf{S}_k$$

26: 
$$\zeta = 1/(\epsilon_{N_e} + \boldsymbol{w}^{\top} \boldsymbol{w}),$$

$$\widetilde{\mathbf{\Xi}}_{\widetilde{\mathcal{J}}} = N_{\text{eff}} \left( \zeta \mathbf{I}_{N_e} - 2 \zeta^2 \boldsymbol{w} \boldsymbol{w}^{\top} \right) + \sum_{k=L-S+1}^{L} \mathbf{S}_k^{\top} \mathbf{S}_k,$$

$$\mathbf{T} = \widetilde{\mathbf{\Xi}}_{\widetilde{\mathcal{J}}}^{-rac{1}{2}}$$

35:

## Algorithm 12 Lag L, shift S SIEnKS, MDA version

**Require:** Lag= L, shift= S, observations  $y_{L:1}$ , MDA conditional ensemble  $\mathbf{E}_0^{\mathrm{mda}}$ , ensemble size  $N_e$ , inflation  $\lambda$ .

**Require:** Let ET, RO, EU and CI represent Algorithms 1, 2, 3 and 4, respectively.

**Require:** Let  $\{\beta_k\}_{k=1}^L$  and  $\{\eta_k\}_{k=1}^L$  be the multiple data assimilation and balancing weights, respectively.

1: 
$$\mathbf{E}_0^{\mathrm{bal}} := \mathbf{E}_0^{\mathrm{mda}}$$

2: **for** 
$$k = 1, \dots, L$$
 **do**

3: 
$$\mathbf{U} = \mathrm{RO}(N_e)$$

4: 
$$\mathbf{E}_k^{\text{bal}} = \mathcal{M}_k(\mathbf{E}_{k-1}^{\text{bal}})$$

5: **if** 
$$k \in \{L - S + 1, \dots, L\}$$
 **then**

6: 
$$\mathbf{E}_{k}^{\text{fore}} := \mathbf{E}_{k}^{\text{bal}}$$

7: **end if** 

8: 
$$\mathbf{T}, \boldsymbol{w} = \mathrm{ET}\left(\mathbf{E}_k^{\mathrm{bal}}, \mathcal{H}_k, \mathbf{R}_k/\eta_k, \boldsymbol{y}_k\right)$$

9: 
$$\mathbf{E}_{k}^{\text{bal}} = \text{EU}\left(\mathbf{E}_{k}^{\text{bal}}, \mathbf{T}, \boldsymbol{w}, \mathbf{U}\right)$$

10: **if** 
$$k \in \{L - S + 1, \dots L\}$$
 **then**

11: 
$$\mathbf{E}_{h}^{\text{filt}} := \mathbf{E}_{h}^{\text{bal}}$$

12: **end if** 

13: **for** 
$$k = 0, \dots, k-1$$
 **do**

14: 
$$\mathbf{E}_k^{\mathrm{bal}} = \mathrm{EU}\left(\mathbf{E}_k^{\mathrm{bal}}, \mathbf{T}, \boldsymbol{w}, \mathbf{U}\right)$$

15: **end for** 

16: **if** k=S **then** 

17:  $\mathbf{E}_0^{\text{mda}} = \mathbf{E}_0^{\text{bal}}$ 

18:  $\mathbf{E}_{S}^{\mathrm{mda}} = \mathbf{E}_{h}^{\mathrm{bal}}$ 

19: **end if** 

20: **end for** 

21:  $\mathbf{E}_{0:L-S}^{\mathrm{smth}} := \mathbf{E}_{0:L-S}^{\mathrm{bal}}$ 

22: **for**  $k = S + 1, \dots, L$  **do** 

23:  $\mathbf{U} = \mathrm{RO}(N_e)$ 

24:  $\mathbf{E}_k^{\mathrm{mda}} = \mathcal{M}_k(\mathbf{E}_{k-1}^{\mathrm{mda}})$ 

25:  $\mathbf{T}, \boldsymbol{w} = \mathrm{ET}\left(\mathbf{E}_k^{\mathrm{mda}}, \mathcal{H}_k, \mathbf{R}_k/\beta_k, \boldsymbol{y}_k\right)$ 

26:  $\mathbf{E}_k^{\text{mda}} = \text{EU}\left(\mathbf{E}_k^{\text{mda}}, \mathbf{T}, \boldsymbol{w}, \mathbf{U}\right)$ 

27:  $\mathbf{E}_0^{\text{mda}} = \text{EU}\left(\mathbf{E}_0^{\text{mda}}, \mathbf{T}, \boldsymbol{w}, \mathbf{U}\right)$ 

28: end for

29:  $\mathbf{E}_0^{\mathrm{mda}} = \mathrm{CI}\left(\mathbf{E}_0^{\mathrm{mda}}, \lambda\right)$ 

30: **for**  $k = 1, \dots, S$  **do** 

31:  $\mathbf{E}_{h}^{\mathrm{mda}} = \mathcal{M}_{k}(\mathbf{E}_{h-1}^{\mathrm{mda}})$ 

**32: end for** 

**Require:** Store  $\mathbf{E}_0^{\mathrm{mda}} = \mathbf{E}_S^{\mathrm{mda}}$  for the next cycle

### Algorithm 13 Gauss-Newton, lag L shift S IEnKS, MDA transform version

```
Require: Lag= L, shift=S, observations y_{L:1}, conditional MDA
                                                                                                                                                                      \boldsymbol{w} := \boldsymbol{w} - \Delta \boldsymbol{w}
         ensemble \mathbf{E}_0^{\text{mda}}, ensemble size N_e.
                                                                                                                                                                      j := j + 1
                                                                                                                                                   22:
Require: Let RO, EU and CI represent algorithms 2, 3 and 4, re-
                                                                                                                                                   23:
                                                                                                                                                                      if \|\Delta w\| < \text{tol or } j = j_{\text{max}} then
         spectively.
                                                                                                                                                   24:
                                                                                                                                                                            break loop
Require: Let \{\beta_k\}_{k=1}^L and \{\eta_k\}_{k=1}^L be the multiple data assimila-
                                                                                                                                                   25:
                                                                                                                                                                       else
                                                                                                                                                                           \mathbf{T} = \widetilde{\mathbf{\Xi}}_{\widetilde{\sigma}}^{-\frac{1}{2}}
         tion and balancing weights, respectively.
                                                                                                                                                   26:
                                                                                                                                                                            \mathbf{E}_0 = \mathrm{EU}\left(\mathbf{E}_0^{\mathrm{mda}}, \mathbf{T}, \boldsymbol{w}, \mathbf{I}_{N_e}\right)
Require: Parameters tol, j_{\text{max}}, inflation \lambda.
                                                                                                                                                   27:
   1: T = I_{N_e}
                                                                                                                                                   28:
                                                                                                                                                                       end if
   2: j = 0, w = 0
                                                                                                                                                                 end loop
                                                                                                                                                   29:
                                                                                                                                                                 \mathbf{T} = \widetilde{\mathbf{\Xi}}_{\widetilde{\tau}}^{-\frac{1}{2}}
   3: for stage = 1, 2 do
                                                                                                                                                   30:
              \mathbf{E}_0 = \mathbf{E}_0^{\mathrm{mda}}
                                                                                                                                                                  \mathbf{U} = \mathrm{RO}(N_e)
  4:
                                                                                                                                                   31:
                                                                                                                                                                 \mathbf{E}_0 := \mathrm{EU}\left(\mathbf{E}_0^{\mathrm{mda}}, \mathbf{T}, \boldsymbol{w}, \mathbf{U}\right)
   5:
              if stage = 1 then
                                                                                                                                                   32:
   6:
                    \theta_k = \eta_k
                                                                                                                                                   33:
                                                                                                                                                                 if stage = 1 then
                                                                                                                                                                       for k = 1, \cdots, L + S do
   7:
              else
                                                                                                                                                   34:
                                                                                                                                                                            \mathbf{E}_k = \mathcal{M}_k(\mathbf{E}_{k-1})
                  \theta_k = \beta_k
   8:
                                                                                                                                                   35:
              end if
                                                                                                                                                                      end for
  9:
                                                                                                                                                   36:
                                                                                                                                                                      \mathbf{E}^{\mathrm{smth}}_{L-S:0} := \mathbf{E}_{L-S:0}
 10:
              loop
                                                                                                                                                   37:
                                                                                                                                                                      \mathbf{E}^{\mathrm{filt}}_{L:L-S+1} := \mathbf{E}_{L:L-S+1}
                    for k \in \{1, \cdots, L\} do
                                                                                                                                                   38:
11:
                                                                                                                                                                      \mathbf{E}_{L+1\cdot L+S}^{	ext{fore}} := \mathbf{E}_{L+S:L+1}
                         \mathbf{E}_k = \mathcal{M}_k(\mathbf{E}_{k-1})
 12:
                                                                                                                                                   39:
                          \hat{\boldsymbol{y}}_k = \mathcal{H}_k(\mathbf{E}_k)\mathbf{1}/N_e
 13:
                                                                                                                                                   40:
                                                                                                                                                                 end if
                          \mathbf{Y}_k = \mathcal{H}_k(\mathbf{E}_k)
 14:
                                                                                                                                                   41: end for
                        \mathbf{S}_{k} = \sqrt{	heta_{k}} \mathbf{R}_{k}^{-\frac{1}{2}} \left( \mathbf{Y}_{k} - \hat{oldsymbol{y}}_{k} \mathbf{1}^{	op} \right) \mathbf{T}^{-1} \ \hat{oldsymbol{\delta}}_{k} = \sqrt{	heta_{k}} \mathbf{R}_{k}^{-\frac{1}{2}} \left( oldsymbol{y}_{k} - \hat{oldsymbol{y}}_{k} 
ight)
                                                                                                                                                   42: for k = 1, \dots, S do
15:
                                                                                                                                                   43: \mathbf{E}_k = \mathcal{M}_k(\mathbf{E}_{k-1})
 16:
                    end for
17:
                                                                                                                                                   44: end for
                    \nabla \widetilde{\mathcal{J}} = (N_e - 1) \boldsymbol{w} - \sum_{k=L-S+1}^L \mathbf{S}_k^\top \hat{\boldsymbol{\delta}}_k
                                                                                                                                                  45: \mathbf{E}_{S}^{\mathrm{smth}} = \mathrm{CI}\left(\mathbf{E}_{S}^{\mathrm{smth}}, \lambda\right)
 18:
                    \widetilde{\mathbf{\Xi}}_{\widetilde{\mathcal{J}}} = (N_e - 1)\mathbf{I}_{N_e} + \sum_{k=L-S+1}^{L} \mathbf{S}_k^{\top} \mathbf{S}_k
                                                                                                                                                  Require: \mathbf{E}_0^{\mathrm{smth}} := \mathbf{E}_S^{\mathrm{smth}} for the next cycle.
 19:
                    \Delta \boldsymbol{w} = \widetilde{\boldsymbol{\Xi}}_{\widetilde{\tau}}^{-1} \nabla \widetilde{\mathcal{J}}
20:
```

Code availability. The current version of DataAssimilationBenchmarks.jl is available on the project Github:

https://github.com/cgrudz/DataAssimilationBenchmarks.jl

1200

and in the Julia General Registries under the Apache-2.0 License. The exact version of the package used to produce the results used in this paper is archived on Zenodo (Grudzien et al., 2021), as are scripts to process data and produce the plots for all the simulations presented in this paper.

Author contributions. CG mathematically derived the original SDA and MDA SIEnKS schemes. CG and MB together refined and improved upon these mathematical results for their final form. All numerical simulation code and plotting code was developed by CG, MB shared original Python code for the IEnKS and the finite-size formalism schemes which contributed to the development of the Julia code supporting this work. CG and MB worked together on all conceptual diagrams. All numerical experiments and benchmark configurations for the SIEnKS were devised together between CG and MB. The manuscript was written by CG with contributions from MB in refining the narrative and presentation of results in their final form.

Competing interests. The authors declare that they have no conflict of interest.

Acknowledgements. Special thanks go to Eric Olson, Grant Schissler and Mihye Ahn for high-performance computing support and logistics at the University of Nevada, Reno. Thanks go to Patrick Raanes for the open-source DAPPER Python package which was referenced at times for the development of DA schemes in Julia. Thanks go to the anonymous reviewer and Pavel Sakov who reviewed this manuscript, providing important suggestions and clarifications to improve this work. CEREA is a member of Institut Pierre-Simon Laplace.

#### References

- Ait-El-Fquih, B. and Hoteit, I.: Filtering with One-Step-Ahead Smoothing for Efficient Data Assimilation, in: Data Assimilation for 1210 Atmospheric, Oceanic and Hydrologic Applications (Vol. IV), edited by Park, S. K. and Xu, L., pp. 69–96, Springer, Cham, https://doi.org/10.1007/978-3-030-77722-7 1, 2022.
  - Ait-El-Fquih, B., Gharamti, M. E., and Hoteit, I.: A Bayesian consistent dual ensemble Kalman filter for state-parameter estimation in subsurface hydrology, Hydrology and Earth System Sciences, 20, 3289–3307, 2016.
  - Asch, M., Bocquet, M., and Nodet, M.: Data Assimilation: Methods, Algorithms, and Applications, SIAM, 2016.
- Bannister, R. N.: A review of operational methods of variational and ensemble-variational data assimilation, Q. J. R. Meteorol. Soc., 143, 607–633, 2017.
  - Bocquet, M.: Ensemble Kalman filtering without the intrinsic need for inflation, Nonlin. Processes Geophys., 18, 735–750, 2011.
  - Bocquet, M.: Localization and the iterative ensemble Kalman smoother, O. J. R. Meteorol. Soc., 142, 1075–1089, 2016.
- Bocquet, M. and Carrassi, A.: Four-dimensional ensemble variational data assimilation and the unstable subspace, Tellus A, 69, 1304 504, 2017.
  - Bocquet, M. and Sakov, P.: Combining inflation-free and iterative ensemble Kalman filters for strongly nonlinear systems, Nonlin. Processes Geophys., 19, 383–399, 2012.
  - Bocquet, M. and Sakov, P.: Joint state and parameter estimation with an iterative ensemble Kalman smoother, Nonlin. Processes Geophys., 20, 803–818, 2013.
- 1225 Bocquet, M. and Sakov, P.: An iterative ensemble Kalman smoother, O. J. R. Meteorol. Soc., 140, 1521–1535, 2014.
  - Bocquet, M., Raanes, P. N., and Hannart, A.: Expanding the validity of the ensemble Kalman filter without the intrinsic need for inflation, Nonlin. Processes Geophys., 22, 645, 2015.
  - Bocquet, M., Brajard, J., Carrassi, A., and Bertino, L.: Bayesian inference of chaotic dynamics by merging data assimilation, machine learning and expectation-maximization, Foundations of Data Science, 2, 55–80, 2020.
- 1230 Carrassi, A., Bocquet, M., Bertino, L., and Evensen, G.: Data Assimilation in the Geosciences-An overview on methods, issues and perspectives, WIREs Clim Change, e535., 2018.
  - Carrassi, A., Bocquet, M., Demaeyer, J., Grudzien, C., Raanes, P., and Vannitsem, S.: Data Assimilation for Chaotic Dynamics, in: Data Assimilation for Atmospheric, Oceanic and Hydrologic Applications (Vol. IV), edited by Park, S. K. and Xu, L., pp. 1–42, Springer, Cham, https://doi.org/10.1007/978-3-030-77722-7 1, 2022.
- 1235 Chen, Y. and Oliver, D. S.: Ensemble randomized maximum likelihood method as an iterative ensemble smoother, Mathematical Geosciences, 44, 1–26, 2012.
  - Corazza, M., Kalnay, E., Patil, D. J., Yang, S.-C., Morss, R., Cai, M., Szunyogh, I., Hunt, B. R., and Yorke, J. A.: Use of the breeding technique to estimate the structure of the analysis "errors of the day", Nonlin. Processes Geophys., 10, 233–243, 2003.
- Cosme, E., Verron, J., Brasseur, P., Blum, J., and Auroux, D.: Smoothing problems in a Bayesian framework and their linear Gaussian solutions, Mon. Wea. Rev., 140, 683–695, 2012.
  - Desbouvries, F., Petetin, Y., and Ait-El-Fquih, B.: Direct, prediction-and smoothing-based Kalman and particle filter algorithms, Signal processing, 91, 2064–2077, 2011.
  - Emerick, A. A. and Reynolds, A. C.: Ensemble smoother with multiple data assimilation, Computers & Geosciences, 55, 3–15, 2013.
  - Evensen, G.: Analysis of iterative ensemble smoothers for solving inverse problems, Computational Geosciences, 22, 885–908, 2018.

- 1245 Evensen, G. and Van Leeuwen, P. J.: An ensemble Kalman smoother for nonlinear dynamics, Mon. Wea. Rev., 128, 1852–1867, 2000.
  - Fertig, E. J., Harlim, J., and Hunt, B. R.: A comparative study of 4D-VAR and a 4D ensemble Kalman filter: Perfect model simulations with Lorenz-96, Tellus A, 59, 96–100, 2007.
  - Fillion, A., Bocquet, M., and Gratton, S.: Quasi-static ensemble variational data assimilation: a theoretical and numerical study with the iterative ensemble Kalman smoother, Nonlin. Processes Geophys., 25, 315–334, 2018.
- 1250 Fillion, A., Bocquet, M., Gratton, S., Görol, S., and Sakov, P.: An iterative ensemble Kalman smoother in presence of additive model error, SIAM/ASA J. Uncertainty Quantification, 8, 198–228, 2020.
  - Gharamti, M. E., Ait-El-Fquih, B., and Hoteit, I.: An iterative ensemble Kalman filter with one-step-ahead smoothing for state-parameters estimation of contaminant transport models, Journal of Hydrology, 527, 442–457, 2015.
  - Grudzien, C. and Bocquet, M.: A Tutorial on Bayesian Data Assimilation, arXiv preprint arXiv:2112.07704, 2021.
- 1255 Grudzien, C., Carrassi, A., and Bocquet, M.: Asymptotic forecast uncertainty and the unstable subspace in the presence of additive model error, SIAM/ASA J. Uncertainty Quantification, 6, 1335–1363, 2018.
  - Grudzien, C., Sandhu, S., and Jridi, A.: cgrudz/DataAssimilationBenchmarks.jl:, https://doi.org/10.5281/zenodo.5430619, 2021.
  - Gu, Y. and Oliver, D. S.: An iterative ensemble Kalman filter for multiphase fluid flow data assimilation, Spe Journal, 12, 438-446, 2007.
  - Harlim, J. and Hunt, B. R.: Four-dimensional local ensemble transform Kalman filter: numerical experiments with a global circulation model, Tellus A, 59, 731–748, 2007.
  - Hunt, B. R., Kalnay, E., Kostelich, E. J., Ott, E., Patil, D. J., Sauer, T., Szunyogh, I., Yorke, J. A., and Zimin, A. V.: Four-dimensional ensemble Kalman filtering, Tellus A, 56, 273–277, 2004.
  - Hunt, B. R., Kostelich, E. J., and Szunyogh, I.: Efficient data assimilation for spatiotemporal chaos: A local ensemble transform Kalman filter, Physica D: Nonlinear Phenomena, 230, 112–126, 2007.
- 1265 Iglesias, M. A., Law, K. J. H., and Stuart, A. M.: Ensemble Kalman methods for inverse problems, Inverse Problems, 29, 045 001, 2013.
  Jazwinski, A. H.: Stochastic Processes and Filtering Theory, Academic Press, New-York, 1970.
  - Kalnay, E. and Yang, S. C.: Accelerating the spin-up of ensemble Kalman filtering, Q. J. R. Meteorol. Soc., 136, 1644–1651, 2010.
  - Kalnay, E., Li, H., Miyoshi, T., Yang, S.-C., and Ballabrera-Poy, J.: 4-D-Var or ensemble Kalman filter? Tellus A, 59, 758–773, 2007.
- Kovachki, N. B. and Stuart, A. M.: Ensemble Kalman inversion: a derivative-free technique for machine learning tasks, Inverse Problems, 35, 095 005, 2019.
  - Liu, C., Xiao, Q., and Wang, B.: An Ensemble-Based Four-Dimensional Variational Data Assimilation Scheme. Part I: Technical Formulation and Preliminary Test, Mon. Wea. Rev., 136, 3363–3373, https://doi.org/10.1175/2008MWR2312.1, 2008.
  - Lorenc, A. C.: The potential of the ensemble Kalman filter for NWP—A comparison with 4D-Var, Q. J. R. Meteorol. Soc., 129, 3183–3203, 2003.
- 1275 Lorenz, E. N.: Predictability: A problem partly solved, in: Proc. Seminar on predictability, vol. 1, 1996.

- Lorenz, E. N. and Emanuel, K. A.: Optimal sites for supplementary weather observations: Simulation with a small model, J. Atmos. Sci., 55, 399–414, 1998.
- Mahalanobis, P.: On the generalized distance in statistics, National Institute of Science of India, 1936.
- Neal, R. M.: Sampling from multimodal distributions using tempered transitions, Statistics and computing, 6, 353–366, 1996.
- Nerger, L., Schulte, S., and Bunse-Gerstner, A.: On the influence of model nonlinearity and localization on ensemble Kalman smoothing, Q. J. R. Meteorol. Soc., 140, 2249–2259, https://doi.org/https://doi.org/10.1002/qj.2293, 2014.
  - Nocedal, J. and Wright, S.: Numerical optimization, Springer Science & Business Media, 2006.

- Pulido, M., Tandeo, P., Bocquet, M., Carrassi, A., and Lucini, M.: Stochastic parameterization identification using ensemble Kalman filtering combined with maximum likelihood methods, Tellus A, 70, 1442 099, 2018.
- 1285 Raanes, P. N.: On the ensemble Rauch-Tung-Striebel smoother and its equivalence to the ensemble Kalman smoother, Q. J. R. Meteorol. Soc., 142, 1259–1264, 2016.
  - Raanes, P. N., Bocquet, M., and Carrassi, A.: Adaptive covariance inflation in the ensemble Kalman filter by Gaussian scale mixtures, Q. J. R. Meteorol. Soc., 145, 53–75, https://doi.org/10.1002/qj.3386, 2019a.
- Raanes, P. N., Stordal, A. S., and Evensen, G.: Revising the stochastic iterative ensemble smoother, Nonlin. Processes Geophys., 26, 325–338, 2019b.
  - Raanes, P. N. et al.: nansencenter/DAPPER: Version 0.8, https://doi.org/10.5281/zenodo.2029296, 2018.
  - Raboudi, N. F., Ait-El-Fquih, B., and Hoteit, I.: Ensemble Kalman filtering with one-step-ahead smoothing, Mon. Wea. Rev., 146, 561–581, 2018.
- Sakov, P. and Bertino, L.: Relation between two common localisation methods for the EnKF, Computational Geosciences, 15, 225–237, 2011.
  - Sakov, P. and Oke, P. R.: A deterministic formulation of the ensemble Kalman filter: an alternative to ensemble square root filters, Tellus A, 60, 361–371, 2008a.
  - Sakov, P. and Oke, P. R.: Implications of the form of the ensemble transformation in the ensemble square root filters, Mon. Wea. Rev., 136, 1042–1053, 2008b.
- 1300 Sakov, P., Evensen, G., and Bertino, L.: Asynchronous data assimilation with the EnKF, Tellus A, 62, 24–29, 2010.
  - Sakov, P., Oliver, D. S., and Bertino, L.: An iterative EnKF for strongly nonlinear systems, Mon. Wea. Rev., 140, 1988–2004, 2012.
  - Sakov, P., Haussaire, J. M., and Bocquet, M.: An iterative ensemble Kalman filter in presence of additive model error, Q. J. R. Meteorol. Soc., 2018.
- Schillings, C. and Stuart, A. M.: Convergence analysis of ensemble Kalman inversion: the linear, noisy case, Applicable Analysis, 97, 1305 107–123, 2018.
  - Tandeo, P., Ailliot, P., Bocquet, M., Carrassi, A., Miyoshi, T., Pulido, M., and Zhen, Y.: A review of innovation-based methods to jointly estimate model and observation error covariance matrices in ensemble data assimilation, Mon. Wea. Rev., 148, 3973–3994, 2020.
  - Taylor, M. E.: Partial differential equations. 1, Basic theory, Springer, 1996.
- Tippett, M. K., Anderson, J. L., Bishop, C. H., Hamill, T. M., and Whitaker, J. S.: Ensemble square root filters, Mon. Wea. Rev., 131, 1485–1490, 2003.
  - Whitaker, J. S. and Loughe, A. F.: The relationship between ensemble spread and ensemble mean skill, Mon. Wea. Rev., 126, 3292–3302, 1998.
  - Yang, S.-C., Lin, K. J., Miyoshi, T., and Kalnay, E.: Improving the spin-up of regional EnKF for typhoon assimilation and forecasting with Typhoon Sinlaku (2008), Tellus A, 65, 20804, 2013.
- 1315 Zupanski, M.: Maximum likelihood ensemble filter: Theoretical aspects, Mon. Wea. Rev., 133, 1710–1726, 2005.
  - Zupanski, M., Navon, I. M., and Zupanski, D.: The Maximum Likelihood Ensemble Filter as a non-differentiable minimization algorithm, Q. J. R. Meteorol. Soc., 134, 1039–1050, 2008.