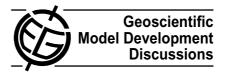
Geosci. Model Dev. Discuss., 3, 201–272, 2010 www.geosci-model-dev-discuss.net/3/201/2010/ © Author(s) 2010. This work is distributed under the Creative Commons Attribution 3.0 License.



This discussion paper is/has been under review for the journal Geoscientific Model Development (GMD). Please refer to the corresponding final paper in GMD if available.

A kinetic chemistry tagging technique and its application to modelling the stable isotopic composition of atmospheric trace gases

S. Gromov¹, P. Jöckel^{1,*}, R. Sander¹, and C. A. M. Brenninkmeijer¹

¹Atmospheric Chemistry Department, Max Planck Institute for Chemistry, P.O. Box 3060, 55020 Mainz, Germany
 ^{*} now at: Deutsches Zentrum für Luft-und Raumfahrt (DLR), Institut für Physik der Atmosphäre, Oberpfaffenhofen, 82234 Weßling, Germany
 Received: 12 February 2010 – Accepted: 17 February 2010 – Published: 23 February 2010

Correspondence to: S. Gromov (sergey.gromov@mpic.de)

Published by Copernicus Publications on behalf of the European Geosciences Union.



3, 201–272, 2010

A tagging technique and isotope chemistry modelling





Abstract

Isotope composition, in many cases, holds unique information on sources, chemical modification and sinks of atmospheric trace gases. Vital to the interpretation and use of an increasing number of isotope analyses is appropriate modelling. However, the

- exact implementation of isotopic information is a challenge, and often studies use simplifications which limit their applicability. Here we confer a thorough isotopic extension to MECCA, a comprehensive kinetic chemistry sub-model. To this end, we devise a generic tagging technique for the kinetic chemistry mechanisms implemented as the sub-submodel MECCA-TAG. The technique constitutes a diagnostic tool that can bene-
- fit the investigation of various aspects of kinetic chemistry schemes; at the same time, the designed numerical optimisation reduces the computational effort while keeping important details unaffected. We further focus specifically on the modelling of stable isotopic composition, including the required extensions of the approach. The results of MECCA-TAG are evaluated against the reference sub-submodel MECCA-DBL, which
- is implicitly full-detailed, but necessarily is sub-optimal in practical applications due to its high computational demands. Furthermore, we evaluate the elaborate carbon and oxygen isotopic mechanism by simulating the multi-isotope composition of CO and other trace gases in the CAABA/MECCA box-model. The mechanism realistically simulates the oxygen isotope composition of key species resulting from the interchange with
- 20 ozone and main atmospheric reservoirs, as well as the carbon isotope signature transfer. The model adequately reproduces the isotope chemistry features for CO under the limitation of the modelling domain. In particular, the mass-independently fractionated (MIF) composition of CO due to reactions of ozone with unsaturated hydrocarbons (a source effect) versus its intrinsic MIF enrichment induced in the removal reaction via evidetion by OLL is presented. As for the simulated conditions, the approximation of the source effect.
- ²⁵ oxidation by OH is assessed. As for the simulated conditions, the ozone source effect was found to be up to +1‰ in $\Delta^{17}O(CO)$. The versatile modelling framework we employ (the Modular Earth Submodel System, MESSy) opens the way for implementation of the novel detailed isotopic chemistry treatment in the three-dimensional atmospheric-

GMDD

3, 201–272, 2010

A tagging technique and isotope chemistry modelling





chemistry general circulation model EMAC. We therefore also present estimates of the computational gain obtained by the developed optimisations.

1 Introduction

- The use of stable isotope information in atmospheric chemistry research has made steady progress, and is expected to continue to do so driven not only by the upsurge in environmental research, but also due to important analytical developments in isotope measurement techniques. In contrast, modelling of isotope effects has been lagging behind to some degree and has been largely ad hoc with general schemes lacking so far. This situation is not very satisfactory particularly because many stable isotope studies contain the pertinent phase "constraining the budget" by which is meant "to use stable isotope information for better quantifying the budget calculation of trace gases". For that purpose however, the sufficiently complete representation of stable isotope ratios in atmospheric chemistry models is required. Without proper modelling, the isotope information does not really constrain a trace gas budget, but merely loads another
- poorly constrained trace gas budget on our plate, namely that of the minor isotope labelled trace gas, e.g. ¹³CH₄. Besides the "practical" application to constrain trace gas budgets, stable isotope research has its value in understanding several processes better. A case in point may be that although satellite information shows the tropospheric distribution of CO on global scale, isotopic composition information allows inferences
- at the process and source level. In this communication, we will introduce a generic method for isotope treatment in a comprehensive kinetic chemistry modelling system that is, due to its detail, suitable for accounting for both, process and source, levels. We will use CO as an example given its rich isotopic information, for ¹³C, ¹⁸O and additionally ¹⁷O whose variations in abundance do not follow those of ¹⁸O in a straight forward mass- dependent manner. This all eventually may be not only of considerable
 - forward mass- dependent manner. This all eventually may be not only of considerable importance studying its present budget but also its changes over the past using ice core material.

GMDD

3, 201–272, 2010

A tagging technique and isotope chemistry modelling





Historically, process- and budget-level isotope-enabled atmospheric chemistry models diverged embodying rather different levels of the respective chemistry of a particular modelling application. The process-oriented studies comprise comprehensive chemistry schemes accounting for isotopes and related isotope effects to a full detail level.

- ⁵ This resolves certain peculiarities of the isotopic chemistry, but typically induces computational strain on the modelling application. Firstly, one is compelled to simulate greatly enlarged chemical mechanism (i.e. set of species and equations, whose numbers grow as the isotopologues and isotopomers are considered separately). Secondly, some of the simplifications commonly used in kinetic chemistry modelling may be not
- ¹⁰ applicable for isotopes thus limiting usage of the reduced chemical schemes (see below). Consequently, the modelling domain is usually limited, e.g. to a column- or a box-model, frequently assisting only laboratory work. For instance, (Yung et al., 1991) at an early stage applied a one-dimensional photochemical model to study the heavy ¹⁸O isotope enrichment in stratospheric CO₂. They showed that a model calculation
- with an incorporated complex chemistry mechanism can account for the observed enrichment, and attributed its origin to the chemical exchange with ozone mediated by O(¹D), supporting the hypothesis of the chemical origin of the effect. In subsequent work (Yung et al., 1997) the model was refined using an expanded chemical scheme that accounted for ¹⁷O, the enrichment of which in O₃ does not follow that for ¹⁸O in the expected mass-dependent manner. The refined chemical mechanism (accounting
- for two rare isotopes, plus selected isotopomers) grew many times larger. The authors remarked that the calculations could be improved using a 2-D model, yet the computational accuracy of a greater order was needed for isotopic species.

Nonetheless, the main complicacy of isotope chemistry modelling lies in the intricate isotope composition transfer compared to the regular exchange. Not discerned in regular chemistry, different isotopes end up in different reaction products thus forming "isotopically" different pathways and shortcuts. An example of the latter is the isotope exchange reactions that affect the isotopic ratios of reacting species, but not their concentrations. A model study illustrating the significance of isotope exchange in

GMDD

3, 201–272, 2010

A tagging technique and isotope chemistry modelling





the atmosphere was done by (Lyons, 2001), who elaborated the mechanism including novel oxygen isotope exchange reactions. His simulations performed with the column-model predicted both, tropospheric and stratospheric, ozone-impelled enrichments for oxygenated short-lived radicals as well as notable mass-independent enrichment for stratospheric water through OH. The latter was shown to be enriched due to the isotope exchange with NO_x, rendering a notable influence of the isotope exchange on the result. Zahn et al. (2006) amended this result following with an extensive study on mul-

- tiple isotopes in stratospheric H_2O , which required a comprehensive mechanism for hydrogen and oxygen isotopes encompassing a large set of kinetic isotope effects (KIEs)
- ¹⁰ and isotope exchange reactions. They emphasised important peculiarities in isotope modelling, such as inapplicability of the "chemical families" concept. For instance, in common (non-isotopic) cases the conversion of one family member to another does not affect the abundance of the whole family; however, if in the course of the conversion chain the exchange with another isotope reservoir takes place, it alters the isotopic
- ¹⁵ composition of the entire family. The HO_x (= HO_2 +OH) family is an example in case, as HO_2 obtains its composition from molecular oxygen during the conversion from OH. Another trait of the isotope chemistry is that the isotopic composition transfer should be contemplated from the side of atoms rather than molecules. The isotopic composition is usually measured as the atomic ratio (i.e. of the rare isotope over the abundant one),
- ²⁰ whereas the reaction kinetics are calculated on the molecular basis. The removal of a particular isotope atom from the molecule (for example, D or H during the oxidation of CH₄ to HCHO) alters its isotope ratio specifically. Pieterse et al. (2009) refer to the importance of this counting effect in their study on hydrogen isotope chemistry utilising a statistical approach to calculate the deuterium KIEs and isotope branching factors based on the probabilities of abstraction of the D/H atoms in various reactions.

Abovementioned complications are, nevertheless, commonly overridden in the budget-level studies. The isotopic composition here serves as an additional constraint on the budget of a species composed of contributions from a set of emission classes associated with a given isotopic signature. The modelling domain covers scales from

GMDD

3, 201–272, 2010

A tagging technique and isotope chemistry modelling





zero-dimensional box-models to three-dimensional atmospheric transport models with implicit (i.e. isotopic signatures and effects are *approximated* from a set of chemical tracer values) or explicit chemistry calculation schemes. An eminent illustration of a box-scale modelling study combining budget- and process-level information with explicit chemistry is given by Gros et al. (2002). They present the original application of independent signals of ¹⁴C, ¹⁸O and ¹⁷O to differentiate the origin of various observed CO plume events. While the ¹⁴CO signature pointed to either biomass or fossil fuel combustion origin of the plume, the oxygen isotope enrichment allowed determining its "age" (i.e. time of exposure of a freshly emitted plume to photochemistry escorted by KIEs) upon assuming a certain composition of background CO. Another noteworthy "inter-scale" example (although with an emphasis on the atmosphere-biosphere interaction) is presented by (Cuntz et al., 2003) with a comprehensive atmospheric global circulation model (AGCM) development for ¹⁸O isotope variations in CO₂.

A large number of atmosphere modelling studies use isotope variations, e.g. in CO₂,
CH₄ or N₂O, to assess the interhemispheric, troposphere-stratosphere and biosphere exchange (see, for instance, Allan et al., 2001; Boering et al., 2004; Lassey et al., 1993; Liang et al., 2008; Liang and Yung, 2007; McCarthy et al., 2003; Quay et al., 1991). The key features practiced in similar studies are the comparative timescales of the atmospheric transport/mixing processes and isotope ratio variations in a given tracer conjointly with the facility in accounting for the isotope effects. To illustrate this,

- the isotopic composition of carbon in methane is relatively easy to parameterise since it has virtually no in situ (i.e. as a product of a chemical reaction) sources; thus, the isotopic composition is easily derived combining direct (surface) emission, transport and removal terms. Resorting to this concept in a similar manner for the other, more tan-
- gled species, most of implicit-chemistry transport models incorporate simplified isotopic chemistry parameterisations which account for the main chemical sources and sinks of the species (in so-called "net reactions" without consideration of the intermediates) accompanied by terminal KIEs (i.e. upon entering/exiting a "net reaction" chain). Unfortunately, such concept is not very suited for species that have various in situ sources

GMDD

3, 201–272, 2010

A tagging technique and isotope chemistry modelling





or for "net reactions" involving intermediates disparately acting in various chemical and physical regimes. Recalling examples above, it is difficult to accurately account for the isotopic exchange of a particular intermediate with other disjoined reservoirs, as well as for the other (of non-chemical origin) *individual* processes that alter the isotopic composition. These may be transport (e.g. the advection term is governed by the chemical gradient of the intermediate, but not the lump of them) or removal processes escorted by KIEs.

To put it in perspective of CO, its photochemical production, initiated by methane and other VOCs, proceeds via shared intermediates, some of which are removed due to wet scavenging or dry deposition. The methane reaction chain, parameterised with the "net reaction", can be written as (Manning et al., 1997):

 $CH_4 + OH \rightarrow \lambda CO + (products),$

5

10

where the yield λ approximates the effect of the chemistry regime and intermediates removal in the chain. The estimations of λ are hitherto inconsistent being derived or assumed in a number of calculations (see, for instance, l aligned and Crutzen, 1001).

- ¹⁵ assumed in a number of calculations (see, for instance, Lelieveld and Crutzen, 1991; Duncan et al., 2007). Bergamaschi et al. (2000) studied this parameter with threedimensional transport model incorporating implicit chemistry (i.e. as described above) and the inversion technique, to date the most extensive modelling study on CO carbon and oxygen isotopes. Since methane carbon possesses a very distinct isotopic
- ²⁰ signature in the atmosphere, the isotopic composition of CO is very sensitive to its input modulated by λ . The resulting synthesised composition attested significantly low yields, although this result may not be exclusive, since the (unknown) fractionation effects in the chain may explain the CO isotopic signatures even whilst λ equals unity. Unfortunately, the limitations caused by the approximation do not let to exercise the
- ²⁵ model results further, whereas a detailed chemistry scheme would be of benefit here. Indeed, if the intermediates are treated individually, the yield λ becomes a diagnostic variable since its effect is modelled explicitly. Moreover, tracing the composition of the intermediates, particularly the precursors of CO acting in the methane chain, may shed light upon the role of the potential KIEs there. The presence of the fractionation

3, 201–272, 2010

A tagging technique and isotope chemistry modelling





effect in the chain will cause intermediates to exhibit different compositions from that of methane, and the model can indicate which species are to be the sensitive ones, thus to be subjected to further experimental work.

- At present, models explicitly calculating chemistry hold the potential of providing detailed isotope chemistry treatment; it is shown by numerous studies, although not being represented in the segment of atmospheric chemistry global circulation models (AC-GCM) that are capable of handling comprehensive chemistry mechanisms. The advantage of the coupled AC-GCM system is also in its capability to account for physical processes affecting isotope ratios individually per species. The holdup expected
- ¹⁰ here is in the fact that isotopic extension brings the application on the verge of possibility to compute; even the technical preparation of the modelling application itself may be a painstaking job. The motivation of the work presented here is to give an isotope extension to the comprehensive kinetic chemistry model (that serves in the AC-GCM we actuate), to overcome the computational issues and facilitate the model configura-
- tion. The tagging technique proposed here (described in Sect. 2) is generic and is well suited for various kinetic chemistry investigations; it is intrinsically apt for stable isotope modelling as well. In Sect. 3 we review the isotope-specific side of the kinetic chemistry modelling with respect to the approximations that are introduced. Some aspects of the adaptation of the tagging technique to stable isotope chemistry modelling are
 given in Sect. 4. The focus of Sect. 5 is set on the model evaluation with illustrative examples followed by the performance analysis. Finally, model configuration aspects are sketched in Sect. 6.

2 The kinetic chemistry system tagging technique

2.1 The tagging framework

²⁵ The *tagging technique* described here is intended to serve as a diagnostic method applied to modelled kinetic chemistry systems. The concept of tagging implies that a

3, 201–272, 2010

A tagging technique and isotope chemistry modelling





given characteristic (not necessarily measurable in reality, but an imaginary "tag") is assigned to the molecules of a given subset of simulated chemical species. In addition to the regular quantitative information (i.e. species abundance), certain information related to the composition interchange can be obtained by tracing the distribution of the

- ⁵ "tags" transferred in chemical reactions from one species to another. This concept is analogous to the "tracer" techniques used in atmospheric transport modelling studies (for instance, see Jöckel et al., 2008), but accounts for processes that are induced by chemical interaction only. A common example of the "tracer" technique is the partitioning of selected species according to their emission region or source (e.g. compounds
- emitted by fossil fuel, biomass burning and vegetation) in an AGCM. In the chemical system certain species can be likewise "tagged". For instance, one can tag a certain species to assess its individual contribution to the budget of the others. Another prominent application is the isotopic tagging, when the presence of the rare isotope in the molecule constitutes indeed a natural intrinsic "tag". This isotope tagging is discussed complementary in the following.

We first declare the studied kinetic system as being *regular*. It incorporates the chemical *mechanism*, being a set of compartments (species) of molecules that interact via different pathways (chemical reactions) characterized by certain transfer speeds (reaction rates). The mechanism defines the resulting numerical system of ordinary differential equations (ODEs) with the species' concentrations as unknowns that must be solved (numerically integrated) to find the evolution of the species' concentrations in time from their given initial values. In this work we use MECCA (Module Efficiently Calculating the Chemistry of the Atmosphere, Sander et al., 2005) as the regular kinetic system and extend it by a flexible tagging procedure. MECCA is an atmospheric chem-

²⁵ istry sub-model based on a kinetic pre-processor (KPP, Sandu and Sander, 2006). KPP provides a set of robust and efficient chemistry kinetic system solvers allowing the simulation of chemical mechanisms of various complexities. MECCA is currently interfaced via the MESSy interface (Modular Earth Submodel System (Jöckel et al., 2005), to the photochemical 0-D (box) model CAABA/MECCA (Sander et al., 2010) and to the 3-

GMDD

3, 201–272, 2010

A tagging technique and isotope chemistry modelling





D atmospheric chemistry AC-GCM EMAC (ECHAM5/MESSy atmospheric chemistry, Jöckel et al., 2006). The tagging technique for MECCA presented here is implemented as the sub-sub-model MECCA-TAG according to the MESSy standard (Jöckel et al., 2005).

- ⁵ Due to the nature of its application, tagging is not intended to provide additional information on the significance of the various chemical pathways in the mechanism (as, for example, in Lehmann, 2004), which forms a different diagnostic method. Nevertheless, all chemical pathways (i.e. reactions) in the studied mechanism are accounted for to trace the net species' exchange. Although the number of different "tags" as such is not
- limited, we limit our approach to molecules that have not more than one single "tag" attached. All species' molecules are partitioned this way to disjoint subsets we term *tagging classes*. Molecules with the same "tag" belong to the same and only class. This allows us to define the (tagging) modelling problem as such that it still deals with quantitative (statistical) characteristics, namely the number of molecules of a certain
 class, rather than considering the tagging of each individual molecule. By definition,
- the total abundance of a species is represented by the sum of its molecules of all classes. Consequently, the resulting quantitative information one obtains is the *share* of each class in the entire budget of every species.

2.2 The modelling problem

- ²⁰ The tagging technique is designed to meet two criteria that define its applicability in complex and costly simulations. First, it should add minimum possible computational overhead to the entire simulated system. Second, it should be diagnostic (i.e. decoupled) in such a way that the regular system remains unaltered and produces (numerically) identical results while being tagged. However, as we will point out, the simulta-
- neous realisation of these two objectives forms a challenge. For a subset of *tagged species* one needs to formulate an approach that parameterises the chemical interaction of the molecules of each class in addition to the regular mechanism. The natural approach to this is to form a new kinetic system whose mechanism replicates only

GIV	IDD	
3, 201–272, 2010		
A tagging technique and isotope chemistry modelling		
S. Gromov et al.		
Title Page		
Abstract	Introduction	
Conclusions	References	
Tables	Figures	
I.	۶I	
•		
Back	Close	
Full Screen / Esc		
Printer-friendly Version		
Interactive Discussion		
Intéractive Discussion		



the set of necessary reactions, and includes sets of species representing each class of tagged species. To give an example, consider a subset of N species tagged into M classes. To create the kinetic tagging system, we pick out all *tagged reactions* in which these N tagged species act. Then we replicate these reactions M times in a new mechanism for every set of species of each class. If the number of tagged reactions

- ⁵ mechanism for every set of species of each class. If the number of tagged reactions equals R, the resulting mechanism should include in total N times M species and R times M reactions. Furthermore, by imposing the initial conditions from the regular system and additionally the species' classes distributions, we integrate the tagged system simultaneously with the regular one.
- ¹⁰ Unfortunately, in most cases it is not sufficient to replicate only the tagged reactions and species. To illuminate this, let us regard two reactions of different order. A unimolecular reaction

 $A \xrightarrow{\xi_1} \text{products}$

describes the decomposition of a species A. The reaction rate k_1 in [molecules cm⁻³ s⁻¹] is expressed as

$$\frac{d[\mathsf{A}]}{dt} = -k_1 = -\xi_1 \cdot [\mathsf{A}]$$

and depends only on the concentration [A] and the first-order rate coefficient ξ_1 [s⁻¹]. A bimolecular reaction

 $A + B \xrightarrow{\xi_2} \text{products}$

²⁰ describes the interaction of species A and B with the rate k_2 which depends on the concentration of both reactants and the second-order rate coefficient ξ_2 , in units of [molec⁻¹ cm³ s⁻¹]:

$$\frac{d[B]}{dt} = \frac{d[A]}{dt} = -k_2 = -\xi_2 \cdot [A][B]$$
(**)

GMDD

3, 201–272, 2010

A tagging technique and isotope chemistry modelling

S. Gromov et al.



(*)



Now suppose that species A is tagged. It is clear that the rates of those reactions replicating the unimolecular reaction in the tagged system are to be determined by concentrations of the respective "class" of species A. However, a problem arises with the bimolecular reaction when species B is *not* tagged and hence its concentration is

- ⁵ unknown, if only tagged species are replicated. We have to somehow add species B and all reactions it participates in to the new system. This will inevitably cause the same problem with non-tagged species paired in reactions with B, and so on. Finally, one may end up copying a large part of the regular mechanism plus enlarging the tagged part with *M* times more species and reactions between them.
- ¹⁰ Another perplexing case arises when both, A and B are tagged. How should one parameterise the way the educts of different classes react and contribute to the common products? Again, a natural way is to consider all possible combinations of possible reactants, class by class. This would require to add another 2^{M} reactions for each bimolecular reaction of two different species and some $M^{*}(M+1)/2$ reactions for any
- self-reacting species. Finally, albeit that the resulting tagging system is diagnostic and decoupled from the regular one, its kinetic mechanism grows to a great extent. For comprehensive mechanisms (which include many reactions and species to tag) the tagged system will become unwieldy, too large, and hence computationally impracticable to be simulated in 3-dimensional models.
- Here, we propose and describe an approximate solution to the problem which permits omitting species that are not tagged. The basic idea of the approach is to utilize the reaction rates k that are customarily calculated in course of the integration of the regular system. Indeed, in the above example, processing of the species A does not require the information about the concentration [B], if the rate k_2 is already known.
- ²⁵ However, at this stage the specific kinetic system formulation intervenes. The decoupled regular system is inaccessible while it is being integrated; one cannot retrieve the momentary value of k_2 but only its integral over a certain period of time. Nonetheless, as we will discuss, the latter can actually still be used under a number of assumptions. In addition, we will reconsider the species' composition exchange in higher order

GMDD

3, 201–272, 2010

A tagging technique and isotope chemistry modelling





reactions on the basis of pair exchange for the purpose of dealing clearly with the mentioned transfer ambiguities. This also allows effective optimisations to the final tagging kinetic system. Before proceeding, we note that appendix A gives a summary of the notations used.

5 2.3 Definitions and assumptions

Let us denote a subset of tagged species picked from the regular mechanism as

$$C = \{C_n\}, n = 1, \dots, N_S$$

and a subset of reactions between them as

 $R = \{R_r\}, r = 1, ..., N_R$

20

¹⁰ where N_S and N_R are the total number of tagged species and reactions, respectively. Any reaction of *R* can be unimolecular (thermal decomposition, photolysis or radioactive decay) or multi-molecular (bimolecular or termolecular reactions). For the purpose of tagging, it is important to discriminate how many tagged species are present among the *educts* (the reacting species). For a reaction with a single tagged educt, the composition transfer can be formulated as:

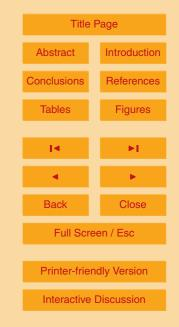
$$C_{\rho} \xrightarrow{k_r} \sum_{\rho \in \mathcal{P}_r} s_{r\rho} C_{\rho} \tag{1}$$

The notation of Eq. (1) resembles the common chemical reaction notation, but we mention only the tagged educts and products and apply the reaction rate k_r instead of the rate coefficient. So far, we will suppose k_r to be a defined momentary value in units of [molecules cm⁻³ s⁻¹]. In essence, Eq. (1) signifies that in course of the reaction R_r all its products P_r are being created from the educt species C_e at rate k_r . The coefficients s_{rp} designate the products' respective stoichiometric coefficients.

GMDD

3, 201-272, 2010

A tagging technique and isotope chemistry modelling





Now let us consider a reaction of two tagged educts:

$$C_e + C_n \xrightarrow{k_r} \sum_{p \in P_r} s_{rp} C_p$$

Here, the molecules of C_e and C_n are transferred with the same rate k_r and become distributed among the products. In fact, Eq. (2) can be rewritten as the composition of two single-educt reactions:

$$\begin{cases} C_e \xrightarrow{k_r} \sum_{p \in P_r} \eta_r^{e \to p} \cdot s_{rp} C_p \\ C_n \xrightarrow{k_r} \sum_{p \in P_r} \eta_r^{n \to p} \cdot s_{rp} C_p \end{cases}$$
(3)

where each pair of branching ratios $\eta_r^{n\to\rho}$ and $\eta_r^{e\to\rho}$ regulates the transfer of the molecules to the particular product C_ρ from C_n and C_e , respectively. To maintain the balance in Eq. (3) with respect to Eq. (2), the sum of ratios must be equal to unity for each product ρ :

$$\eta_r^{n \to \rho} + \eta_r^{e \to \rho} = \mathbf{1}$$

5

10

15

20

The ratios η are the additional information required for the tagging. For example, one can dispense the explicit creation of a certain product C_p from C_n by setting $\eta_r^{n \to p} = 1$ and $\eta_r^{e \to p} = 0$, accordingly. When the exact transmission of the molecules from the educts to the products is not known, the following setting is proposed:

$$\eta_r^{e \to \rho} = \frac{q_e}{q_e + q_n}, \\ \eta_r^{n \to \rho} = \frac{q_n}{q_e + q_n}$$
(4)

where q_n and q_e are the specific weights of the educts used to determine the stoichiometric coefficients in Eq. (2). Thus the branching ratios in Eq. (4) will define a proportional (e.g. to molecular mass or to atomic content) share of both educts in the products composition. GMDD

(2)

3, 201-272, 2010

A tagging technique and isotope chemistry modelling

Title Page	
Abstract	Introduction
Conclusions	References
Tables	Figures
14	►I.
•	•
Back	Close
Full Screen / Esc	
Printer-friendly Version	
Interactive Discussion	



Equation (3) also shows that if C_e and C_n were species of different classes, each of them would create the products of their own class. As a result: if any higher order reaction of R having multiple tagged educts can be "decomposed" into a set of single educt reactions, we can consider the class to class exchange between particular educt species instead of dealing with combinations of the educts of different classes. This is important for the subsequent approximations that are introduced.

The use of formulation (3) and reaction rates k enables us to reduce the total number of reactions we need to introduce in the kinetic mechanism of the tagged system. The subset R may contain more than one reaction in which a particular pair of species undergoes exchange. Instead of replicating all of them, we can create one pair reaction:

$$C_e \xrightarrow{k^{e \to p}} C_p, \ k^{e \to p} = \sum_{r \in R^{e \to p}} \eta_r^{e \to p} \cdot s_{rp} \cdot k_r$$
(5)

in which $R^{e \to \rho}$ is the subset of reactions where species C_e produces C_p and $k^{e \to \rho}$ is the pair reaction rate. For the comprehensive mechanisms, this step may lighten the numerical complexity of the tagged system by transforming the set of tagged reactions to 15 the equivalent set of maximum $2 \cdot N_S$ pair reactions (thus reducing the system of ODEs to solve). Practically, the pair reaction rate is always proportional to the concentration of the educt C_e . Subsequently, if Eq. (5) were replicated in the tagging system, then the reaction rate of each class' replica is proportional to the share of this class. This result, together with the "class to class" concept from Eq. (3), founds the formulation of the tagged system kinetic mechanism that we propose below.

We assume that a subset *C* of species is tagged into *M* classes. Thus, in the tagged kinetic system mechanism we introduce sets of species termed as tagging classes ${}^{m}C$:

$${}^{m}C = \{{}^{m}C_{n}\}, n = 1, \dots, N_{S}, m = 1, \dots, M$$

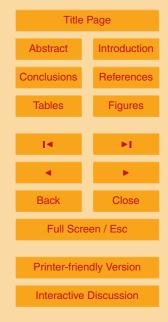
5

10

GMDD

3, 201–272, 2010

A tagging technique and isotope chemistry modelling





such that every regular species C_n is represented class-by-class in the tagged system as:

$$C_n \equiv \{{}^1C_n, \dots, {}^MC_n\},\$$
$$C_n = \sum_{m=1}^M {}^mC_n$$

where lowercase c_n and mc_n denote the concentration of the species C_n and mC_n , respectively. Note that these species belong to the different (i.e. regular and tagged) simulated mechanisms. Further, for every class *m* and a pair of exchanging species, we define the pair reaction in the tagging mechanism:

 ${}^{m}C_{e} \xrightarrow{{}^{m}\kappa^{e \to p}} {}^{m}C_{p}$

The rates ${}^{m}k^{e \rightarrow p}$ must satisfy the following condition to account properly for the total transfer:

$$\sum_{m=1}^{M} {}^{m} k^{e \to p} = k^{e \to p}$$

10

15

20

This ensures that the amounts of reacted molecules in the regular and tagged systems are equal. Recalling from Eq. (*) that the reaction rate is proportional to the concentration of the educt, for Eqs. (5) and (7) we can relate the rates $k^{e \to p}$ and ${}^m k^{e \to p}$ as

$$\frac{dc_{e}}{dt} = -k^{e \to p} = c_{e} \cdot \xi^{e \to p} ,$$

$$\frac{d^{m}c_{e}}{dt} = -^{m}k^{e \to p} = {}^{m}c_{e} \cdot \xi^{e \to p} ,$$
(8)

where $\xi^{e \to \rho}$ plays the role of a first-order reaction rate coefficient. In fact, $\xi^{e \to \rho}$ is a "superposed" rate coefficient of all single- and multi-tagged educt reactions of reacting C_e , as resulting from the assumptions we considered. Since there is no difference between the molecules of the regular species C_e and any tagging class species mC_e , the coefficient ξ is identical for them. Rearranging Eq. (8) with respect to $\xi^{e \to \rho}$ and retaining

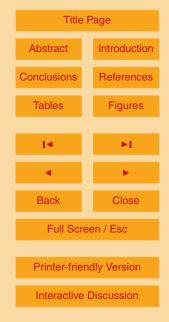
GMDD

3, 201–272, 2010

(6)

(7)

A tagging technique and isotope chemistry modelling





from Eq. (6) that the concentrations of classes ${}^{m}C_{e}$ are additive to the concentration of C_{e} , we compute the final m^{th} class rate ${}^{m}k^{e\to p}$ as:

$${}^{m}k^{e \to p} = k^{e \to p} \cdot \frac{{}^{m}c_{e}}{\sum_{j=1}^{M} {}^{j}c_{e}},$$

which means that we set the reaction rate of a class proportional to its share in the ⁵ entire budget of the reacting species.

Altogether Eqs. (3), (6), (7) and (9) define the tagging system kinetic mechanism that uses reaction rate values k_r provided by the regular system and additional exchange information in the form of branching coefficients η_r .

So far, we considered the reaction rates k_r as the instantaneous values obtained from the regular system. However, as we mentioned, when tagging is applied to MECCA (the kinetic chemistry modelling system we employ), these momentary rates are not accessible due to the specifics of the KPP. Solving the regular kinetic chemistry mechanism, KPP can provide only the integral of the particular reaction rate over a given period, namely the integration step. During the integration, KPP advances the solution of the regular system by an internally adjusting time stepping procedure; the appropriate length of the external integration step may vary from seconds to hours, depending on the system simulated. Therefore, the final pair rates (Eq. 5) have to be derived *a posteriori* from the integral values. In a first approximation, k_r can be assumed to be constant throughout the accomplished integration time step:

$$A_{r} = \frac{1}{\tau} \int_{t_{0}}^{t_{0}+\tau} k_{r} dt,$$

$$k^{e \to p} = \sum_{r \in R^{e \to p}} \eta_{r}^{e \to p} \cdot s_{rp} \cdot A_{r}$$

20

Here A_r denotes the approximated reaction rate derived from the integral of the regular reaction rate k_r over the time step of length τ . Such primitive approximation ensues

GMDD

3, 201–272, 2010

(9)

(10)

A tagging technique and isotope chemistry modelling






from the fact that the exact evolution of the reaction rates in the regular system during its internal integration procedure is not known. To obtain a better approximation or estimate, one needs to account for the specifics of the regular mechanism and kinetic solver, which is beyond of the scope of this work. We will rely on the fact that reaction

- rates constancy neither violates mass transfer/conservation in the system, nor affects the ratios of totals per class (i.e. total mass of the molecules of all species of a certain class related to the total mass of molecules in the tagged system). Notwithstanding, the use of Eq. (10) may introduce artificial species' composition (namely class to class ratios) exchanges. These may happen in the case of concurrent significant changes of
- reaction rates and the reacting species composition during the internal integration. Indeed, the constant reaction rates approximation holds well for cases in which either the species composition *or* the rates of reactions they are removed by, are approximately constant. To clarify the reasoning underlying this statement, we consider the following example sketched in Fig. 1.
- ¹⁵ A set of species is tagged into 2 classes with "blue" and "red" tags. Initially, species B and R possess exclusively "blue" and "red" molecules respectively, whilst species P and E are empty. Now assume that during the integration step the chemical regime changes radically in the middle of it. It happens that B reacts to P during the first half of the integration step, filling it up it with "blue" molecules. Then B stops, but R starts
- to move to P, colouring it to a certain "purple" mixture of "red" and "blue" molecules. Concomitantly, in the first half of the integration step, P spills into E. What will be the resulting colour of E by the time the integration is finished? It is completely blue. Now let us suppose, that reaction rates do not change, they are assumed to be constant. During the integration, B and R simultaneously react to P colouring it straight with
- ²⁵ purple. What would be the resulting colour of E? In this case it is purple. Because P changes its colour, the constancy of the rate between P and E makes the difference. Consequently, the constant rate approximation is correct for the transfer of either equal portions of a variable composition *or* equal composition at variable rates.

GMDD

3, 201–272, 2010

A tagging technique and isotope chemistry modelling





The magnitude of deviation of the approximated system is proportional to the length of the regular system integration step τ . In the ideal case, differences disappear as the integration step becomes so small that the rates in the regular system become virtually constant. However, for the range of applied KPP integration steps (from seconds within the box-model to tens of minutes within the AC-GCM), the corresponding rate changes

appear to be still admissible to achieve a necessary satisfactory precision. We derive the actual precision by comparing the tagged system to the reference "doubled" system described below. The crucial point is the adequate choice of the regular system's integration step that should be short enough to adequately circumvent the mentioned difficulties for each particular mechanism dealt with. 10

Integration of the tagged system 2.4

р

5

15

20

The following sketches the numerical implementation of the tagged system originating from the assumptions formulated above. The systems are integrated in sequence, i.e. the tagged system is being integrated over the same time step in immediate succession to the regular system's integration. During each integration step, the regular kinetic solver advances the species' concentrations in the regular system to the new values and provides the integrals of the reaction rates k_r which are used to derive the approximated rates A_r . Further, by using A_r , the concentrations of the class species ${}^{m}C$ are advanced within the tagged system according to:

$$J_{p,e} \equiv \sum_{r \in R^{e \to n}} \eta_r^{e \to p} \cdot s_{rp} A_r, \ e \neq p$$

$$J_{e,e} \equiv -\sum_{r \in R^{e \to n}} A_r + \sum_{r \in R^{e \to e}} \eta_r^{e \to e} \cdot s_{rp} A_r$$

$$\begin{cases} \frac{d^m c}{dt} = \mathbf{J} \times^m \mathbf{f}, \\ m f_n \equiv \begin{cases} \frac{m c_n}{M} \cdot s_{rn} \\ \sum_{l=1}^{M} c_{ln} \end{cases} \text{if } \sum_{l=1}^{M} c_n \neq 0 \\ 0, \text{else} \end{cases}$$

(11)

GMDD 3, 201-272, 2010 A tagging technique and isotope chemistry modelling S. Gromov et al. **Title Page** Introduction Abstract References Conclusions Tables **Figures** 14 Back Full Screen / Esc Printer-friendly Version Interactive Discussion



We use bold-faced symbols for matrices and vectors. Here ${}^{m}c$ is the class concentration vector, ${}^{m}f_{n}$ is the class fraction (share) in the total budget of C_{n} . The indices e, prefer to the educt and product species, r is the reaction index, and m is the class index. For the sake of notation convenience, we use the vector product of the "rate matrix" **J** of the size N_{S} by N_{S} elements by a vector of species' m^{th} class fractions ${}^{m}f$. Each diagonal element $J_{e,e}$ contains the net reaction rate for a certain species C_{e} , whereas each off-diagonal element $J_{p,e}$ contains the pair reaction rate (Eq. 5) for species C_{e} to C_{p} . The matrix **J** resembles the Jacobian matrix with respect to its structure, since the position and value of each element determines the direction and rate of the molecules' transfer between the species, or its removal.

The resulting ODE system defined by Eq. (11) requires considerably less computational operations for its integration compared to a straightforwardly replicated mechanism. The rate matrix **J** within the current formulation consists of elements that remain constant while the solution is being advanced; hence, during the integration iteration the amount of transferred molecules of each class *m* is determined only by its fraction ${}^{m}f_{n}$. The rate matrix is evaluated only once before the integration starts and used to advance every set of class species. This is particularly useful for tagging into a large number of classes. To compare, the straightforward replication of the regular mechanism (see Sect. 2.2) would require the calculation of at least $N_R \cdot N_S \cdot M$ reaction rates to advance all classes of tagged species, whereas in the formulation (11) this number reduces to $N_S \cdot N_S$, and usually $N_S < N_R$. In consequence, the greater the complexity of the simulated mechanism, the greater the expected gain in speed.

Despite its simplicity, approach (11) as a rule inherits numerical complications from the regular system, particularly its stiffness. The implementation of the integration

scheme for Eq. (11) in the MECCA-TAG includes a selection of different solvers (including the opportunity to plug-in a user-defined integrator) incorporating specifically those schemes that can cope with stiff systems. The latter are based on several approaches (Bloch, 1991; Eriksson et al., 2003; Press et al., 1992) adapted for the needs of tagging, but will not be detailed here.

GMDD

3, 201-272, 2010

A tagging technique and isotope chemistry modelling





To recapitulate, our method comprises an optimised kinetic chemistry mechanism tagging technique that is: 1) diagnostic and decoupled from the regular system, 2) simplifies calculations using the reaction rates calculated by the regular system solver, and 3) uses a computationally lighter integration method (constant coefficients ODE system). This method can be applied to a comprehensive chemical mechanism for various tagging purposes.

3 Modelling of isotope-enabled kinetic systems

5

Modelling of isotope chemistry-enabled systems requires a special treatment of the composition exchange between species as compared to the ordinary molecular case.

- ¹⁰ The specific characteristic of any isotopically differentiated compartment is its *isotopic ratio*, which is not always equal to the molecular ratio of the molecules representing it. Simulating isotopic chemistry prerequisites that the isotopic ratios are correctly altered by the different kinetic processes and transfer between species.
- Concerning tagging for modelling isotope ratios one has, apart from the standard ¹⁵ chemical interaction, to account for isotope effects (kinetic and equilibrium isotope fractionation). Moreover, it is often the case that for ensuring the correct isotopic signature to be passed on from educts to products in the regular chemical reactions, the transfer of the rare and abundant isotopes has to be parameterised explicitely. To our knowledge, in many approaches, essential peculiarities are inadequately treated in
- the isotope-modelling literature. Below we discuss some shortcomings along with our approach towards the isotope-enabled chemistry mechanism modelling and its realisation in MECCA-TAG. For the concepts and formulation related to isotopes and isotopic effects, we refer to appendix B and reviews referenced therein.

GMDD 3, 201-272, 2010 A tagging technique and isotope chemistry modelling S. Gromov et al. Title Page Introduction Abstract Conclusions References **Tables Figures** 14 Back Full Screen / Esc Printer-friendly Version

Interactive Discussion



3.1 Isotope tagging assumptions

15

20

25


We next elucidate the case of *isotopic tagging* of the chemistry mechanism that involves the separation of all species of interest (those containing the isotope element of the atomic number Z) into a number of classes equal to the number of possible isotopo-

- ⁵ logues considered. Although a more detailed, complete parameterisation is possible (e.g. consideration of isotopomers and multiple substituted isotopologues), the tagging presented here is restricted to the existence of only one isotopologue of a certain isotopic substitution of the element *Z*; the extension to a larger number of isotopologues (plus isotopomers) can be achieved analogously. Rejection of isotopologues with more than one minor isotope substitution, as well as isotopomeric differences is a simplification applied partly based on the following arguments:
 - The abundance of the rare isotopes for the abundant elements (H, C, N, O) is sufficiently low to neglect the presence of doubly (or more) substituted molecules.
 - Given low abundances, the differences introduced by isotope effects have no significant effect on the chemical system as a whole. In contrast, for chlorine, ³⁷Cl and ³⁵Cl (~24 and ~76% respectively), we would have a case where isotope effects affect bulk chemistry.
 - Non-stochastic internal isotopic distribution is neglected (thus excluding special cases such as ozone where the central O atom has a different abundance of ¹⁷O and of ¹⁸O compared to the terminal position of oxygen atoms) since it has a minor effect on the species isotopic composition in terms of kinetic exchange. Nevertheless, the separation of certain important species into different isotopomers (for instance, symmetric and asymmetric O₃) can be introduced. On the other hand, the general reduction of isotopomeric differences greatly reduces the number of species (and reactions they act in) to be simulated, and hence computational costs.

GMDD

3, 201–272, 2010

A tagging technique and isotope chemistry modelling





Resulting from these assumptions, we set the number of tagging classes M to be equal to the number of considered isotopic substitutions of the element Z, or the number of considered isotopologues. The molecules of different classes contain either only abundant isotopes (giving the *major* isotopologue) or containing a singly substituted rare isotope (giving the *minor* isotopologues):

$$C = \{C_n | Z \text{ in } C_n\}$$

$$C_n \equiv \left\{ {}^{\text{maj}}C_n, {}^{\text{min},1}C_n, \dots, {}^{\text{min},M-1}C_n \right\}$$

$$c_n = {}^{\text{maj}}c_n + \sum_{i=1}^{M-1} {}^{\text{min},i}c_n$$

5

10

where *C* is a subset of species containing element *Z*. The superscripts of *C* and *c* indicate the major or any minor isotopologues. Incidentally, any minor isotopologue possessing more than one atom of the selected element *Z* is a molecule containing always *one rare* isotope of *Z*, with the remainder of the isotopes being the abundant ones. Thus, for species of the same isotopic composition (i.e. isotopic ratio ^{*Z*}*R*) the molecular fractions of the minor isotopologues are proportional to the number of the atoms of *Z* these species contain. For example, for CO and C₅H₈ of the same ^{13C}*R* value, the fraction of molecules containing rare ¹³C differs by a factor of five.

15 3.2 Isotopic composition transfer

In the kinetic system, the transfer of the composition between species in course of the reaction must occur without violation of the mass conservation. Normally, reaction stoichiometry for Eq. (1) satisfies the following condition:

$$q_{e} = \sum_{p \in P_{r}} s_{rp} q_{p}, \tag{12}$$

where q_e and q_p are the specific weights (masses) of the molecules used to define the stoichiometric coefficients s_{rp} . For the correct mass transfer of the isotope element

GMDD

3, 201–272, 2010

A tagging technique and isotope chemistry modelling





Z, Eq. (12) must hold, if the weights q are substituted by the number of atoms of Z in the respective species. Moreover, for the correct transfer of isotopic composition, the respective quantity of the rare and abundant atoms must be preserved as well, in order to preserve the isotopic ratio of the transferred portion of atoms. Recalling the definition of the major and minor abundant isotopologues, we state the correct system representing Eq. (1) for each isotopologue as:

5

$$\begin{cases} \overset{\text{maj}}{\longrightarrow} C_{\varrho} \xrightarrow{k_r} \sum_{\rho \in P_r} s_{r\rho} \overset{\text{maj}}{\longrightarrow} C_{\rho} \\ \overset{\text{min},i}{\longrightarrow} C_{\varrho} \xrightarrow{k_r} \sum_{\rho \in P_r} s_{r\rho} \left[\frac{q_{\rho}}{q_{\varrho}} \overset{\text{min},i}{\longrightarrow} C_{\rho} + \left(1 - \frac{q_{\rho}}{q_{\varrho}} \right)^{\text{maj}} C_{\rho} \right] \end{cases}$$
(13)

Here, superscripts of *C* indicate major and i^{th} minor isotopologues, respectively; *i* is the minor isotopologue index. Similarly to Eqs. (2) and (3), any high-order reaction can be represented as a composition of multiple reactions of the kind of Eq. (13). So far, we have not yet accounted for any (kinetic) isotope effect in Eq. (13).

The first term in squared brackets describes the probability of the rare isotope to be transferred to the current product, while the second term describes the creation of the major isotopologues from the abundant isotopes of the educt, eliminating discrepan-¹⁵ cies caused by neglecting of the doubly (or more) substituted isotopologues. Indeed, in case q_p is smaller than q_e the term $(1 - q_p/q_e)$ is positive and accounts for the major isotopologue of C_p constructed from excessive abundant atoms left after the decomposition of C_e and redistribution of its atoms to the minor isotopologues. When q_p equals q_e the term cancels, thus describing the straight transfer of the composition. In the case of q_p being larger than q_e the mentioned term has a negative sign, physically describing the amount of molecules that has to be taken from the major isotopologue pool to complete at least one valid minor isotopologue of the C_p species. The "probability" q_p/q_e in all cases is greater than zero, meaning that the minor isotopologue is created unconditionally.

GMDD

3, 201-272, 2010

A tagging technique and isotope chemistry modelling





The system (13) preserves both the mass and the isotopic ratio in course of the reaction: the number of transferred rare isotopes is conserved, whereas the deficiency or excess of the abundant atoms is eliminated at the expense of the major isotopologue pool. Virtually, we perform the repartitioning of the transferred reacted atoms to the valid isotopologues; such scheme satisfies the requirements introduced in Sect. 3.1. It is essential (for any isotope kinetic chemistry modelling system) to verify that such repartitioning of the composition is parameterised correctly, otherwise the system either starts to violate mass conservation or introduces inadmissible conversion of the rare isotope atoms into abundant or vice versa. Obviously, formalism (13) relies on the assumption that the probability of each reactant atom to constitute every product is equal; diverging cases should be considered individually (e.g. by applying a concept analogous to that introduced for Eqs. 2 and 3).

3.3 Kinetic isotope effect

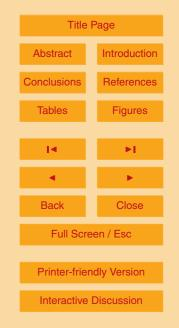
Due to changes in physical properties caused by isotopic substitution, the reaction rates of the minor isotopologues differ (generally only slightly) from those of the major isotopologues. These kinetic isotope effects (KIEs) in irreversible reactions can be attributed to various causes, like differences in zero point energy etc., and are often quantitatively given as fractionation factors α (see Appendix B). Note that the definition we use deviates from the IUPAC-recommendation as it is intuitively preferable and uses the rate of the rare isotopologue over that of the abundant one. Accounting for KIEs, Eq. (13) is modified for the minor isotopologue:

$${}^{\min,i}C_{\varrho} \xrightarrow{k_{r} \cdot e,i} \alpha_{r} \sum_{\rho=1}^{P_{r}} \eta_{r}^{e \to \rho} \cdot s_{r\rho} \left[\frac{q_{\rho}}{q_{\varrho}} \cdot {}^{\min,i}C_{\rho} + \left(1 - \frac{q_{\rho}}{q_{\varrho}} \right) \cdot {}^{\max}C_{\rho} \right]$$
(14)

where the ${}^{e,i}\alpha_r$ designate the fractionation factors for the i^{th} minor isotopologue of C_e , respectively. Each minor isotopologue in Eq. (14) may create both, minor and major isotopologues which belong to the different tagging classes. Such would require

3, 201–272, 2010

A tagging technique and isotope chemistry modelling





essential changes to the parameterisation (Eq. 11) since *previously disjoint classes start to exchange their composition*. Moreover, the KIE alters the reaction rates such that they are no longer strictly proportional to the respective class' share, as we derived in Eqs. (8) and (9). To resolve these complications, we further reformulate Eq. (11) in terms of exclusive *atomic* tagging (i.e. the consideration of atomic fractions of the rare and abundant isotope atom in the species composition), which makes calculations easier. Nonetheless, the rate of the reaction of each isotopologue is determined by its *molecular* fraction.

3.4 Isotope exchange reactions

- ¹⁰ A minor isotopologue of one species can exchange its rare isotope with the abundant isotope of another species major isotopologue (e.g. $H_2^{18}O + {}^{16}OH \rightleftharpoons H_2^{16}O + {}^{18}OH$). When this exchange reaction is sufficiently fast, isotopic equilibrium is obtained. In terms of isotopic tagging, the onward (i.e. left to right in the example reaction above) isotope exchange is the conversion of the minor ($H_2^{18}O$) to major ($H_2^{16}O$) isotopologues ¹⁵ of one reagent and vice versa (i.e. major ${}^{16}OH$ to minor ${}^{18}OH$) for another at a given
- rate. Noteworthy, the backward (conformably, right to left) isotope exchange may have a different rate (compared to the onward reaction), owing to the KIEs. Therefore, the general description of an isotope exchange reaction is:

$$\begin{cases} {}^{\text{maj}}C_a + {}^{\text{maj}}C_b \xrightarrow{k_r} {}^{\text{maj}}C_a + {}^{\text{maj}}C_b \\ {}^{\text{min},i}C_a + {}^{\text{maj}}C_b \xrightarrow{maj} \underbrace{\lambda_r^{a \to b} \cdot {}^{a,i}\alpha_r \cdot k_r}_{\swarrow \lambda_r^{b \to a} \cdot {}^{b,i}\alpha_r \cdot k_r} \\ \hline \lambda_r^{a \to b} = \frac{q_b}{q_a + q_b} \end{cases} C_a + {}^{\text{min},i}C_b \tag{15}$$

²⁰ The first equation in (15) introduces the reference reaction rate k_r to which the pair of isotope exchange reaction rates is related to; *a*, *b* are the indices of exchanging species and ${}^{a,i}\alpha_r$, ${}^{b,i}\alpha_r$ denote the kinetic fractionation factors for the *i*th minor substitution of C_a and C_b in the pair. The ratios λ incorporated in the reaction rates are analogous





to those introduced in Eqs. (3) and (4), but describe the probability of one species' minor isotopologue to transfer its rare atom thus creating the minor isotopologue of the partner. The particular derivation of $\lambda_r^{a \to b}$ shown above relies on the assumption that the isotopomeric differences do not play a role in the exchange; every rare isotope of

- ⁵ C_a has equal probability to be exchanged with each abundant isotope of C_b . In some studies (for example, by Johnston et al., 2000) the onward reaction rate is explicitly reported; then for the backward reaction, λ and α are expressed relatively to the onward reaction rate with $\lambda_r = \lambda_r^{b \to a} / \lambda_r^{a \to b}$ and $\alpha_r = {}^{b,i} \alpha_r {}^{a,i} \alpha_r$, respectively, while for the onward reaction they both equal to unity.
- ¹⁰ The rates of each reaction in Eq. (15) are determined by the abundance of the different (major and minor) isotopologues of both species and thus cannot be correctly approximated in the tagged system as being linearly proportional to the reference reaction rate k_r . The use of Eq. (9) would slightly (since ${}^{\text{maj}}c_a \gg {}^{\min,i}c_a$) change the reaction rates, thus introducing an additional kinetic effect when product $\lambda \cdot \alpha$ differs for onward and backward directions. In fact, the linearisation (Eq. 9) can be used in case the mentioned artificial KIE is insignificant compared to the effect of species composition exchange in the ordinary reactions. Nevertheless, further we apply proper adjustments to the tagging scheme to treat isotopic exchange in a non-linear way.

3.5 Conservative characteristics of an isotopic system

- To assess whether the parameterisation of the described effects in the chemistry isotope modelling system is adequate, we consider some of its invariable characteristics. The following features must be observed in a closed system (i.e. when the mechanism is isolated so that no removal or introduction of the molecules from outside of it is allowed, and reactions have no misbalanced stoichiometry):
- the total atomic mass and also the ratio of the rare to abundant isotope(s) masses is preserved;
 - 2. the previous characteristic is insensitive to the presence of KIEs and isotope ex-





change reactions, changes of macro parameters (e.g. pressure or temperature), and changes of the species abundances;

3. if there are no kinetic isotope effects introduced in the system, and all compartments have the same initial isotopic composition, then for every species no isotope ratio change is expected despite alterations in its abundance.

If these characteristics are not reproduced, the system obviously introduces improper conversion of the rare isotope atoms into abundant ones or vice versa. The third condition points directly to incorrect isotopic transfer in the regular reactions. Note that usually the isotope ratio in the system is a very sensitive characteristic. For example, our reference simulations with isotope-enabled MECCA mechanisms show that for a typical ratio of the stable carbon isotopes corresponding to 0‰ (with respect to the carbon V-PDB standard ratio), a deviation of the δ^{13} C value of the total carbon in the system (characteristic 1) larger than merely 10^{-10} permil (equivalent to the concentrations calculation precision of absolute and relative tolerance values of 10 molecules/cm³ and 10^{-3} , correspondingly) is a sign of potential error.

3.6 Some examples

We provide some examples to clarify the above. Let us consider an oxygen isotopic tagging case (using ¹⁶O and ¹⁸O) in a reaction of a peroxy molecule (HO₂ radical) to give two single oxygen-bearing molecules (OH radicals):

²⁰ HO₂ + H $\xrightarrow{k_{HO_2+H}}$ 2OH

5


Under the above assumptions the transfer of the oxygen composition from the HO_{2} to OH reservoir is:

$$\begin{cases} H^{16}O_2 + H \xrightarrow{k_{HO_2}+H} 2^{16}OH \\ H^{18}O_2 + H \xrightarrow{H^{18}O_2 \alpha \cdot k_{HO_2}+H} 18OH + {}^{16}OH \end{cases}$$

GMDD

3, 201–272, 2010

A tagging technique and isotope chemistry modelling





Here, ${}^{i}O_{2}$ indicates the single oxygen atom substitution in the isotopologue (as ${}^{i}O^{16}O$, *i* refers to different oxygen isotopes of masses 16 and 18), so each minor HO₂ isotopologue creates both, major and minor OH. Similarly, consider a more complex case of the quenching and interaction of O(${}^{1}D$) with O₂:

$$0_2 + O(^1D) \xrightarrow{k_{O_2+O(^1D)}} O(^3P) + O_2$$

Recalling that we consider the probability of each reactant atom to constitute every product to be equal, the transfer of the oxygen isotopes from each educt using Eq. (13) and the decomposition Eq. (3) is described as:

$$\begin{cases} {}^{16}O_{2} \xrightarrow{k_{O_{2}+O(^{1}D)}} \frac{2}{3} {}^{16}O(^{3}P) + \frac{2}{3} {}^{16}O_{2} \\ {}^{18}O_{2} \xrightarrow{k_{O_{2}+O(^{1}D)}} \frac{1}{3} {}^{18}O(^{3}P) + \frac{1}{3} {}^{16}O(^{3}P) + \frac{2}{3} {}^{18}O_{2} \\ {}^{16}O(^{1}D) \xrightarrow{k_{O_{2}+O(^{1}D)}} \frac{1}{3} {}^{16}O(^{3}P) + \frac{1}{3} {}^{16}O_{2} \\ {}^{18}O(^{1}D) \xrightarrow{18}O(^{1}D) \xrightarrow{\alpha \cdot k_{O_{2}+O(^{1}D)}} \frac{1}{3} {}^{18}O(^{3}P) + \frac{2}{3} {}^{18}O_{2} - \frac{1}{3} {}^{16}O_{2} \end{cases}$$
(16)

¹⁰ At first glance, the stoichiometric coefficients in Eq. (16) look odd; nevertheless, they are a result of the combination of the branching ratios η and the mass/isotopic ratio balance condition (Eq. 13). One can ascertain that the number of rare and abundant isotope atoms on the left and right side are equal. The negative sign of the term in the last equation means that we take two ¹⁶O isotopes from the major isotopologue pool in ¹⁵ form of one ¹⁶O₂ molecule in order to build every two ¹⁸O₂ isotopologues.

A third and last example is the exchange reaction between OH and NO_2 :

$$\begin{cases} OH + NO_2 \xrightarrow{k_{OH \leftrightarrow NO_2}} OH + NO_2 \\ {}^{18}OH + N^{16}O_2 \xrightarrow{2/3 \cdot {}^{18}OH \beta \cdot k_{OH \leftrightarrow NO_2}} {}^{16}OH + N^{18}O_2 \end{cases}$$
(1)

The probability of 2/3 in the onward exchange reaction rate of Eq. (17) is twice that of the backward one, because in both cases when ¹⁸OH shares its rare atom with $N^{16}O_2$ it





7)

creates an $N^{18}O_2$ isotopologue. On the contrary, when $N^{18}O_2$ swaps one of its oxygen atoms with ^{16}OH , we assume that only in half of the cases the ^{18}O atom becomes exchanged.

4 MECCA-TAG isotopic modelling specifics

⁵ The following section is devoted to extending the molecular tagging technique we introduce to account for the isotope chemistry specifics outlined above. We describe also some additional processing of the species budgets required for diagnostic tagging when it is applied to modelling systems like MECCA. Unless stated otherwise, the notation follows the one used in the preceding sections.

4.1 Alterations to the tagged system formulation due to isotopic effects

The changes to the tagged system deal with the additional processing of the classes representing minor isotopologues and their interaction with the major isotopologues class. To formulate the isotopically tagged system, we recur the considerations described in Sects. (2.3) and (2.4) and the specifics of the isotopic transfer from Eq. (13). For the major isotopologue containing only abundant isotope atoms, the integration proceeds in the same way as in Eq. (11), using its molecular fraction ^{maj} *f*_n:

$$J_{p,e} \equiv \sum_{r \in R^{e \to n}} \eta_r^{e \to p} \cdot s_{rp} A_r, \ p \neq e$$
$$J_{e,e} \equiv -\sum_{r \in R^{e \to n}} A_r + \sum_{r \in R^{e \to e}} \eta_r^{e \to e} \cdot s_{rp} A_r$$
$$\begin{cases} \frac{d^{\text{maj}} c}{dt} = \mathbf{J} \times {}^{\text{maj}} \mathbf{f} \\ {}^{\text{maj}} f_n \equiv \frac{{}^{\text{maj}} c_n}{{}^{\text{maj}} c_n + \sum_{i=1}^{M-1} {}^{\text{min},i}} c_n \end{cases}$$

15

GMDD 3, 201-272, 2010 A tagging technique and isotope chemistry modelling S. Gromov et al. Title Page Introduction Abstract References Conclusions **Tables Figures** 14 Back Full Screen / Esc Printer-friendly Version Interactive Discussion



(18)

The rate matrix terms include the branching ratios (Eq. 4) derived with respect to the atomic content of the selected isotope and composition transfer. Using the already calculated "major" rate matrix J, we form the "minor" matrices whose elements include the correction terms that account for the kinetic isotope effects for the minor isotopologues:

The C_{KIE} and R_{KIE} refer to the subsets of species and reactions experiencing kinetic isotope fractionation, respectively. The correction terms for the production and loss elements are of opposite signs to properly account for the absolute value of the current reaction rate contributing to the corresponding production and loss "one-way" rates. The correction terms for each reaction are calculated just once before the integration.

The elements of the rate matrices are referring to the molecular exchange rates, i.e. the number of molecules of the particular class transferred per unit of time. Recalling the isotopic composition transfer rules (Sect. 3.2) we need to consider the transfer of the rare and abundant isotopes from the minor isotopologues separately. For that, we introduce rare and abundant atom fractions χ of the minor isotopologue that are proportional to its molecular fraction and atomic content:

5

10

where q_n is the number of atoms of the selected isotope in the molecule C_n . Owing to the fact that in terms of our definitions (Sect. 3.1) one transferred rare isotope implies



(20)

that one minor isotopologue has ended up in the product, a substitution of the molecular fraction of the minor isotopologues with the atomic one properly accounts for the transfer of minor isotopologue molecules:

$$\begin{cases} \frac{d^{\min,i}\boldsymbol{c}}{dt} = {}^{\min,i}\mathbf{J} \times {}^{\operatorname{rare},i}\boldsymbol{\chi} \\ \frac{d^{\max}\boldsymbol{c}}{dt} = \mathbf{J} \times {}^{\max}\boldsymbol{f} + \\ + \sum_{i=1}^{M-1} \left[{}^{\min,i}\mathbf{J} \times {}^{\operatorname{abu},i}\boldsymbol{\chi} - {}^{\min,i}\boldsymbol{c} \cdot (\boldsymbol{q}-1) \right] \end{cases}$$

20

⁵ The bracketed term in Eq. (21) accounts for the redistribution of the abundant atoms in the products in order to create valid isotopologues: the positive part equals the total amount of abundant isotopes reacted via minor isotopologues, while the negative denotes the fraction that is taken to complete the minor isotopologue molecules. If the set of tagged species consists only of those having one isotope the mentioned ¹⁰ term cancels out and Eq. (21) becomes identical to the one for the molecular system (Eq. 11).

Finally, we need to account for the isotopic exchange as it is the pertinent process inducing interchange between major and minor classes. From Eq. (15) one derives the net rate of the major-to-minor isotopologues conversion of the exchanging species:

$$r \in R_{\mathsf{IEX}}^{a \leftrightarrow b}$$

$$^{15} \quad {}^{i}I_{r}^{a \leftrightarrow b} = \frac{1}{\tau}A_{r} \left({}^{a \rightarrow b}\lambda^{i,a}\beta_{r} \cdot {}^{\min,i}f_{a} {}^{\max j}f_{b} - {}^{b \rightarrow a}\lambda^{i,b}\beta_{r} \cdot {}^{\min,i}f_{b} {}^{\max j}f_{a} \right)$$

$$^{i}I_{r}^{a \leftrightarrow b} = -{}^{i}I_{r}^{b \leftrightarrow a}$$

$$(22)$$

For the pair of reagents C_a , C_b exchanging in the subset of reactions R_{IEX} , the conversion rate *I* has the same magnitude; indeed, the net effect of the isotope exchange reaction is equal to the effect of the process when one reagent swaps its rare atoms with abundant ones of the partner until species are in isotopic disequilibrium (i.e. *I* is non-zero). Summing the contribution of all isotope exchange reactions in which a

GMDD 3, 201–272, 2010 A tagging technique and isotope chemistry modelling S. Gromoret al. S. Gromoret al. Title Page Abstract Introduction Conclusions References Tables Figures

Back

(21)



Full Screen / Esc

certain species participates, we form isotope exchange component vectors ${}^{i}\gamma$:

$${}^{i}\gamma_{n} = -\sum_{r \in R_{\text{IEX}}^{n}} {}^{i}I_{r}^{n \leftrightarrow p}$$
(23)

where R_{IEX}^n is the subset of isotope exchange reactions of the species C_n , p is the index of a particular reaction r exchange partner. Every element of ${}^i\gamma_n$ equals the net rate of onward (or backward, when negative) "conversion" of the major isotopologue ${}^{\text{maj}}C_n$ into the minor ${}^{\text{min},i}C_n$ due to all isotope exchange reactions in which species C_n takes part. Further, ${}^i\gamma$ is added to Eq. (21):

$$\begin{cases} \frac{d^{\min,i}c}{dt} = \min, i \mathbf{J} \times \operatorname{rare}, i \mathbf{\chi} + i \mathbf{\gamma} \\ \frac{d^{\max}c}{dt} = \mathbf{J} \times \operatorname{rare}, i \mathbf{\chi} + i \mathbf{\gamma} \\ \frac{d^{\max}c}{dt} = \mathbf{J} \times \operatorname{rare}, i \mathbf{\chi} + i \mathbf{\gamma} \\ + \sum_{i=1}^{M-1} \left[\min, i \mathbf{J} \times \operatorname{abu}, i \mathbf{\chi} - \min, i \mathbf{c} \cdot (\mathbf{q} - 1) - i \mathbf{\gamma} \right] \end{cases}$$
(24)

10

The resulting system (24) is integrated in the same way as (11) inheriting its optimisation features. Some extra work is required to process the minor isotopologues' abundant isotopes' transfer term and the isotope exchange (i.e. calculation of the vectors ${}^{i}\gamma$ in every iteration) although the latter is much less expensive compared to the processing of the ordinary kinetic exchange.

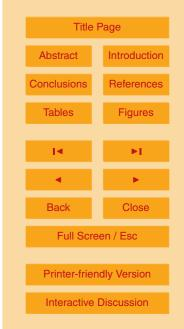
4.2 Budget corrections

In case there are kinetic or equilibrium isotope effects introduced in the mechanism, different reaction rates for certain isotopologues will result in a slight but systematic deviation of the tagged species budgets in the tagged system compared to those in the regular mechanism. To avoid integration over this propagating divergence the correction of the species budgets is necessary; it is performed by scaling the class species

GMDD

3, 201-272, 2010

A tagging technique and isotope chemistry modelling





budgets to the total budget of the regular mechanism, while the newly obtained isotopic composition remains unaffected:

$$\underset{\substack{\min,i \\ n}}{\operatorname{maj}} c_n^{(t_0+\tau)} = \underset{n}{\operatorname{maj}} f_n \cdot c_n^{(t_0+\tau)},$$
$$\underset{n}{\operatorname{min},i} c_n^{(t_0+\tau)} = \underset{n}{\operatorname{min},i} f_n \cdot c_n^{(t_0+\tau)}$$

The correction is performed after the integration of both, regular and tagged, systems is finished. One could reformulate the KIE fractionation factors to achieve the same products' composition as from Eq. (25) without the correction. This may be done by assigning the following fractionation factors to each (including the major) isotopologue reaction rate:

$${}^{e,\text{maj}}\alpha_r = \left({}^{\text{maj}}f_{\theta} + \sum_{i=1}^{M-1}\min,i f_{\theta} \cdot {}^{e,i}\alpha_r\right)^{-1},$$

$${}^{e,\min,i}\alpha_r = {}^{e,i}\alpha_r \cdot {}^{\text{maj}}\alpha_r$$
(26)

- ¹⁰ Here, the notation follows that of Eq. (14) and $e^{maj}\alpha_r$ and $e^{min,i}\alpha_r$ denote new fractionation factors for the major and minor isotopologue(s) reactions. The amount of produced molecules equals to those in the regular mechanism, whilst the effect on the reagents' ratios change is of the same KIE magnitude of $e^{i,j}\alpha_r$. Unfortunately, a reformulation like Eq. (26) involves recalculation of the corresponding pair rates (elements of **J**) for every isotopologue class in every iteration of the integration of Eq. (24), which may increase computational effort considerably. Since for typical integration step lengths (see Sect. 2.3) the discrepancies to be eliminated by Eq. (26) do not significantly change the chemistry, we choose the a posteriori option (Eq. 25) which is obviously faster and
- does not interfere with the main function of the isotopic tagging, namely to transfer and preserve the isotopic ratios.
 - 4.3 Accounting for a specific composition source

It is common practice in kinetic chemistry modelling, that complex reactions involving several intermediate steps are approximated (or "lumped") using one net reaction of

(25)



a certain rate by omitting (usually short-lived) intermediates. Nevertheless, the latter can exchange their composition with other species in course of the reaction chain, which is of importance for the isotope chemistry and thus needs to be accounted for. For example, the reaction of methane oxidation may be parameterised in the regular mechanism as (O_2 is omitted among the reactants):

 $CH_4 + OH \xrightarrow{k_{net}} CH_3O_2 + H_2O$,

5

20

which is a superposed sequence of two specific reactions, namely:

 $CH_4 + OH \xrightarrow{k_1} CH_3 + H_2O$ $CH_3 + O_2 + M \xrightarrow{k_2} CH_3O_2 + M$

intermediates are accounted for.

Virtually, k_{net} equals k_1 since the rate-determining step of this sequence is the reaction of methane with the hydroxyl radical ($k_1 \ll k_2$ at typical atmospheric concentrations of OH and O₂). The methyl radical reacts with molecular oxygen, which gives its signature to the methylperoxy radical, whereas the water molecule incorporates its oxygen atom from OH. As a result, atmospheric oxygen resets the CH₃O₂ signature, thus determining the composition of all its subsequent products, whilst OH contributes to the source to the atmospheric water (Dubey et al., 1997).

To account for such a particular sourcing in the tagged system (Eq. 24), a simple change of the corresponding production term in the rate matrix **J** in Eq. (18) is required. It is noteworthy that the source specification violates the isotopic composition transfer balance; it is introduced to account for the correct isotopic source signatures in those comprehensive mechanisms that include reactions of high complexity. At atmospheric conditions in the presence of highly abundant species, like atmospheric water or molecular oxygen, this approach is a valid approximation. For any precise setup (e.g. a laboratory experiment reproduction within a box-model) it is adamant that all

GMDD

3, 201-272, 2010

A tagging technique and isotope chemistry modelling





5 Model evaluation and examples

5.1 Doubling technique

As an alternative to the diagnostic tagging, we introduce in addition a reference method (hereafter referred to as "doubling") implemented in the MECCA-DBL sub-submodel.

- ⁵ The doubling is as the tagging a diagnostic, but not a decoupled method. It embodies the expansion of the regular mechanism by additional doubled species for each tagged regular species together with additional reactions they act in. In the *explicit doubling* setup, the original species and reactions are replaced by the doubled ones. In the *implicit* setup, additional reactions become virtual. In other words they include
- only the doubled species thus leaving the regular mechanism reactions unchanged. Other, non-tagged, educts in virtual reactions are replicated as reaction products thus becoming catalysts: only the doubles are produced or consumed. The high-order reactions are decomposed using Eq. (3) to a set of single-order reactions. To account optionally for a particular composition source (see Sect. 4.3) in the doubled system,
- a set of additional reactions with the rate proportional to the source species' class fraction is introduced. In the case of isotopic doubling, the isotope-specific transfer and exchange reactions are formulated exactly as in Eqs. (13) to (15). Similar to the tagging case, the implicitly doubled mechanism requires the doubled species budget correction (see Sect. 4.2) when kinetic isotope effects are introduced. The explicitly doubled mechanism replaces the original one and thus does not need to be corrected
- for KIE influence. Both doubling setups yield the same result (within the numerical precision), whereas

the implicit doubling introduces no changes to the regular reactions and allows simultaneous doubling of several different *configurations* (i.e. given sets of tagged species,

reactions and number of classes). In addition, the implicit setup enables a comparison of the results obtained by doubling and tagging methods implemented within the same simulated chemical mechanism (which is more preferable due to the independence of the result on the numerical precision of the simulated system). Tables 1a and b present 3, 201–272, 2010

A tagging technique and isotope chemistry modelling





examples of implicit and explicit doubling, respectively, of the regular mechanism for the isotopic tagging described above.

The doubling usually enlarges a comprehensive mechanism extensively. We use this method (which is computationally very expensive) as the reference, which is used to assess the adequacy and accuracy of the tagging approach. Nevertheless, for less resource-demanding applications (e.g. box- or column-model), doubling extends MECCA to a fully fledged isotope-enabled kinetic chemistry model.

5.2 Simulations performed with isotope tagging setups

To verify whether both, the tagging and the doubling approaches, can correctly re-¹⁰ produce the isotopic composition, several simulations have been performed with the CAABA/MECCA box-model for the carbon-12/13 and oxygen-16/17/18 tagging configurations. As criterion of proper reproduction by tagging, the absolute differences of the simulated isotopic ratios of selected species for tagging and doubling were required to be within $\Delta^Z R = 10^{-9}$. For carbon, this is equivalent to a change of less than 10^{-4} permil in δ^{13} C, for oxygen it is equivalent to deviations of 5×10^{-4} and 2.5×10^{-3} per mil for δ^{18} O and δ^{17} O, respectively. This limit is a trade-off between the precision and speed of the tagged system, and is at least orders of magnitude below experimental precision.

In the next sections, we describe the results of the simulations. They all show a good run-time performance and further reveal that tagging offers a remarkable speedup compared to the doubling, due to the optimisations used.

5.2.1 Test case with a carbon isotope prototype mechanism

A simple, but representative test was performed on the prototype mechanism derived from a typical MECCA chemistry mechanism (as applied for instance by Jöckel et

²⁵ al. (2006) on a global scale) by excluding halogen, sulphur and NMHC chemistry. The resulting mechanism is schematically depicted in Fig. 2 and has the following proper-





ties:

5

20

- The mechanism contains intermediate and non-intermediate species (CH₄ as a source and CO₂ as reservoir) and two artificial source species (C_x, C_Y).
- The species exchange their isotopic composition via different reactions (the rates
- are taken from the original MECCA reactions list), some species are recycled.
- A kinetic isotope effect for the CO+OH reaction is used equivalent to an enrichment of +6.5‰ in δ¹³C(CO) at 1 bar (Röckmann et al., 1998b).

The prototype mechanism was configured for CAABA box-model. A set of six simulations, in which the species' isotopic composition was traced, was carried out to check the isotopic composition exchange between the species as follows:

- all species were initialised with the same isotopic composition (setups 1, 2);
- the dominating source of carbon in the system was either methane (3, 4) or artificially added C_x and C_Y species (5, 6) with corresponding values of $\delta^{13}C(CH_4)=-52\%$ and $\delta^{13}C(C_x, C_Y)=-32\%$;
- the CO+OH reaction kinetic isotope effect was disabled (1, 3, 5) or enabled (2, 4, 6);
 - the system was closed, except for setups 5 and 6, where methane was absent and C_x and C_y were added;
 - simulations were performed with a parameterised seasonal cycle determining the photolysis rates and the OH concentration.

The simulated isotopic composition of CO (Fig. 3) in all cases adequately reflects the dominating source signature as well as the kinetic isotope effect. Interestingly, in setup 6 the system exhibits a noticeable KIE feedback via the OH channel. More OH availability (summer) results in CO enriched in ¹³C due to the oxidation reaction KIE, while

3, 201–272, 2010

A tagging technique and isotope chemistry modelling

Title Page			
Abstract Introduction			
Conclusions	References		
Tables	Figures		
_	_		
	► I		
•			
Back Close			
Full Screen / Esc			
Printer-friendly Version			
Interactive Discussion			



less OH (winter) leads to the takeover of the transfer of lighter composition of C_x and C_Y through HCHO (i.e. the KIE "competes" with the precursor signature). A noticeable magnitude of the isotopic composition variation can be explained by the low CO abundance (and hence the more pronounced oxidation KIE signal) caused by the much smaller (compared to methane, see setup 4) source of carbon from C_x and C_Y , whose contribution to the intermediates (methanol and formaldehyde) results also from oxidation by OH. Excluding the non-closed system setups (5 and 6), the total carbon content and isotopic ratio of the system were found to be conserved.

5.2.2 The carbon and oxygen isotopic composition of CO

- Another simulation was performed with the carbon-12/13 and oxygen-16/17/18 isotope tagging of the comprehensive mechanism (see Jöckel et al., 2006), Appendix B) with the CAABA/MECCA box-model. This mechanism includes ozone- and non-methane hydrocarbon (NMHC) related tropospheric chemistry. The main purpose of this study is the reproduction of the oxygen isotopic composition in view of the different factors
 (see Fig. 4) that determine the mass-independent fractionation (MIF) in CO (see also Röckmann et al., 1998a, b, 2002). The simulated mechanism enables us to study the oxygen isotopic transfer through the various intermediates together with the direct
 - contributing factors, such as alkene ozonolysis and MIF during the CO oxidation by OH.
- The tagging setup was simulated within a tropospheric box with prescribed monthly averaged trace gas surface emissions of the corresponding isotopic composition (see Table 2). A particular carbon and oxygen transfer mechanism was specified (referring to Sander et al., 2005; Weston, 2001, listed in the supplement, see http://www.geosci-model-dev-discuss.net/3/201/2010/ gmdd-3-201-2010-supplement.zip) and oxygen isotope exchange reactions were added (following Lyons, 2001; Zahn et al., 2006 and references therein). In addition,
- added (following Lyons, 2001; Zahn et al., 2006 and references therein). In addition, the anomalous (MIF) kinetic isotope effect was added for CO+OH corresponding to depletions of about 9.4‰ in δ^{18} O(CO) and 0.2‰ in δ^{17} O(CO), which results in an en-

A tagging technique and isotope chemistry modelling





richment of +4.7‰ in $\Delta^{17}O(CO)$. The anomalous KIE was also introduced for the ozone formation reaction (O₂+O) yielding enrichments of $\delta^{18}O(O_3)$ of 90‰ and $\delta^{18}O(O_3)$ of 78‰, correspondingly, resulting in the value of $\Delta^{17}O(O_3)$ of about +30‰. The non-random distribution of oxygen isotopes within the ozone molecule was not considered.

- ⁵ According to estimations (Brenninkmeijer and Röckmann, 1997; Weston, 2001), the kinetic isotope effect leading to the production of mass-dependently fractionated (MDF) carbon monoxide of $\delta^{18}O(CO) \sim 0\%$ from the methane source chain was added. The ozone KIE was set to be either anomalous (reference setup) or mass-dependent (MDF- O_3 setup) in the different simulations.
- ¹⁰ The isotopic carbon tagging setup included the KIE for the CO+OH reaction of a magnitude equivalent to an enrichment of +6.5‰ in δ^{13} C(CO). The isotopic signature of methane was constrained to the value of δ^{13} C(CH₄)=-47.2‰. In combination with the introduced KIEs for methane oxidation by OH and O(¹D) (Saueressig et al., 2001) this source conclusively contributes to CO with a very negative signature of
- 15 -52‰ compared to the other primary sources of about -27‰. In the spring and summertime available OH triggers the KIE-escorted sink and light methane-based refilling of the CO inventory, thus the competition of these two processes mainly determines the variability of the ¹³C/¹²C ratio in CO. To assess the sensitivity of the mechanism to the OH level, the box was simulated in two distinctive regimes of OH seasonal-
- ²⁰ ity emerging in the box positioned at 70° N (HL setup) and 30° N (LL setup) latitude. We further introduced a subsidiary tagging configuration of the mechanism to estimate the fraction of the carbon in CO that has originated from CH₄. For this, all carbonaceous species were tagged into two classes, namely "*M*" (methane) and "*N*" (non-methane) and all molecules of CH₄ were assigned to the class "*M*", whilst the other species' molecules were initialised to the "*N*" class. Reacting methane fills the class "*M*" of the intermediates and eventually ends up in CO. As a result, the value $^{CH_4}f_{CO}=[^{M}CO]/([^{M}CO]+[^{N}CO])$ gives the momentary fraction of CO carbon originating from methane.

Generally the box-model reproduces CO (Fig. 5, upper left) and its isotopic compo-

GMDD 3, 201-272, 2010 A tagging technique and isotope chemistry modelling S. Gromov et al. **Title Page** Abstract Introduction Conclusions References **Figures** Back Full Screen / Esc

Printer-friendly Version

Interactive Discussion



sition well. The average δ^{13} C(CO) signature (Fig. 5, lower left) for the low-latitude (LL) box is lower due to greater input from methane (from 19% in the late winter to 37% in summer) compared to the high-latitude (HL) box (10% to 31%, correspondingly). Since the latter has much less OH, the maxima and minima in δ^{13} C(CO) are less pronounced

- and shifted in time towards the summer. During the fall-winter season the HL box reflects the signature of the primary sources in a characteristic "shoulder" at -27‰. The observed composition reflects the effect of mixing of CO from lower latitudes which is longer exposed to the OH during the transport. The low-latitude CO is less influenced by the transport effect and the LL box captures this.
- ¹⁰ The oxygen composition of CO is more influenced by the source signatures change during the year. The simulated $\delta^{18}O(CO)$ signature in both boxes (Fig. 5, upper right) is overestimated by 5 to 7 permil. We attribute this to the underestimated signatures of the main sources (Table 2). One reason may be that the $\delta^{18}O$ value of CO from CH₄ or NMHC oxidation is not 0‰ as we assumed, but lower. The variability of $\delta^{18}O(CO)$
- ¹⁵ in the LL box is a factor of two lower than that of the HL box due to the increased input from these in-situ sources in the spring-summer season. In the fall-winter season CO is refilled with heavier surface sources. Analogously to the ¹³C case, due to the absence of transport, δ^{18} O(CO) in the HL box starts to decrease with a delay, as OH appears later.
- The essence of the oxygen isotope simulation result is shown in the triple-isotope plot (Fig. 6, reference setup for HL). The enrichments in ¹⁷O and ¹⁸O are found to be massindependent (the magnitude is proportional to the vertical deviation from the MDF-line) reflecting a contribution of the large MIF-signal of ozone. The chemical "mixing" via the intermediates and the isotope exchange reactions cause the HO_x and NO_x groups to "move" along mixing lines of "dilution" with the end members being ozone and the two main oxygen reservoirs of air O₂ and H₂O.

The CO anomaly is reproduced and can be attributed dominantly to the reaction with OH. In CO+OH the isotope effect for ¹⁸O is inverse and the concomitant fractionation for ¹⁷O is uncommonly not of about a half of that of ¹⁸O, but is slightly positive. Thus,

GMDD 3, 201-272, 2010 A tagging technique and isotope chemistry modelling S. Gromov et al. **Title Page** Abstract Introductio Conclusions Reference **Figures** Back Full Screen / Esc Printer-friendly Versior Interactive Discussion



¹⁷O accumulates larger than expected for MDF composition during the OH based oxidation of CO. The Δ¹⁷O(CO) maximum falls on the spring (LL) and mid-summer (HL) period and is weakened during the fall-winter seasons (Fig. 5, lower right) because of surface and in-situ sources dominating. The seasonal cycle in the HL box is delayed and the maxima are weak due to the low OH regime. In the fall-autumn seasons, $\Delta^{17}O(CO)$ in the HL box is also overestimated which can be explained by the imbalance between in situ MIF sources (ozonolysis of unsaturated hydrocarbons) and MDF in-situ and surface sources. Comparing the reference case with the MDF-O₃ setup, it becomes clear that the large ozone MIF signal is found to contribute to the CO anomaly with additional 1% for the presented regime. This in contrast to the nitrogenated compounds whose $\Delta^{17}O$ values are directly related to that of O₃. For the low-latitude box there are no $\Delta^{17}O(CO)$ observations available.

Obviously, important processes such as transport and mixing cannot be represented by a box-model, it is especially noted with the high latitude observations, which are difficult to reproduce because of the "arctic haze" conditions ruling in the winter. Our further studies will focus on a better estimation of emission strengths and signatures, as well as the realisation of consistent AC-GCM simulations. Nevertheless, this comprehensive isotopic chemistry mechanism is able to capture the main features of seasonal changes in species compositions as well as the "chemical mixing" feature.

20 5.3 Performance analysis: tagging versus doubling

25


To estimate the benefit of the optimised tagging technique, we compare the performance of both methods (tagging and doubling) in a series of box-model simulations with kinetic chemistry mechanisms of various complexity. Table 3 lists some MECCA mechanisms, which we "tagged" and "doubled" to simulate a stable carbon isotope chemistry configuration (thus accounting for two additional isotopologue classes). Each selected mechanism was repeatedly simulated in box-model setups for regular

GMDD

3, 201–272, 2010

A tagging technique and isotope chemistry modelling

S. Gromov et al.





(MECCA), doubled (MECCA-DBL) and tagged (MECCA-TAG) cases. We compare the

wall-clock time spent for a one month simulation period.

For the integration of the regular and doubled mechanisms we used the 3rd order Rosenbrock solver (ROS3) with adaptive time stepping; it is provided by the KPP package in MECCA and is very powerful in handling stiff problems efficiently. The integra-

- tion of the tagging mechanism (Eq. 24) was performed with a simple solver based on 5 a modified Runge-Kutta algorithm with adaptive time-step control (RKA). The latter is not very well suited for systems of high stiffness, yet in other cases usually shows a decent performance due to its robustness (Press et al., 1992). Although MECCA-TAG incorporates other more complex solvers, this analysis is to show that even the RKA implemented in the tagged system offers a remarkable speed gain in the competition 10 with the highly efficient ROS3.

To make the comparison more representative, two distinct simulation regimes, namely "free" and "forced", were chosen. In the "free" regime the initial conditions (species abundances and classes ratios) are set once before the simulation starts while

- the system remains closed (i.e. no introduction or removal of the molecules is allowed) 15 during the simulation. As a consequence, the system proceeds towards an equilibrium state in both, abundance and isotopic signature. In the "forced" regime some species are permanently emitted into the box thus keeping the system in a perturbed state. These two regimes are the extremes of conditions of the chemistry grid-boxes
- processed in an AC-GCM, e.g. ranging from grid-boxes positioned at the surface layer 20 (with emissions as part of the boundary conditions) and at the levels where the perturbation is smaller due to smoother species gradients and weaker mixing terms. For the presented simulations, the "forced" regime integration required more computational time because of the larger stiffness of the ODE system to be solved in contrast to the
- "free" regime. Comparing the overall results, we get a rough estimate of the chemistry 25 mechanism performance to be expected in 3-D applications.

In Fig. 7 (left) the simulation times for the different mechanisms and regimes are shown; the average complexity of the mechanisms increases along the abscissa. Figure 7 (right) also depicts the estimated average additional time (expressed as a fraction 3, 201-272, 2010

A tagging technique and isotope chemistry modelling





of the regular mechanism integration time) required to process the doubled and tagged systems. In general, the tagged system outperforms doubling, as expected. Speed gains of a factor 3 and larger are achieved when simulating the M6, M7 and AR mechanisms; for the former two the time saved is to a certain extent proportional to the fractions of the tagged species and reactions. The least speed gain was achieved with M9, which includes sulphur chemistry accounting additionally for carbonaceous species involved in the reactive chemistry, which is inefficiently simulated with RKA in the "forced" regime. The same difficulty appears if higher hydrocarbons were included. For the EVAL mechanism the required CPU-time increased by 30% for tagging and by 70% (80% for M7) for doubling. The mechanism including all gas-phase reactions (AR) requires comparable CPU-times as EVAL, with slightly better results for the tagging, potentially due to a more efficient handling of the halogen chemistry by RKA.

Evidently, each mechanism has its own individual characteristics that may be considered individually for a better optimisation strategy. We note that for the molecular tagging case the integration time is expected to be ~30% less compared to the isotopic tagging; the latter needs one kinetic exchange derivative calculation more, operating with atomic fractions of the species. The overall performance of the tagging technique, however, is very promising, especially in perspective of the tagging of the complex chemistry mechanisms in 3-D model environments.

20 6 MECCA-TAG/DBL implementation in MESSy

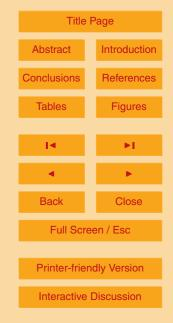
25

Our realisation of the MECCA-TAG and MECCA-DBL sub-submodels allows the simultaneous simulation of an arbitrary number of tagging configurations (i.e. sets of tagged species and reactions). For the tagging, this concept is of a great use when more than one tagging configuration is needed to be simulated with the same regular chemistry mechanism. A particular example is a single AC-GCM simulation with various separate stable isotope configurations that tag the same incorporated regular chemistry mechanism. We stress again that none of each configuration interferes with the other ones

GMDD

3, 201-272, 2010

A tagging technique and isotope chemistry modelling





or with the regular mechanism thus remaining purely diagnostic.

The setup of a particular configuration is controlled by the configuration file (the details are presented in the Appendix C) which contains all necessary information to perform the full (isotopic) tagging of a given mechanism of desired complexity. The

- ⁵ configuration files are used for both, the tagging and the doubling sub-submodels that utilise the same pre-processing routines. The latter parse the selected MECCA chemistry mechanism (i.e. the species and reactions files) and tagging configuration files and automatically generate the sub-submodels code plugged into the destination simulation code. Parsing routines significantly facilitate the model setup, additionally checking
- for possible overlooked inconsistencies, like missing species or mass imbalance in any of the tagged reactions. The latter are also diagnosed for unaccounted sources of the isotopologues in the mechanism (with respect to the approximations described in Sect. 4.3). The execution of the code is controlled (switched on/off) via the MECCA conventional Fortran95 namelist.
- The implementation of the MECCA-TAG/DBL is in conformity with the MESSy standard (Jöckel et al., 2005). This implies the relocation of the code parts to the dedicated layers of the MESSy interface structure according to their functionality. The interface part of MECCA-TAG is responsible for passing the kinetics information from MECCA to the MECCA-TAG kinetics driver. The latter prepares the pair rates for all tagged species
- and invokes the integration and processing of each particular configuration. Each of the tagging configurations resides (see Fig. 8) in the submodel core layer (SMCL) thus being independent from the base model choice. The driver is called from within the submodel interface layer (SMIL) after the call to the regular MECCA integration. The interface layers' routines (which are base model-dependent) at the BMIL layers
- ²⁵ contain subroutines processing I/O and other maintenance and provide the interface to other MESSy submodels and base model. Being in fact an extension of MECCA, MECCA-DBL utilises its infrastructure routines. MECCA-TAG and MECCA-DBL are being included in the latest releases of the MESSy-based box-model CAABA/MECCA (Sander et al., 2010) thus providing diagnostic and isotope modelling extensions to this

GMDD

3, 201–272, 2010

A tagging technique and isotope chemistry modelling





model.

7 Summary

We introduce the kinetic chemistry mechanism tagging technique intended for various applications in our modelling system. Assumptions and approximations are derived and discussed; optimisations of the technique as required for its application in the comprehensive kinetic chemistry module MECCA are presented. The optimised variant is implemented in the sub-submodel MECCA-TAG and intended for the application in complex simulations (specifically 3-D) to reduce the computational demands but with reasonable precision.

- As a particular application, our approach for the modelling of the isotope chemistryenabled mechanisms is described. We review the kinetic chemistry isotopic specifics and peculiarities that are required to be accounted for. In particular, a specific "isotope" transfer approach has to be applied, which differs from the original "molecular" exchange perspective. The evaluation simulations performed with the box-model, focus-
- ¹⁵ ing on stable isotope tagging of the comprehensive mechanism, result in a reasonable agreement with observational data.

Additionally, as a reference, we introduce the sub-submodel MECCA-DBL which comprises the implementation of a non-optimised straightforward doubling of the existing MECCA chemical mechanism. Taking over from MECCA its thorough capabilities

²⁰ and precision, MECCA-DBL can be used as a full isotope-chemistry enabled module intended for less resource-demanding applications (e.g. simulations with the boxmodel). Meanwhile, at the rather high precision/speed trade-off, MECCA-TAG shows a remarkably better performance.

MECCA-TAG/DBL allow flexible multi-configuration tagging of the comprehensive chemistry mechanisms additionally supporting isotope kinetic specifics. The submodels are conform to the Modular Earth Submodel System (MESSy), thus being automatically ready to be coupled to Earth System Models by means of the MESSy

GMDD

3, 201–272, 2010

A tagging technique and isotope chemistry modelling





framework.

Appendix A

See Table A1.

Appendix B

5

Used terms and definitions for the isotopes

Not to be confused with different terms and definitions used to express the isotopic composition and effects, the following definitions are used throughout this document. Those are:

10 (IUPAC definitions, see McNaught and Wilkinson (1997) for details)

- Isotopologue: a molecular entity that differs only in isotopic composition (number of isotopic substitutions), e.g. CH₄, CH₃D, CH₂D₂ are isotopologues.
- Isotopomers: from "isotopic isomers", are the set of different isotope position configurations of a selected isotopologue. Hence, ¹⁵N¹⁴N¹⁶O, ¹⁴N¹⁵N¹⁶O are the isotopomers, so are CH₂DCH=O and CH₃CD=O.

15

(Conventional definitions)

- Isotopic ratio *R* is the *atomic* abundance ratio of any minor to a major abundant isotope:

$$^{13C}R(CO) = \frac{^{13}C}{^{12}C} in CO$$

GMDD

3, 201–272, 2010

A tagging technique and isotope chemistry modelling

Title Page			
Abstract	Introduction		
Conclusions	References		
Tables	ables Figures		
•	•		
Back Close			
Full Screen / Esc			
Printer-friendly Version			
Interactive Discussion			



- The delta-notation is used to express the difference of a given sample isotopic ratio relative to the reference material sample, usually reported in permil:

$$\delta^{13}\mathrm{C(CO)} = \left(\frac{{}^{13\mathrm{C}}R(\mathrm{CO})}{{}^{13\mathrm{C}}R_{\mathrm{VPDB}}} - 1\right) \cdot 1000$$

5

10

15

 The isotopic fractionation constant *ɛ* expresses the difference of one compartment isotopic ratio relatively to another, often used to describe isotopic composition changes due to various processes (e.g. soil uptake fractionation, vapour pressure isotope effect, KIE, etc.):

$$\varepsilon^{18}O(H_2O)_{v.p.i.e.} = \left(\frac{{}^{18O}R(H_2O)_{vapour}}{{}^{18O}R(H_2O)_{liquid}} - 1\right) \cdot 1000$$

- The isotopic fractionation factor α determines how much faster/slower the reaction with the minor isotopologue goes relative to the reaction with the major isotopologue:

$$^{13}\alpha_{\rm CH_4+OH} = {}^{13}k_{\rm CH_4+OH} / {}^{12}k_{\rm CH_4+OH}$$

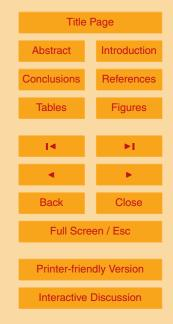
where ${}^{i}k_{CH_4+OH}$ is the CH₄+OH \rightarrow reaction rate corresponding to the i^{th} isotopologue. Note that this definition differs from the UIPAC-recommended definition of α as the ratio of reaction rate of the isotopically light (lower atomic mass) species to the rate of the heavy (higher atomic mass) ones (Coplen et al., 2002).

 The capital delta notation is used to express the composition deviation from general, largely observed correlation between minor isotopologues enrichments,

GMDD

3, 201-272, 2010

A tagging technique and isotope chemistry modelling





called mass-independent isotopic fractionation (MIF):

$$\Delta^{17}O \equiv \frac{\left(\delta^{17}O+1\right)}{\left(\delta^{18}O+1\right)^{\beta}},$$

where β determines the slope of the line on which the data points of the massdependently fractionated composition fall in the three-isotope plot. The value β is close to 0.5 but varies individually for a particular species and fractionation process. Here, for universality, we use the value of β =0.528 derived for the meteoric waters (Barkan and Luz, 2005) for all species. With relation to the atmospheric reservoir (where the magnitude of isotope ratios deviation is not large) the relation above can be linearly approximated as:

 $\Delta^{17}O \cong \delta^{17}O - \beta \cdot \delta^{18}O$

We refer the reader to the literature (Brenninkmeijer et al., 2003; Johnson et al., 2002; Kaye, 1987; Kohen and Limbach, 2006; Schauble, 2004) for an extensive review of the isotopic effects and their application in atmospheric studies.

Appendix C

15

5

10

Example of the tagging configuration file

The tagging/doubling configuration file contains dedicated sections (each starts with a section name framed with the squared braces, an example is presented in Fig. 9), that provide the following input data:

²⁰ TAG : the general tagging information including the unique tagging name, the number of classes and their names, the selection of the integrator (for tagging), other

GMDD

3, 201–272, 2010

A tagging technique and isotope chemistry modelling





parameters (omitted here). When the isotopic tagging is performed, this section includes also the reference (name) of the tagged isotope element and the atomic masses of considered isotopes.

SPC : the list of species intended to be tagged, including the number of atoms of the tagged isotope element constituting the molecule. The latter, if not set to unity, indicates that the tagging should be performed accounting for the isotope transfer, otherwise the molecular tagging is performed. Optionally one can specify the initial distribution of classes or isotope ratios (both fraction and δ -permil values are supported).

- ¹⁰ SRC : the optional information on particular composition transfer (see Sect. 4) in selected reactions, referring to the corresponding reaction abbreviations in the MECCA equation file. The particular entry describing educt-to-product exchange is given in a form of an equation; one can specify the arbitrary branching ratio coefficients $(\eta_r^{e \to \rho})$ for the products. During the parsing, all branching ratios are normalized to unity for each pair of products in a selected reaction.
 - KIE : the list of kinetic isotope effects included in the setup. The syntax is similar to that in the [SRC] section, i.e. includes the reaction abbreviation, the isotopologue and the rate modifier (e.g. an expression that should be added to the reaction rate, in form of "* α " where α is substituted by the fractionation factor).
- IEX : this section lists the additional reactions to be introduced to account for the isotope exchange in the mechanism. The new reactions will be added to the MECCA equation according to Eq. (15) in case of doubling. The record for each reaction (syntax is depicted below) includes the reaction abbreviation, two exchanging species names and the reaction rate. The kinetic isotope effects for the forward and backward reactions must be listed in the [KIE] section.

Acknowledgements. We would like to thank D. Taraborrelli for the momentous help with the clarification of the isotope transfer in the studied chemical mechanism, particularly



GMDD



for the VOCs oxidation part. Authors also would like to acknowledge the use Graphvis program for some of the graphics presented here; Graphvis is a product of AT&T Research (http://www.graphviz.org).

⁵ The service charges for this open access publication have been covered by the Max Planck Society.

References

15

30

- Allan, W., Manning, M. R., Lassey, K. R., Lowe, D. C., and Gomez, A. J.: Modeling the variation of delta C-13 in atmospheric methane: Phase ellipses and the kinetic isotope effect, Global
- ¹⁰ Biogeochem. Cy., 15, 467–481, 2001.
 - Barkan, E. and Luz, B.: High precision measurements of 17O/16O and 18O/16O ratios in H₂O, Rapid Communications in Mass Spectrometry, 19, 3737–3742, 2005.
 - Bergamaschi, P., Hein, R., Brenninkmeijer, C. A. M., and Crutzen, P. J.: Inverse modeling of the global CO cycle 2. Inversion of C-13/C-12 and O-18/O-16 isotope ratios, J. Geophys. Res.-Atmos., 105, 1929–1945, 2000.
 - Bloch, R.: A Practical Method to Integrate Some Stiff Systems, Comput. Biomed. Res., 24, 420–428, 1991.
 - Boering, K. A., Jackson, T., Hoag, K. J., Cole, A. S., Perri, M. J., Thiemens, M., and Atlas, E.: Observations of the anomalous oxygen isotopic composition of carbon dioxide in the
- lower stratosphere and the flux of the anomaly to the troposphere, Geophys. Res. Lett., 31, L03109, doi:10.1029/2003gl018451, 2004.
 - Brenninkmeijer, C. A. M. and Röckmann, T.: Principal factors determining the O-18/O-16 ratio of atmospheric CO as derived from observations in the southern hemispheric troposphere and lowermost stratosphere, J. Geophys. Res.-Atmos., 102, 25477–25485, 1997.
- ²⁵ Brenninkmeijer, C. A. M., Röckmann, T., Bräunlich, M., Jöckel, P., and Bergamaschi, P.: Review of progress in isotope studies of atmospheric carbon monoxide, Chemosphere, 1, 33–52, doi:10.1016/S1465-9972(99)00018-5, 1999.

Brenninkmeijer, C. A. M., Janssen, C., Kaiser, J., Röckmann, T., Rhee, T. S., and Assonov, S. S.: Isotope effects in the chemistry of atmospheric trace compounds, Chem. Rev., 103, 5125–5161, doi:10.1021/Cr020644k, 2003.

GMDD

3, 201–272, 2010

A tagging technique and isotope chemistry modelling





- Coplen, T. B., Bohlke, J. K., De Bievre, P., Ding, T., Holden, N. E., Hopple, J. A., Krouse, H. R., Lamberty, A., Peiser, H. S., Revesz, K., Rieder, S. E., Rosman, K. J. R., Roth, E., Taylor, P. D. P., Vocke, R. D., and Xiao, Y. K.: Isotope-abundance variations of selected elements (IUPAC Technical Report), Pure Appl. Chem., 74, 1987–2017, 2002.
- ⁵ Cuntz, M., Ciais, P., Hoffmann, G., and Knorr, W.: A comprehensive global three-dimensional model of delta O-18 in atmospheric CO₂: 1. Validation of surface processes, J. Geophys. Res.-Atmos., 108, 4527, doi:10.1029/2002jd003153, 2003.
 - Dubey, M. K., Mohrschladt, R., Donahue, N. M., and Anderson, J. G.: Isotope specific kinetics of hydroxyl radical (OH) with water (H2O): Testing models of reactivity and atmospheric fractionation, J. Phys. Chem. A, 101, 1494–1500, 1997.
- Duncan, B. N., Logan, J. A., Bey, I., Megretskaia, I. A., Yantosca, R. M., Novelli, P. C., Jones, N. B., and Rinsland, C. P.: Global budget of CO, 1988–1997: Source estimates and validation with a global model, J. Geophys. Res.-Atmos., 112, D22301, doi:10.1029/2007jd008459, 2007.
- ¹⁵ Eriksson, K., Johnson, C., and Logg, A.: Explicit time-stepping for stiff ODES, SIAM Journal on Scientific Computing, 25, 1142–1157, 2003.
 - Gros, V., Röckmann, T., Jöckel, P., and Brenninkmeijer, C. A. M.: Monitoring of atmospheric carbon monoxide and its isotopic composition, International Symposium on Isotopomers, Yokohama, Japan, 2001.
- Gros, V., Jöckel, P., Brenninkmeijer, C. A. M., Röckmann, T., Meinhardt, F., and Graul, R.: Characterization of pollution events observed at Schauinsland, Germany, using CO and its stable isotopes, Atmos. Environ., 36, 2831–2840, Pii S1352-2310(02)00144-9, 2002.
 - Jöckel, P., Sander, R., Kerkweg, A., Tost, H., and Lelieveld, J.: Technical Note: The Modular Earth Submodel System (MESSy) – a new approach towards Earth System Modeling, At-

²⁵ mos. Chem. Phys., 5, 433–444, 2005, http://www.atmos-chem-phys.net/5/433/2005/.

10

- Jöckel, P., Tost, H., Pozzer, A., Brühl, C., Buchholz, J., Ganzeveld, L., Hoor, P., Kerkweg, A., Lawrence, M. G., Sander, R., Steil, B., Stiller, G., Tanarhte, M., Taraborrelli, D., van Aardenne, J., and Lelieveld, J.: The atmospheric chemistry general circulation model
- ³⁰ ECHAM5/MESSy1: consistent simulation of ozone from the surface to the mesosphere, Atmos. Chem. Phys., 6, 5067–5104, 2006,

http://www.atmos-chem-phys.net/6/5067/2006/.

Jöckel, P., Kerkweg, A., Buchholz-Dietsch, J., Tost, H., Sander, R., and Pozzer, A.: Technical

GMDD

3, 201–272, 2010

A tagging technique and isotope chemistry modelling

Title Page			
Abstract	Introduction		
Conclusions	References		
Tables Figures			
•			
Back Close			
Full Screen / Esc			
Printer-friendly Version			
Interactive Discussion			



Note: Coupling of chemical processes with the Modular Earth Submodel System (MESSy) submodel TRACER, Atmos. Chem. Phys., 8, 1677–1687, 2008, http://www.atmos-chem-phys.net/8/1677/2008/.

Johnson, M. S., Feilberg, K. L., von Hessberg, P., and Nielsen, O. J.: Isotopic processes in

- atmospheric chemistry, Chem. Soc. Rev., 31, 313–323, doi:10.1039/B108011n, 2002. 5 Johnston, J. C., Röckmann, T., and Brenninkmeijer, C. A. M.: CO2+O(1D) isotopic exchange: Laboratory and modeling studies, J. Geophys. Res.-Atmos., 105, 15213–15229, 2000.
 - Kato, S., Akimoto, H., Röckmann, T., Bräunlich, M., and Brenninkmeijer, C. A. M.: Stable isotopic compositions of carbon monoxide from biomass burning experiments, Atmos. Environ., 33, 4357-4362, 1999.
- 10
 - Kaye, J. A.: Mechanisms and Observations for Isotope Fractionation of Molecular-Species in Planetary-Atmospheres, Rev. Geophys., 25, 1609–1658, 1987.

Kohen, A. and Limbach, H.-H.: Isotope Effects in Chemistry and Biology, CRC Press/Taylor and Francis Group, Boca Raton, FL 33487-2742, 1074 pp., 2006.

- Lassev, K. R., Lowe, D. C., Brenninkmeijer, C. A. M., and Gomez, A. J.; Atmospheric Methane 15 and Its Carbon Isotopes in the Southern-Hemisphere - Their Time-Series and an Instructive Model, Chemosphere, 26, 95-109, 1993.
 - Lehmann, R.: An algorithm for the determination of all significant pathways in chemical reaction systems, JJ. Atmos. Chem., 47, 45-78, 2004.
- Lelieveld, J. and Crutzen, P. J.: The Role of Clouds in Tropospheric Photochemistry, J. Atmos. 20 Chem., 12, 229-267, 1991.
 - Liang, M. C. and Yung, Y. L.: Sources of the oxygen isotopic anomaly in atmospheric N2O, J. Geophys. Res.-Atmos., 112, D13307, doi:10.1029/2006jd007876, 2007.

Liang, M. C., Blake, G. A., and Yung, Y. L.: Seasonal cycle of (COO)-O-16-O-16, (COO)-O-

- 16-O-17, and (COO)-O-16-O-18 in the middle atmosphere: Implications for mesospheric 25 dynamics and biogeochemical sources and sinks of CO₂, J. Geophys. Res.-Atmos., 113, D12305, doi:10.1029/2007jd008392, 2008.
 - Lyons, J. R.: Transfer of mass-independent fractionation in ozone to other oxygen-containing radicals in the atmosphere, Geophys. Res. Lett., 28, 3231-3234, 2001.
- 30 Manning, M. R., Brenninkmeijer, C. A. M., and Allan, W.: Atmospheric carbon monoxide budget of the southern hemisphere: Implications of C-13/C-12 measurements, J. Geophys. Res.-Atmos., 102, 10673-10682, 1997.

McCarthy, M. C., Boering, K. A., Rice, A. L., Tyler, S. C., Connell, P., and Atlas, E.: Carbon

GMDD

3, 201–272, 2010

A tagging technique and isotope chemistry modelling





and hydrogen isotopic compositions of stratospheric methane: 2. Two-dimensional model results and implications for kinetic isotope effects, J. Geophys. Res.-Atmos., 108(18), 4461 doi:10.1029/2002jd003183, 2003.

McNaught, A. D. and Wilkinson, A.: Compendium of Chemical Terminology, 2nd ed., Blackwell Science, 1997.

Pieterse, G., Krol, M. C., and Röckmann, T.: A consistent molecular hydrogen isotope chemistry scheme based on an independent bond approximation, Atmos. Chem. Phys., 9, 8503–8529, 2009,

http://www.atmos-chem-phys.net/9/8503/2009/.

- ¹⁰ Press, W. H., Teukolsky, S. A., Flannery, B. P., and Vetterling, W. T.: Numerical Recipes in FORTRAN: The Art of Scientific Computing, Cambridge University Press, 1992.
 - Quay, P. D., King, S. L., Stutsman, J., Wilbur, D. O., Steele, L. P., Fung, I., Gammon, R. H., Brown, T. A., Farwell, G. W., Grootes, P. M., and Schmidt, F. H.: Carbon isotopic composition of atmospheric CH₄: Fossil and biomass burning source strengths, Global Biogeochem. Cy., 5, 25–47, 1991.

15

20

5

Röckmann, T., Brenninkmeijer, C. A. M., Neeb, P., and Crutzen, P. J.: Ozonolysis of nonmethane hydrocarbons as a source of the observed mass independent oxygen isotope enrichment in tropospheric CO, J. Geophys. Res.-Atmos., 103, 1463–1470, 1998a.

Röckmann, T., Brenninkmeijer, C. A. M., Saueressig, G., Bergamaschi, P., Crowley, J. N., Fischer, H., and Crutzen, P. J.: Mass-independent oxygen isotope fractionation in atmospheric CO as a result of the reaction CO+OH, Science, 281, 544–546, 1998b.

Röckmann, T., Jöckel, P., Gros, V., Bräunlich, M., Possnert, G., and Brenninkmeijer, C. A. M.: Using ¹⁴C, ¹³C, ¹⁸O and ¹⁷O isotopic variations to provide insights into the high northern latitude surface CO inventory, Atmos. Chem. Phys., 2, 147–159, 2002,

http://www.atmos-chem-phys.net/2/147/2002/.

Sander, R., Kerkweg, A., Jöckel, P., and Lelieveld, J.: Technical note: The new comprehensive atmospheric chemistry module MECCA, Atmos. Chem. Phys., 5, 445–450, 2005, http://www.atmos-chem-phys.net/5/445/2005/.

Sander, R., Baumgaertner, A. J. G., Gromov, S., Harder, H., Jöckel, P., Kerkweg, A., Ku-

- ³⁰ bistin, D., Riede, H., Taraborrelli, D., and Tost, H.: The atmospheric chemistry box model CAABA/MECCA-3.0, Geosci. Model Dev., in preparation, 2010.
 - Sandu, A. and Sander, R.: Technical note: Simulating chemical systems in Fortran90 and Matlab with the Kinetic PreProcessor KPP-2.1, Atmos. Chem. Phys., 6, 187–195, 2006,

GMDD

3, 201–272, 2010

A tagging technique and isotope chemistry modelling

Title Page		
Abstract	Introduction	
Conclusions	References	
Tables	Figures	
14	►I.	
•	•	
Back Close		
Full Screen / Esc		
Printer-friendly Version		
Interactive Discussion		
Interactive	Discussion	



http://www.atmos-chem-phys.net/6/187/2006/.

- Saueressig, G., Crowley, J. N., Bergamaschi, P., Bruhl, C., Brenninkmeijer, C. A. M., and Fischer, H.: Carbon 13 and D kinetic isotope effects in the reactions of CH₄ with O(D-1) and OH: New laboratory measurements and their implications for the isotopic composition of
- stratospheric methane, J. Geophys. Res.-Atmos., 106, 23127–23138, 2001. Schauble, E. A.: Applying Stable Isotope Fractionation Theory to New Systems, Rev. Mineral.
 - Geochem., 55, 65–111, doi:10.2138/gsrmg.55.1.65, 2004.
 - Thiemens, M. H.: History and applications of mass-independent isotope effects, Annual Rev. Earth Planet. Sci., 34, 217–262, doi:10.1146/annurev.earth.34.031405.125026, 2006.
- ¹⁰ Weston, R. E.: Oxygen isotope effects in the oxidation of methane to carbon monoxide, J. Phys. Chem. A, 105, 1656–1661, 2001.
 - Yung, Y. L., Demore, W. B., and Pinto, J. P.: Isotopic exchange between carbon-dioxide and ozone via O(1D) in the stratosphere, Geophys. Res. Lett., 18, 13–16, 1991.
 - Yung, Y. L., Lee, A. Y. T., Irion, F. W., DeMore, W. B., and Wen, J.: Carbon dioxide in the atmosphere: Isotopic exchange with ozone and its use as a tracer in the middle atmosphere,
 - J. Geophys. Res.-Atmos., 102, 10857–10866, 1997.

15

Zahn, A., Franz, P., Bechtel, C., Grooß, J.-U., and Röckmann, T.: Modelling the budget of middle atmospheric water vapour isotopes, Atmos. Chem. Phys., 6, 2073–2090, 2006, http://www.atmos-chem-phys.net/6/2073/2006/.

3, 201–272, 2010

A tagging technique and isotope chemistry modelling

Title Page			
Abstract Introduction			
Conclusions	References		
Tables	Figures		
I ∢ ►I			
•	•		
Back	Back Close		
Full Screen / Esc			
Printer-friendly Version			
Interactive Discussion			



Regular mechanism	Doubled mechanism (additions to regular)
Species (in MECCA species li	ist)
$\{C_n\}$	$\left\{ {^{{\operatorname{mai}}}{C_n}, {^{{\operatorname{min}},{\operatorname{l}}}{C_n}, \cdots, {^{{\operatorname{min}},{\mathcal{M}}-{\operatorname{l}}}{C_n}}} \right\}$
Equations (in MECCA reaction	ons list)
(regular reaction) ^{a)} $C_e + C_n \xrightarrow{\xi_r} \sum_{p \in P_r} s_p \cdot C_p$	$\int_{p\in P_r}^{\max} C_e + (C_n) \xrightarrow{\xi_r} (C_n) + \sum_{p\in P_r} \eta_r^{e \to p} \cdot s_{rp} \xrightarrow{\max} C_p$
$p \in P_r$	$\begin{cases} {}^{\operatorname{maj}}C_{e} + (C_{n}) \xrightarrow{\xi_{r}} (C_{n}) + \sum_{p \in P_{r}} \eta_{r}^{e \to p} \cdot s_{rp} {}^{\operatorname{maj}}C_{p} \\ {}^{\operatorname{min}_{J}}C_{e} + (C_{n}) \xrightarrow{i_{a_{n},\xi_{r}}} (C_{n}) + \sum_{p \in P_{r}} \eta_{r}^{e \to p} \cdot s_{rp} \left[\frac{q_{p}}{q_{e}} {}^{\operatorname{min}_{J}}C_{p} + \left(1 - \frac{q_{p}}{q_{e}} \right) {}^{\operatorname{maj}}C_{p} \right] \end{cases}$
(reaction with the specified particular source) ^{b)}	$\left[\left(C_n + C_e \right)^{-\frac{\min_{f_x \in \mathcal{S}^*}}{2}} \left(C_n + C_e \right) + \sum_{p \in P_r^{n-p}} \eta_r^{s \to p} \cdot s_{rp} \prod_{rail}^{mai} C_p \right]$
$C_e + C_n \xrightarrow{\xi_r} \sum_{p \in P_r} s_p \cdot C_p$ $C_s \to C_p$	$\begin{cases} \left(C_n + C_e\right)^{-\min_{f_s, \xi_r}} \rightarrow \left(C_n + C_e\right) + \sum_{p \in P_r^{s \to p}} \eta_r^{s \to p} \cdot s_{rp} \operatorname{maj} C_p \\ \left(C_n + C_e\right)^{-\frac{ij}{\alpha_r, \min_{f_s, \xi_r}}} \rightarrow \left(C_n + C_e\right) + \sum_{p \in P_r^{s \to p}} \eta_r^{s \to p} \cdot s_{rp} \left[\frac{q_p}{q_s} \operatorname{min}_j C_p + \left(1 - \frac{q_p}{q_s}\right) \operatorname{maj} C_p\right] \end{cases}$
s	$(educts \ destruction) \begin{cases} {}^{\operatorname{real}}C_e + (C_n) - \frac{\varepsilon_r}{\varepsilon_r} \to (C_n) \\ (C_e) + {}^{\operatorname{real}}C_n - \frac{\varepsilon_r}{\varepsilon_r} \to (C_e) \\ {}^{\operatorname{real}}m_e + (C_n) - \frac{\varepsilon_r}{\alpha_e,\varepsilon_r} \to (C_n) \\ (C_e) + {}^{\operatorname{real}}C_n - \frac{s_r}{\alpha_e,\varepsilon_r} \to (C_e) \end{cases}$
(isotope exchange reaction) $C_a \xleftarrow{\tilde{\xi}_r} C_b$	$\begin{cases} {}^{\min,l}C_a + {}^{\max j}C_b - {}^{{}^{\underline{\lambda}^{+\alpha_b,i,\beta}}\underline{\beta},\underline{\zeta}_{T}} \to {}^{\min j}C_a + {}^{\min,l}C_b \\ {}^{\max j}C_a + {}^{\min,j}C_b - {}^{{}^{\underline{\lambda}^{+\alpha_b,i,\beta}}\underline{\beta},\underline{\zeta}_{T}} \to {}^{\min,l}C_a + {}^{\max j}C_b \end{cases}$

Table 1a. Example for implicit isotopic doubling of the regular chemical mechanism.

Notation as before. Bracketed species are those from the regular mechanism used as virtual catalysts. Here we feature the reaction rate constant ξ_r instead of reaction rate k_r .

^a For this bimolecular reaction only one pair of equations in which C_n is used as a catalyst is shown, another pair for C_e is to be written in analogous way; thus one reaction of two tagged species of *M* isotopologues requires 2 *M* reactions to be added.


^b The isotopic composition of the specific source C_s is accounted via its isotopologues molecular fractions f_s incorporated in the reaction rate coefficient. Each particular source requires an additional set of M equations. The educts are destroyed separately in an additional set of virtual equations.

GMDD 3, 201-272, 2010 A tagging technique and isotope chemistry modelling S. Gromov et al. Title Page Abstract Introduction Conclusions References **Tables Figures** 14 Back Close Full Screen / Esc **Printer-friendly Version**

Interactive Discussion



Table 1b. Example for explicit isotopic doubling of the regular chemical mechanism.



Notation as before. The isotope exchange and particular composition source reactions are parameterised identical to the implicit doubling case. Similarly, the doubled species are used as the catalysts in virtual reactions.

^a Shown example of bimolecular reaction of two doubled species presents only reactions of major and i^{th} minor isotopologues and a pair of i^{th} and j^{th} minor isotopologues. Considering all possible combinations of reactants' isotopologues, the total number of replicated reactions for *M* isotopologues amounts to 2^{M} .

GMDD

3, 201-272, 2010

A tagging technique and isotope chemistry modelling





GMDD

3, 201-272, 2010

A tagging technique and isotope chemistry modelling

S. Gromov et al.



 δ^{13} C (‰) δ^{18} O (‰) Δ¹⁷O (‰) Trace gas emission source **Biomass burning** -24.517.2 0 **Biofuel usage** -27.5 17.2 0 Fossil fuel combustion -27.5 23.5 0 Waste burning -27.517.2 0 **Biogenic emission** -27.00 0 Chemical (in-situ) sources and KIEs for CO

Emission and in-situ sources and their signatures used in the box-model

-51.9

-27.0

+6.5

0

0

90.0

-9.4

0

0

30.0

+4.7

CH₄ oxidation

NMHCs oxidation

CO oxidation by OH^c

Table 2.

simulations^{a,b}.

^a See Jöckel et al. (2006) for emission sources classification.

Alkenes ozonolysis (O₃ signature)

^b See Brenninkmeijer and Röckmann, 1997; Brenninkmeijer et al., 1999; Gros et al., 2002; Kato et al., 1999; Röckmann et al., 1998a, b, 2002) for references.

^c Listed are the enrichments (depletions) in CO due to the KIE.



Table 3. Comparison of selected MECCA mechanisms.

26 (51)

42 (84)

65 (145)

100 (253)

132 (342)

Regular mechanism Amount of tagged Doubled mechanism

Number of simulated species (reactions)

8 (15)

13 (27)

47 (109)

60 (140)

69 (170)

42 (81)

68 (138)

159 (363)

220 (533)

270 (682)

G	Ν	Λ	D	D
9	1	4		

3, 201–272, 2010

A tagging technique and isotope chemistry modelling

Remarks, reference^a

Minimum (C1) carbon

chemistry, used in the simulation presented in

^e Includes chlorine

^{b,c,e} Used in EMAC evalu-

ation simulation (see Jöckel et al., 2006, Appendix B), used in the simulation presented in

Sect. 5.2.1.

chemistry

Sect. 5.2.2.

^{b,c,d,e} Complete

gas-phase reactions set

b

S. Gromov et al.

Title Page				
Abstract Introduction				
Conclusions	References			
Tables	Tables Figures			
Back Close				
Full Screen / Esc				
Printer-friendly Version				
Interactive Discussion				

^a for a general MECCA mechanisms reference, see Sander et al. (2005). ^b Includes higher hydrocarbons (C₂ to isoprene) species and reactions.

^c Includes higher hydrocarbons (C₂ to isoprene) species and

^d Includes halogen chemistry (excluded in other mechanisms).

^e Includes sulphur chemistry.

Abbr.

M6

M9

M7

EVAL

AR

Table A1. Notation used.

symbol	meaning, [units]	example or definition	3, 201–2	72, 2010
N _S	number of tagged species			
C n	subset of tagged species particular species index in the tagged species subset	$C = \left\{ C_1, \dots, C_{N_S} \right\}$ $n = 1, \dots, N_S$	and is	technique sotope
C _n	n^{th} tagged species concentration, [molec cm ⁻³]	if C_n refers to CO, $c_n = [CO]$	-	modelling
N _R	number of tagged reactions		S. Gromov et al.	
R	subset of tagged reactions	$R = \left\{ R_1, \dots, R_{N_R} \right\}$		
r	tagged reaction index	$r = 1, \dots, N_R$	Title	Page
k _r	r^{th} reaction rate, the product of the educt(s) concentration(s) and specific reaction rate coefficient, [molec cm ⁻³ s ⁻¹]		Abstract	Introduction References
P _r	subset of tagged products in <i>r</i> th reaction	for example reaction ^a and a set of tagged carbonaceous species: $P_R = \{CH_3O_2; H_2CO\},\$ for oxygen-bearing species: $P_R = \{CH_3O_2; H_2CO; OH; H_2O\}$	Tables	Figures
e,p	species indices referring to current reaction educts, products	for example reaction ^a and a set of tagged carbonaceous species: <i>e</i> refers to CH_3OOH	■ Back	► Close
s _{rp}	r^{th} tagged reaction p^{th} product stoichiometric coefficient	ρ refers to CH ₃ O ₂ , H ₂ CO for example reaction ^a $s_{CH_3O_2} = 0.7$, $s_{H_2CO} = 0.3$	Full Screen / Esc	
<i>q</i> _{<i>n</i>}	specific stoichiometric weight of the species C_n ; for the isotopic tagging: number of atoms of selected chemical element (atomic number <i>Z</i>) in C_n	if <i>n</i> refers to CH_3O_2 , – for carbon $q_n = 1$; – for oxygen $q_n = 2$	Printer-friendly Version	



GMDD

Table A1. Continued.

symbol	meaning, [units]	example or definition
$\eta_r^{e \to p}$	r^{th} reaction branching ratio, a fraction of the contribution of the educt C_{θ} to the product C_{ρ}	for example reaction ^b $\eta_r^{O_2 \rightarrow O_3} = \frac{2}{3}, \eta_r^{O_1^{(3p)} \rightarrow O_3} = \frac{1}{3}$
N _S	number of tagged species	<i>a</i> 75 <i>a</i> 75
τ	regular mechanism (KPP) integration time step [s]	
A _r	r^{th} reaction approximated rate [molec cm ⁻³ s ⁻¹]	$A_r = \frac{1}{\tau} \int_{t_0}^{t_0 + \tau} k_r dt$
J	tagged system rate matrix of the size N_S by N_S elements [molec cm ⁻³ s ⁻¹]	if <i>n</i> refers to CO, <i>e</i> refers to HCHO: $\mathbf{J}_{n,n}$ is the total sink rate of CO $\mathbf{J}_{n,e}$ is the pair rate of HCHO→CO
М	number of tagging classes (number of isotopologues considered in case of isotopic tagging)	$M = 2$ for ${}^{12}C/{}^{13}C$ isotopes; $M = 3$ for ${}^{16}O/{}^{17}O/{}^{18}O$ isotopes
т	tagging class index	<i>m</i> = 1 <i>M</i>
${}^{m}C_{n}$	tagged mechanism n^{th} species m^{th} class species	
^m C _n	tagged mechanism n^{th} species m^{th} class species concentration	$C_n = \sum_{m=1}^{M} {}^m C_n, {}^m f_n = \frac{{}^m C_n}{\frac{M}{2} {}^r C_n}$
^m f _n	share of m^{th} class species in total n^{th} species molecular abundance	/=1 "
i	minor isotopologue index	<i>i</i> = 1 <i>M</i> -1
$^{\mathrm{maj}}C_n$, $^{\mathrm{min},i}C_n$	isotopically tagged mechanism n^{th} species major and i^{th} minor isotopologues	${}^{\text{maj}}C_n$ is equivalent to ${}^{1}C_n^{\min,i}C_n$ is equivalent to ${}^{1+i}C_n$, $i = 1M-1$
^{maj} C _n , ^{min,i} C _n	isotopically tagged mechanism n^{th} species major and i^{th} minor isotopologues concentration	if C_n refers to CO, for oxygen isotopes major isotopologue: $^{\text{maj}}c_n = [C^{16}O]$, minor isotopologues: $^{\text{min,1}}c_n = [C^{17}O], ^{\text{min,2}}c_n = [C^{18}O]$

GMDD

3, 201–272, 2010

A tagging technique and isotope chemistry modelling

S. Gromov et al.

Title Page				
Abstract	Abstract Introduction			
Conclusions	References			
Tables	Tables Figures			
14	ÞI			
Back Close				
Full Screen / Esc				
Printer-friendly Version				
Interactive Discussion				

 \sim

BY

Table A1. Continued.

symbol	meaning, [units]	example or definition	3, 2
$^{\mathrm{maj}}f_n$, $^{\mathrm{min},i}f_n$	respective shares of the major and i^{th} minor isotopologue molecules in n^{th} species total molecular abundance; ${}^{mal}f_n$ is equivalent to ${}^{1}f_n^{\min,i}f_n$ is equivalent to ${}^{1+i}f_n$, $i = 1M-1$	$^{\operatorname{maj}} f_n = \frac{{}^{\operatorname{maj}} c_n}{{}^{\operatorname{maj}} c_n + \sum_{i=1}^{M-1} c_n}$ $^{\operatorname{min},i} f_n = \frac{{}^{\operatorname{min},i} c_n}{{}^{\operatorname{min},i} c_n}$ $^{\operatorname{min},i} f_n = \frac{{}^{\operatorname{min},i} c_n}{{}^{\operatorname{min},i} c_n + \sum_{i=1}^{M-1} {}^{\operatorname{min},i} c_n}$	A tag a chem
$\sum_{rare,i}^{abu,i} \chi_n$,	respective shares of abundant and rare isotope atoms (of the same atomic number <i>Z</i>) in $^{\min,i}C_n$ isotopologue	^{rare,i} $\chi_n = \frac{1}{q_n} \cdot \frac{\min, i}{f_n} f_n$ ^{abu,i} $\chi_n = \frac{(q_n - 1)}{q_n} \cdot \frac{\min, i}{f_n} f_n$	S.
^{min, i} J	copy of the rate matrix J with some changed elements account- ing for KIE for i^{th} minor isotopologue in the isotopically tagged system [molec cm ⁻³ s ⁻¹]		
^{e,i} a _r	KIE fractionation factor for ${}^{\min,i}C_e$ isotopologue educt in r^{th} reaction	${}^{^{13}\text{CH}_4}\alpha_{\text{CH}_4+\text{OH}} = k_{{}^{13}\text{CH}_4+\text{OH}} / k_{{}^{12}\text{CH}_4+\text{OH}}$	Abstra
$^{a,i}\beta_r$	isotope exchange reaction fractionation factor for ${}^{\min,i}C_a$ isotopologue		Table
$\lambda_r^{a \to b}$	probability of rare isotope transfer from C_a to C_b species in the isotope exchange reaction r	$\lambda_r^{a \to b} = \frac{q_b}{q_a + q_b}$	14
${}^{i}I_{r}^{a\leftrightarrow b}$	the rate of i^{th} rare isotope atom transfer from C_a to C_b species in the isotope exchange reaction r [molec cm ⁻³ s ⁻¹]		■ Back
ⁱ γ _a	net rate of gain (loss) of i^{th} rare isotope atoms by C_a species due to all isotope exchange reactions it participates in [molec cm ⁻³ s ⁻¹]	${}^{i}\gamma_{a} = -\sum_{r_{i\in\mathbf{X}}}{}^{i}I_{r_{i\in\mathbf{X}}}^{a\leftrightarrow b}$	Fu

^a example reaction: CH₃OOH+OH $\rightarrow 0.7 \cdot CH_3O_2 + 0.3 \cdot H_2CO + 0.3 \cdot OH + H_2O$ ^b example reaction: O₂ + O(³P) $\rightarrow O_3$.



3, 201–272, 2010

A tagging technique and isotope chemistry modelling

Title Page		
Abstract	Introduction	
Conclusions	References	
Tables	Figures	
•		
Back	Close	
Full Screen / Esc		
Printer-friendly Version		
Interactive Discussion		



В		R
	-	
	P	
	E)

Fig. 1. Illustration to the rate approximation example (see text).

GMDD

3, 201–272, 2010

A tagging technique and isotope chemistry modelling

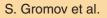
Title Page		
Abstract	Introduction	
Conclusions	References	
Tables	Figures	
14	► I	
•	•	
Back	Close	
Full Screen / Esc		
Printer-frier	ndly Version	
Printer-frier Interactive	-	



GMDD

3, 201–272, 2010

A tagging technique and isotope chemistry modelling







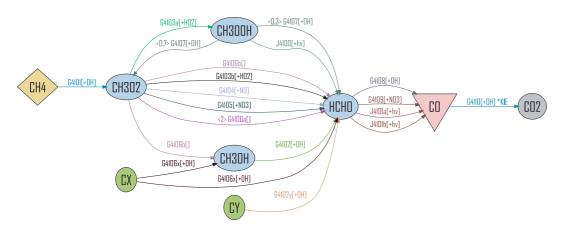


Fig. 2. Schematic representation of carbon interchanges in the prototype mechanism. Intermediates are shown in blue; methane, carbon dioxide and two artificial species (C_x , C_y) are non-transient in-situ C source species. Pathway captions refer to the internal MECCA reaction number and second reactant.

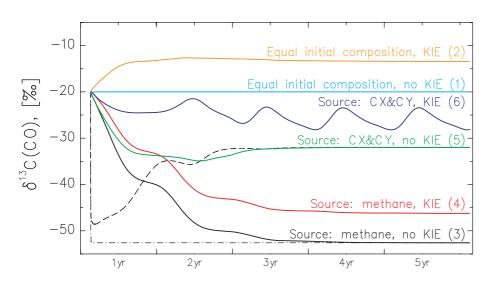
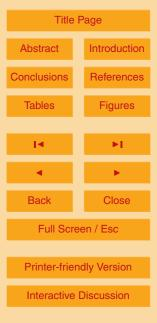


Fig. 3. Carbon monoxide isotopic composition evolution (solid lines) for different simulation setups (1–6) with the prototype mechanism (Fig. 2). Dashed and dash-dotted lines denote the formaldehyde composition for setups 5, 6 and 3, 4, respectively.

GMDD

3, 201–272, 2010

A tagging technique and isotope chemistry modelling





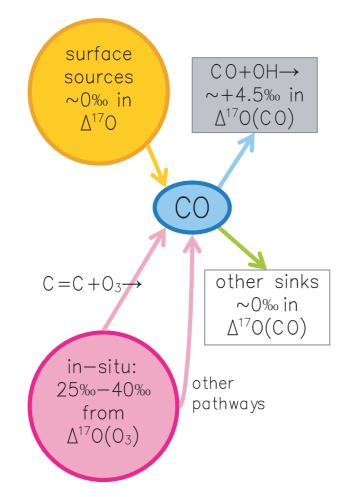


Fig. 4. Main sources and sinks determining the $\Delta^{17}O$ signal in carbon monoxide.

3, 201–272, 2010

A tagging technique and isotope chemistry modelling

Title Page		
Abstract	Introduction	
Conclusions	References	
Tables	Figures	
	►I	
•	•	
Back	Close	
Back Full Scre		
	een / Esc	
Full Scre	een / Esc	



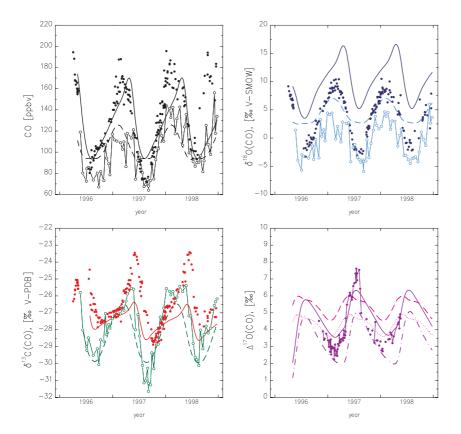
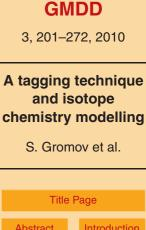


Fig. 5. Simulated CO mixing ratio and isotopic composition in the box. Solid and dashed lines refer to the HL and LL box setups, respectively (see text). Symbols denote the observations (Gros et al., 2001; Röckmann et al., 2002) for CO for high (80° N, filled symbols) and low latitudes (30° N, open symbols). The lower right panel presents the mass-independent fractionation signal (Δ^{17} O) in CO and additional results of the mass-dependently fractionated O₃ setup for HL (dash-dotted line) and LL (dotted line) simulations.







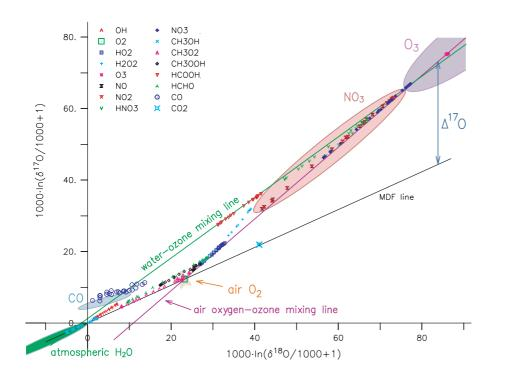


Fig. 6. Triple-isotope plot of the main oxygen-bearing gas-phase species composition simulated in the reference setup. The shaded areas indicate typical compositions observed for certain species reported by Brenninkmeijer et al. (2003) and Thiemens (2006).

GMDD

3, 201-272, 2010

A tagging technique and isotope chemistry modelling





GMDD

3, 201–272, 2010

A tagging technique and isotope chemistry modelling

S. Gromov et al.





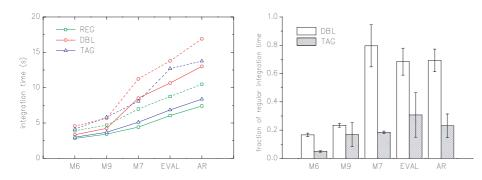


Fig. 7. Left: total time spent to integrate the regular, doubled and tagged systems. Solid and dashed lines denote "free" and "forced" regimes, respectively (see text for details). Right: the average additional time required for the doubled and tagged systems as a fraction of the regular mechanism integration time. The vertical lines on the top of the bars represent the variability due to the different regimes.

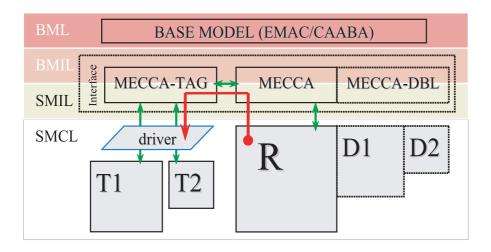


Fig. 8. Schematic of the MECCA-TAG and MECCA-DBL principal structure (SMCL level is detailed). The regular simulated mechanism (R) provides one-way information on the tagged reaction rates and species budgets to the MECCA-TAG driver. Further each configuration (T1, T2) uses approximated rates to advance the tagged species. Additional species and reactions of the doubling configurations (D1, D2) are added to the regular mechanism, thus MECCA-DBL is just an extension of MECCA.

GMDD

3, 201–272, 2010

A tagging technique and isotope chemistry modelling





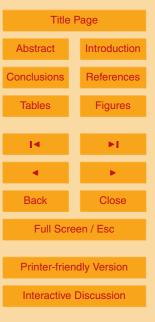
```
; tagging/doubling configuration file
; #N# STABLE ISOTOPIC OXYGEN 16/17/18
; #K# o
:
; semicolon denotes the start of a commentary
;
[TAG]
 classes=I16 I17 I18
                               ; tagging classes (for isotopologues: masses)
 iatom=0
                               ; atom name: optional
 imasses=15.994915 16.999133 17.999160 ; isotope masses
; units in delta-permil, RKA integrator (INT LINMAX is for (Bloch 1991))
 parameters=ISO INIUNIT DELTAPM INT RKA xINT CG1 xINT LINMAX
[SPC]
; syntax: SPEC [atoms] = set of \delta-values for minor isotopologues
               or = set fractions for tagging classes
:
; - optional [atoms] value overrides those picked from MECCA SPC file
; - for molecular/fractional tagging all atomic guantities
  should be set to 1 (suppresses specific isotopic transfer)
.
; species initial composition
; species O-atoms
                 d170
                       d180 (permil)
 02
        2 =
                 12.41 23.50
 03
       3 =
                 50.52 95.50
     1 =
 H2O
                 0.00 0.00
      2 =
 H2O2
                 21.16 40.00
      1 =
                 12.41 23.50
 N20
 NO
       1 =
                 12.41 23.50
      2 =
                 12.41 23.50
 NO2
 NO3
      .3 =
                 12.41 23.50
      5 =
                 12.41 23.50
 N205
      .3 =
                 12.41 23.50
 HNO 3
 СНЗОН
      1 =
                 7.92 15.00
 СНЗООН 2 =
                 7.92 15.00
                 7.92 15.00
 HCHO
        1 =
 CO
        1 =
                0.00 0.00
                               ; zeroed intentionally
[SRC]
; syntax: REAC source species = list of destination species
;
```

Fig. C1. Example of the tagging/doubling configuration file for stable oxygen isotopes; it includes 3 isotopes, 14 species, 2 isotope exchange reactions, 2 KIEs and 4 composition transfer records. Note that this is only an illustrative example but not the setup used for the simulations presented.

GMDD

3, 201-272, 2010

A tagging technique and isotope chemistry modelling





```
; <G2104> OH + O3 = HO2 + O2
 G2104 OH = HO2
 G2104 O3 = HO2 O2
; <G3106> NO2 + O3 = NO3 + O2
; NO2 accounts for 2/3 of NO3
             1/3 of NO3
; 03
 G3106 NO2 = 2 NO3
 G3106 O3 = 1 NO3 O2
------
; <G4101> CH4 + OH = CH302 + H20
; [Weston, 2001]: CH4 + OH -> CH3 + H2O
              CH3 + O2 + M -> CH3O2 + M
 G4101 02 = CH302
 G4101 OH = H2O
; -----
; isoprene ozonolysis in lumped r-n G4500
; <G4500> ISOP + 03 = .28 HCOOH + .65 MVK + .1 MVKO2 + .1 PA +
                  .14 CO + .58 HCHO + .09 H2O2 + .08 CH3O2 +
:
                  .25 OH + .25 HO2 : {%TrGC} 7.86E-15*EXP(-1913./temp); {&1614}
 G4500 03 = 1 HCOOH MVK 1 MVK02 1 PA CO 0.081 HCHO 1 H202
                                                   OH
 G4500 02 =
                   2 MVKO2 2 PA 0.919 HCHO
                                           CH302
                                                     HO2
 G4500 H20 = 1 HCOOH
                                         1 H2O2
[KIE]
; syntax: REAC isotopologue = expression (*-like)
       G1000 I1802
                    = *1.001
; --- 03 -----
; Johnston et al. (2000)
; <G1001> 02 + 03P = 03 : {%StTrG} 6.E-34*((temp/300.)**(-2.4))*cair; {&1555}
 G1001 I1802 = *1.1775
 G1001 I1702 = *1.1575
; isotope exchange
 IOE07 I1702 = *0.9611
 IOE07 I1802 = *0.9235
[IEX]
; syntax: REAC = exchanging species : {%Spec} rate ; (syntax after ":" follows MECCA)
:
; --- Lyons (2001) and references therein
; OH + H2O <-> OH + H2O () -> Greenblatt and Howard (1989)
 IOE01 = OH H2O : {%StTrG} 1.6E-13*EXP(-2100./temp);
; --- Johnston et al. (2000)
; 0 + 00 --> 0 + 00
                    (R10a-d)
 IOE07 = O3P O2 : {%StTrG} 2.9E-12;
:
```

Fig. C1. Continued.

GMDD

3, 201-272, 2010

A tagging technique and isotope chemistry modelling

