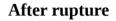
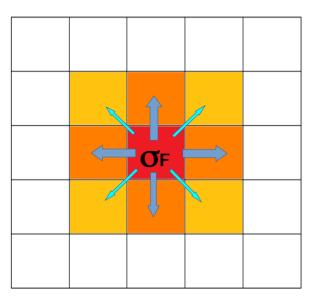
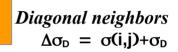
During rupture





$\Delta \sigma_{D}$	Δσ _o	Δσ _D	
Δσο	σ=0	Δσο	
Δσ _D	Δσο	$\Delta \sigma_{D}$	

Failed or broken cell



Orthogonal neighbors $\Delta \sigma_0 = \sigma(i,j) + \sigma_0$